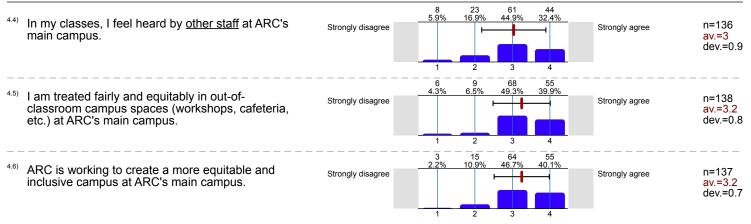
Gone without food in last 6 months No. of responses = 141 Survey Results Legend Absolute Frequencies of answers Std. Dev. Mean Relative Frequencies of answers 0 50 0% 50% Question text n=No. of responses Left pole Right pole av.=Mean dev.=Std. Dev. ab.=Abstention 2 3 5 Scale Histogram 3. Considering your experiences at ARC main campus over the past 12 months, please indicate your level of agreement with the following statements: 16 12.9% 22 10.5% 17.7% 3.5) I have considered leaving ARC because I felt n=124 Strongly disagree Strongly agree isolated or unwelcomed. av.=1.8 dev = 1.1ab.=11 2 3 4 29 3 22 20.8% 34.9 27.4% ^{3.16)} I have to work harder than others to be valued n=106 Strongly disagree Strongly agree equally at ARC's main campus. av.=2.2 dev.=1.1 ab.=23 2 3 4 58 45.3% 46.1% 3.17) My experiences at ARC's main campus have had n=128 Strongly disagree Strongly agree a positive influence on my academic growth. av.=3.4 dev.=0.7 ab.=11 2 3 37 7 81 5 4 % 62.8% 28.7% ^{3.18)} At ARC's main campus, my instructors treat n=129 Strongly disagree Strongly agree people of all genders/gender identities in class av.=3.5 with equal respect. dev.=0.7 ab.=8 2 3 Δ 35 82 8 6 3% 27.3% 64.1% ^{3.19)} At ARC's main campus, my instructors treat n=128 Strongly disagree Strongly agree students of all racial, ethnic, and cultural av.=3.5 backgrounds with equal respect. dev.=0.7 ab.=8 2 3 4 4. How much do you agree or disagree with the following statements: 10 4.1) 7 4% 47 1% 45 6% I am treated fairly and equitably in classrooms and n=136 Strongly disagree Strongly agree classroom settings at ARC's main campus. av.=3.4 dev.=0.6 2 3 4 5 13 9.5% 62 57 3.6% 41.6% 4.2) 45.3% In my classes, I feel heard by my instructors at n=137 Strongly disagree Strongly agree ARC's main campus. av.=3.2 dev.=0.8 2 3 20 73 41 14.69 53.3% 29.9% 4.3) In my classes, I feel heard by other students at n=137 Strongly disagree Strongly agree ARC's main campus. av.=3.1 dev.=0.7

2

3

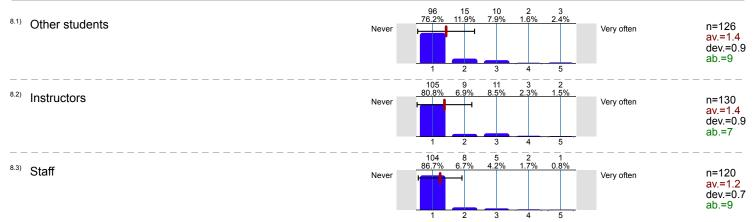
4



6. During the past 12 months at ARC's main campus, do you feel your personal *physical* safety has been **threatened** by:



8. During the last 12 months at ARC's main campus, do you feel your *emotional* safety has been threatened by:



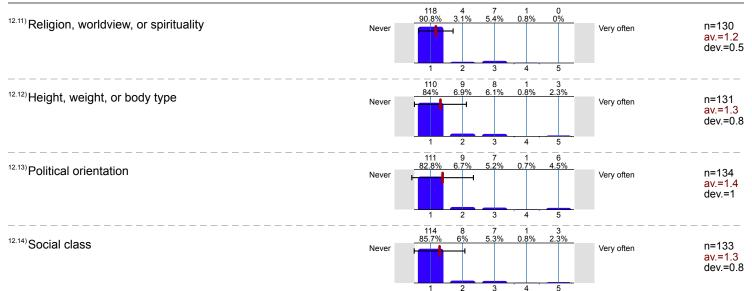
9. During the past 12 months, do you feel you have personally experienced any of the following on ARC's main campus:

| | Yes | 22.1% | n=131 |
|--|-----|-------|-------|
| | No | 77.9% | |
| | | | |
| ^{9.2)} Threats of physical violence | | | |
| | Yes | 6.8% | n=133 |
| | No | 93.2% | |

| 9.3) | Physical violence | | | | | |
|------|--|---------------|----------------------------------|-----|-----------------|-------|
| | | Yes |) | | 4.5% | n=134 |
| | | No (| |) | 95.5% | |
| | | | | | | |
| 9.4) | Threats of emotional violence | | | | | |
| | | Yes (| | | 8.3% | n=133 |
| | | No 🗌 | | | 91.7% | |
| | | | | | | |
| 9.5) | Emotional violence | | | | | |
| | | Yes (| | | 10.4% | n=134 |
| | | No | | | 89.6% | |
| | | | | | | |
| 9.6) | Sexual harassment | | | | | |
| | | Yes | | | 10.9% | n=137 |
| | | No 🗌 | | | 89.1% | |
| | | | | | | |
| 9.7) | Other harassment | | | | | |
| | | Yes [| | | 14% | n=136 |
| | | No 🗌 | | | 86% | |
| | | | | | | |
| 9.8) | Sexual assault | | | | | |
| | | Yes () | | | 2.2% | n=137 |
| | | No 🗌 | | | 97.8% | |
| | | | | | | |
| 9.9) | Unwanted sexual advances | | | | | |
| | | Yes | | | 10.3% | n=136 |
| | | No 🗌 | | | 89.7% | |
| | | | | | | |
| 9.10 | Verbal threats | | | | | |
| | | Yes [| | | 6.6% | n=136 |
| | | No | | | 93.4% | |
| | | | | | | |
| 1 | 0. During the past 12 months, do you feel you have person | <u>ally w</u> | vitnessed any of the following o | n / | ARC's main camp | us: |
| 10.1 | Discrimination | | | | | |
| | | Yes | | | 22.2% | n=135 |
| | | No (| | _ | 77.8% | |
| _ | | | , | | | |
| | | | | | | |

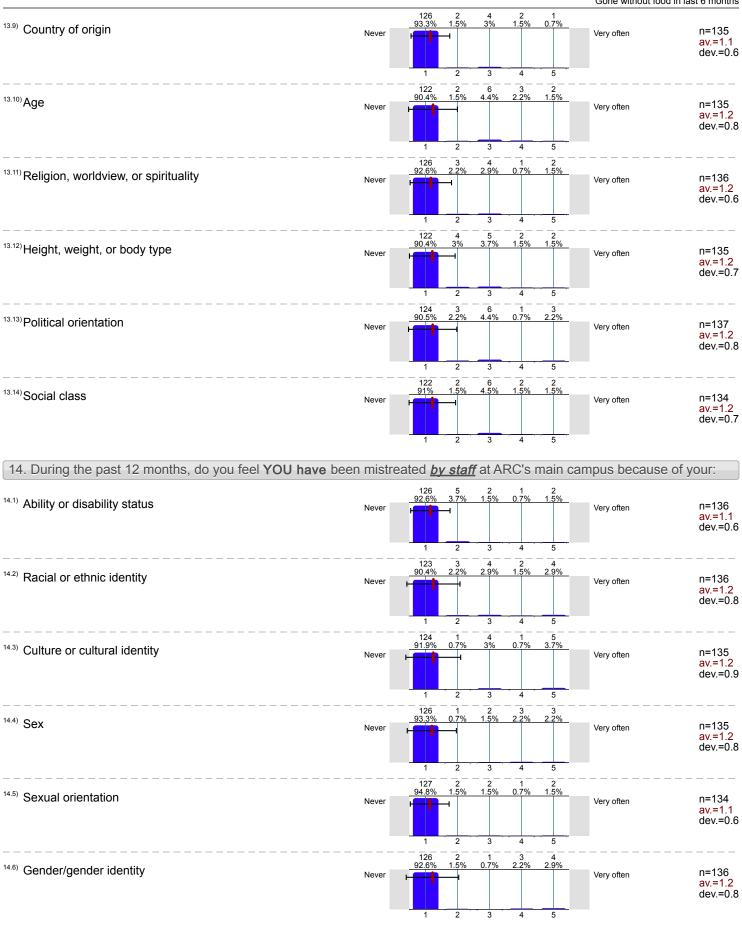
| ^{10.2)} Threats of physical violence | | | |
|---|-------------------------|------------------------------|---------------------|
| | Yes | 11% | n=136 |
| | No | 89% | |
| | | | |
| ^{10.3)} Physical violence | | | 100 |
| | Yes | 2.9% | n=136 |
| | No | 97.1% | |
| ^{10.4)} Threats of emotional violence | | | |
| | Yes | 9.5% | n=137 |
| | No | 90.5% | |
| | | | |
| ^{10.5)} Emotional violence | | | |
| | Yes | 10.9% | n=137 |
| | No | 89.1% | |
| | | | |
| ^{10.6)} Sexual harassment | | | |
| | Yes | 12.5% | n=136 |
| | No | 87.5% | |
| 107) Other barrowst | | | |
| ^{10.7)} Other harassment | х. — | 10.10 | n=135 |
| | Yes | 10.4% | 11-100 |
| | No | 89.6% | |
| ^{10.8)} Sexual assault | | | |
| | Yes () | 1.5% | n=137 |
| | No | 98.5% | |
| | | | |
| ^{10.9)} Unwanted sexual advances | | | |
| | Yes | 13.1% | n=137 |
| | No | 86.9% | |
| 10.10.1 | | | |
| ^{10.10)} Verbal threats | | | n=137 |
| | Yes | 13.1% | 11-107 |
| | No (| 80.9% | |
| 11. During the past 12 months, have you experienced min | croaggressions at ARC's | main campus with regard to | vour |
| | | 3 4 2 5% <u>2.9% 1.5%</u> | <u> </u> |
| ^{11.1)} gender/gender identity | 75.9% 10.2% 9.5 | 5% 2.9% 1.5% Very often | n=137 av =1 4 |
| | | | av.=1.4 dev.=0.9 |
| | 1 2 3 | 3 4 5 | |
| | | | |


| | | | | | | | Gone without for | od in last 6 month |
|--|---------------|-------------------|---------------------|-------------------------|-------------------------|--|------------------|-----------------------------|
| ^{11.2)} sexual orientation | Never | 104 77.6% | 14 10.4% | 14 10.4% | 1 0.7% | 0.7% 5 | Very often | n=134 av.=1.4 dev.=0. |
| ^{1.3)} racial, ethnic, or cultural identity | Never | 98 72.1% | 2 | 21 15.4% | <u>3</u> 2.2% | <u>3</u> <u>2.2%</u> 5 | Very often | n=136 av.=1.5 dev.=1 |
| 12. During the past 12 months, do you feel YOU have of your: | e been mistre | • | | | | - | 's main campu | is because |
| ^{2.1)} Ability or disability status | Never | 113 83.1% | 10 7.4% | 10 7.4% | 1 0.7% | 2 1.5% | Very often | n=136 av.=1.3 dev.=0 |
| ^{2.2)} Racial or ethnic identity | Never | 112 81.8% | 8 5.8% | 11 8% | 2 1.5% | 4 2.9% | Very often | n=137 av.=1.4 dev.=0 |
| ^{2.3)} Culture or cultural identity | Never | 1 113 82.5% | 2 7 5.1% 2 | 3 | 4 | 5 | Very often | n=137 av.=1.4 dev.=0. |
| ^{2.4)} Sex | Never | 113 83.1% | 10 7.4% | | 1.5% | 3 2.2% 5 | Very often | n=136 av.=1.3 dev.=0 |
| ^{2.5)} Sexual orientation | Never | 114 83.2% | 11 8% | 9 6.6% | 1 0.7% | 2 1.5% 5 | Very often | n=137 av.=1.3 dev.=0 |
| ^{2.6)} Gender/gender identity | Never | 115 83.9% | 8 5.8% | 6 4.4% 3 | 4 2.9% | 4 2.9% 5 | Very often | n=137 av.=1.4 dev.=0 |
| ^{2.7)} Veteran status | Never | 126 95.5% | 2 1.5% | 4 3% 3 | | 0 0% 5 | Very often | n=132 av.=1.1 dev.=0 |
| ^{2.8)} Marital status | Never | 127 96.2% | 1 0.8% | 3 2.3% | 0.8% | 0 | Very often | n=132 av.=1.1 dev.=0 |
| ^{2.9)} Country of origin | Never | 1 123 94.6% | 2 2 1.5% | 3 - 2 1.5% - 3 | 4 - 2 1.5% - 4 | 5 <u>1</u> <u>0.8%</u> <u>5</u> | Very often | n=130 av.=1.1 dev.=0 |
| ^{2.10)} Age | Never | 114 87% | | - <u>6</u> 4.6% | 4 3.1% | 0 | Very often | n=131 av.=1.2 dev.=0 |

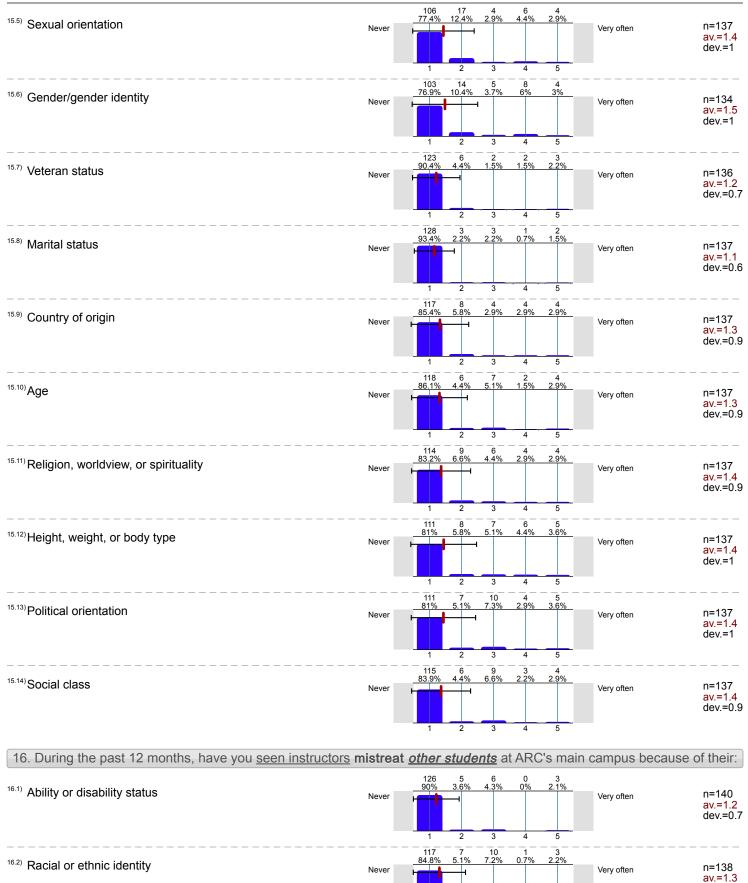


13. During the past 12 months, do you feel **YOU have** been mistreated *by your instructors* at ARC's main campus because of your:

| Never | 116 85.9% | 5 3.7% | | | | Very often | n=135 av.=1.3 dev.=0.8 |
|-------|---|--|--|--|--|--|--|
| Never | 115 85.8% | 4 3% | 12 9% | 0.7% | 2 1.5% | Very often | n=134 av.=1.3 dev.=0.8 |
| Never | 120 90.2% | 2 1.5% | 9 6.8% | 1 0.8% | 1 0.8% | Very often | n=133 av.=1.2 dev.=0.7 |
| Never | 121 92.4% | 3 2.3% | 2.3% | 2 1.5% | 2 1.5% | Very often | n=131 av.=1.2 dev.=0.7 |
| Never | 125 92.6% | 5 3.7% | 2 1.5% | 0.7% | 2 1.5% | Very often | n=135 av.=1.1 dev.=0.6 |
| Never | 124 91.2% | 3 2.2% | 5 3.7% | 2 1.5% | 2 1.5% | Very often | n=136 av.=1.2 dev.=0.7 |
| Never | 128 95.5% | 1.5% ⊣ | 2 1.5% | 0.7% | 1 0.7% | Very often | n=134 av.=1.1 dev.=0.5 |
| | 1 127 94.1% | | 3 | 4 1.5% | 5 | | |
| | Never Never Never Never Never | Never 1 1 1 1 1 1 1 1 1 1 1 1 1 | Never 1 2 1 21 21 21 21 21 21 21 21 21 21 21 21 $2290.2%$ $1.5%Never 1 1 21$ 21 2 | Never $1 2 3$ 1 2 3 1 2 3 1 2 3 Never $1 2 3$ 1 2 3 1 3 3 | Never Never 1 2 3 4 1 | Never $1 2 3 4 5$ 1 2 3 4 5 1 2 3 4 5 Never $1 2 3 4 5$ 1 2 3 4 5 1 2 3 4 5 Never $1 2 3 4 5$ 1 2 3 4 5 1 2 3 4 5 Never $1 2 3 4 5$ 1 2 3 4 5 1 2 3 4 5 1 2 3 4 5 Never $1 2 3 4 5$ 1 2 3 4 5 1 2 3 4 5 | Never Never $1 2 3 4 5$ 1 2 3 4 5 15 4 12 1 2 3 4 5 Never $1 2 3 4 5$ 120 2 9 15% 6.8% 0.8% 0.8% Never $1 2 3 4 5$ 120 2 9 15% 6.8% 0.8% 0.8% Never $1 2 3 4 5$ 120 2 3 4 5 Never $121 3 3 2 2 3\% 1.5\% 1.5\%$ Never $121 3 3 4 5$ 123 4 5 Never $121 3 3 4 5$ Never $121 3 3 4 5$ 123 4 5 Never $121 3 3 4 5$ Never $122 3 4 5$ |



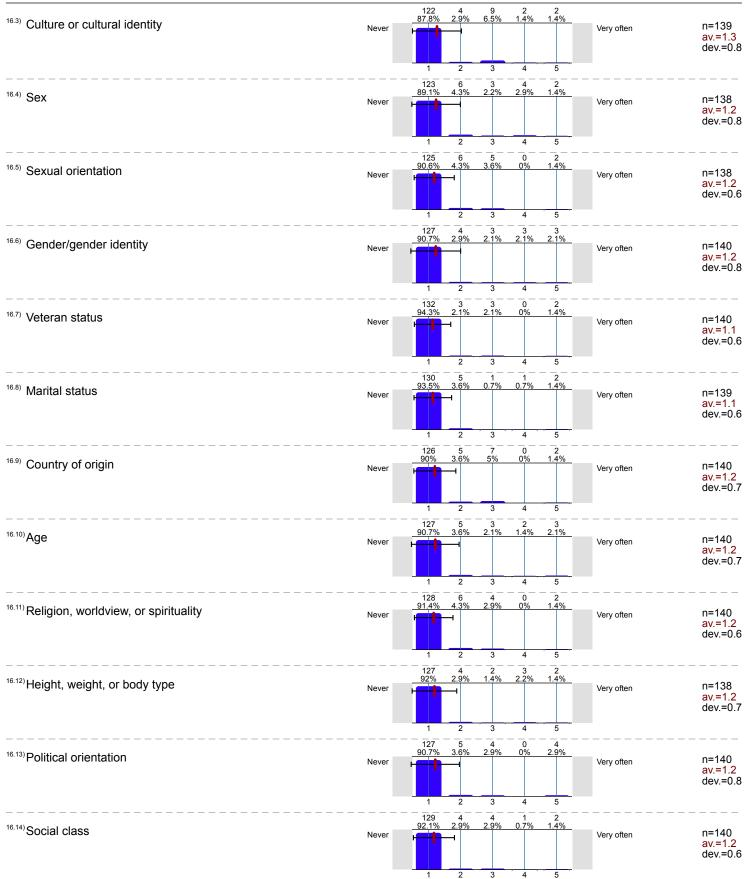


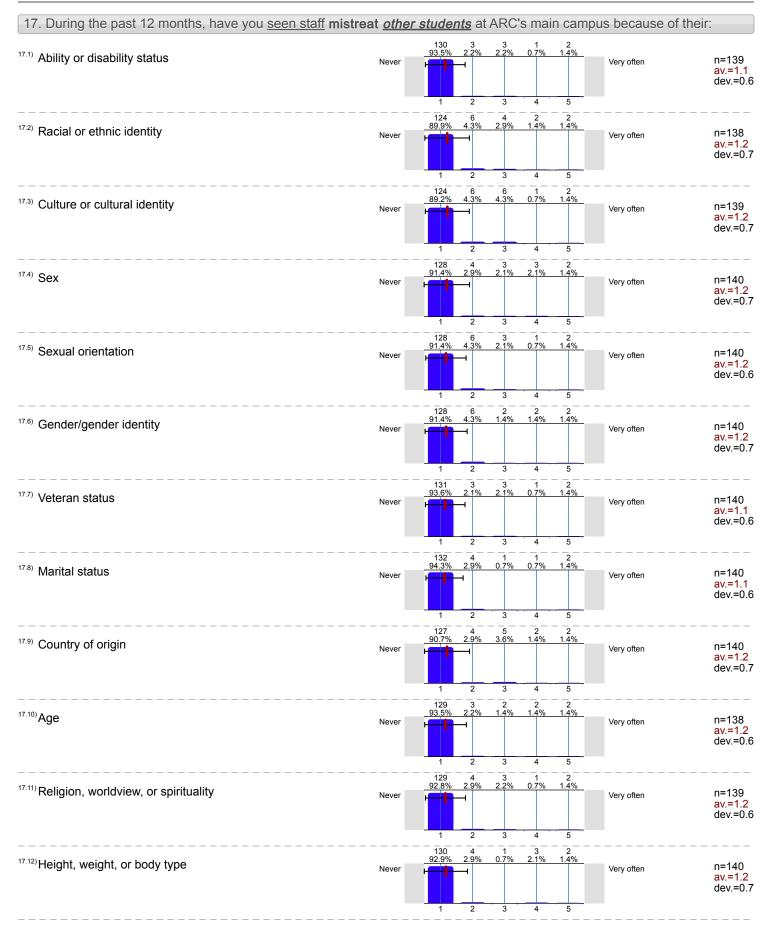


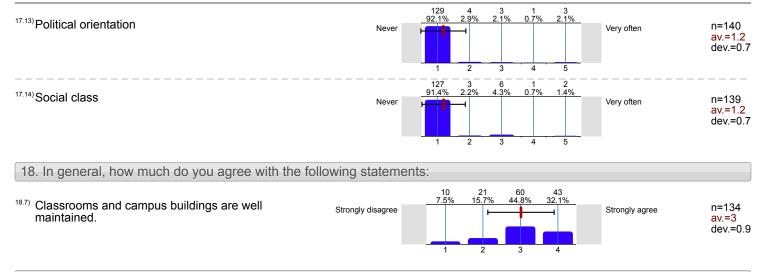
3

5

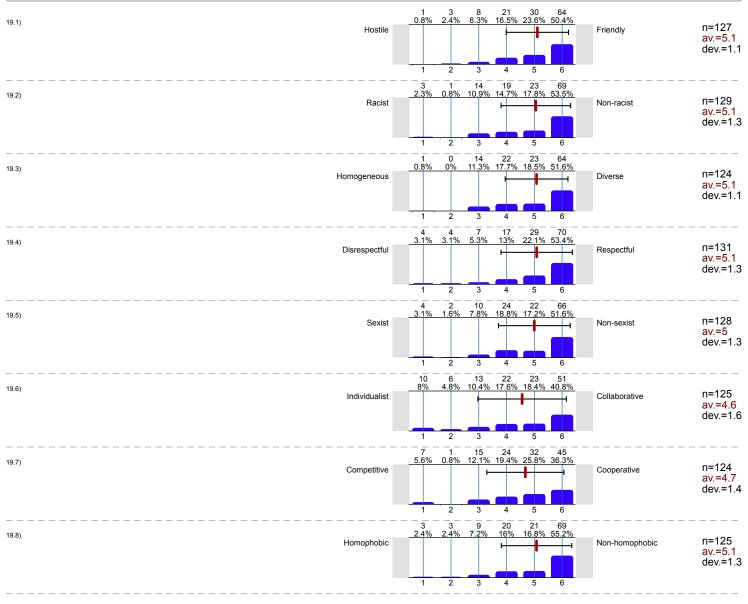
dev.=0.8

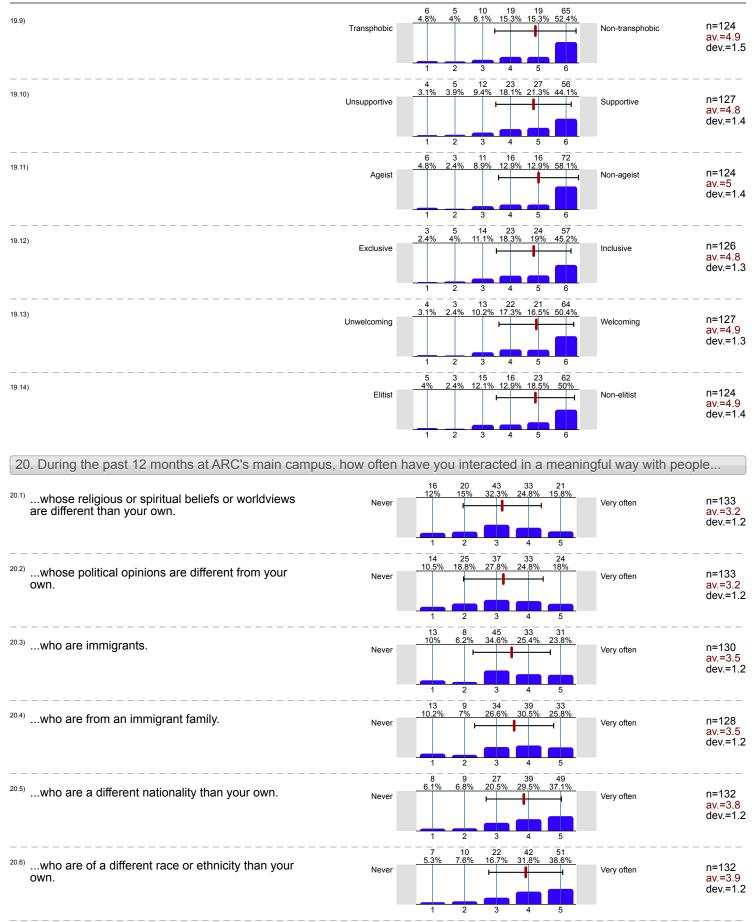






19. Each of the following questions shows a pair of adjectives that are opposite to one another. The six boxes between each pair reflect a range of responses (for example, from a 'Hostile' environment at one end of the range, to a 'Friendly' environment at the other). For each question, mark the one box between each pair of adjectives that best expresses how you feel about ARC's main campus based on your personal experiences:

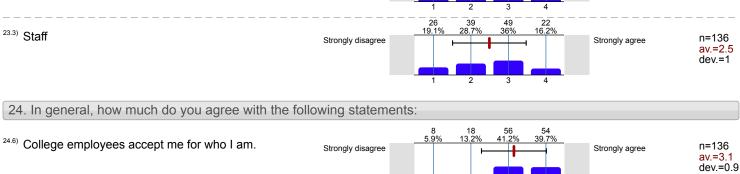




| ^{20.7)} whose gender identity is different than your own. | Never | 9 6.8% | 14 10.5% ⊢ | 29 21.8% | 46 34.6% | 35 26.3% | Very often | n=133 av.=3.6 dev.=1.2 |
|--|------------------------|--------------------|------------------|-------------|-------------|------------------------------|---------------------|------------------------------|
| ^{20.8)} whose sexual orientation is different than your own. | Never | 96.9% | 14 10.7% | 32 24.4% | 38 29% | 38 29% | Very often | n=131 av.=3.6 dev.=1.2 |
| ^{20.9)} who are from a different social class. | Never | 11 8.3% | 10 7.5% | 36 27.1% | 45 33.8% | 31 23.3% H 5 | Very often | n=133 av.=3.6 dev.=1.2 |
| ^{20.10)} who have physical or other observable disabilities. | Never | 12 9.1% | 23 17.4% | 40 30.3% | 32 24.2% | 25 18.9% | Very often | n=132 av.=3.3 dev.=1.2 |
| ^{20.11)} who have learning, psychological, or other disabilities that are not readily apparent. | Never | 15 <u>11.3%</u> | 26 19.5% | 40 30.1% | 28 21.1% | 24 18% 5 | Very often | n=133 av.=3.2 dev.=1.3 |
| 21. During the past 12 months at ARC's main camp | ous, have you he | eard an | yone. | . (ma | ırk all | that ap | oply) | |
| ^{21.1)} call someone homophobic names. | | | <u> </u> | , | | | |) |
| · | s, in a class setting | | | | | | 5% | n=140 |
| | es, outside of class | | | | | | 11.4% | |
| | lo, not at ARC main | | | | | | 82.1% | |
| ^{21.2)} say sexual things to you or try to talk about sexual n | natters when you (| didn't wa | ant to. | | | | | |
| Ye | s, in a class setting | | | | | | 4.3% | n=140 |
| Y | es, outside of class | | | | | | 16.4% | |
| Ν | lo, not at ARC main | | | | | | 79.3% | |
| ^{21.3)} make crude or offensive remarks or jokes about peo | ople who identify a | s LGBT | Q+ (le: | sbian, | gay, | bisexual | , trans, queer, +). | |
| Ye | es, in a class setting | | | | | | 12.9% | n=140 |
| Y | es, outside of class | | | | | | 22.9% | |
| Ν | lo, not at ARC main | | | | | | 67.9% | |
| ^{21.4)} suggest or imply in your presence that women don't | have the same in | tellectua | al abilit | ies th | at me | n do. | | |
| Ye | es, in a class setting | | | | | | 15% | n=140 |
| Y | es, outside of class | | | | | | 14.3% | |
| Ν | lo, not at ARC main | | | | | | 72.1% | |

| ^{21.5)} make inappropriate comments about your or s | omeone else's body, appe | earance, or looks. | | |
|--|--|-----------------------------|-----------------------|----------------|
| | Yes, in a class setting |) | 12.1% | n=140 |
| | Yes, outside of class | | 25% | |
| | No, not at ARC main | | 65.7% | |
| ^{21.6)} make sexist remarks or jokes about women. | | | | |
| | Yes, in a class setting |) | 12.9% | n=140 |
| | Yes, outside of class | | 20.7% | |
| | No, not at ARC main | | 69.3% | |
| ^{21.7)} make sexist remarks or jokes about men. | | | | |
| | Yes, in a class setting | | 10% | n=140 |
| | Yes, outside of class | ٦ | 15% | |
| | No, not at ARC main | |) 78.6% | |
| ^{21.8)} make negative remarks or jokes about trans w | /omen. | | | |
| | Yes, in a class setting | | 7.1% | n=140 |
| | Yes, outside of class | 7 | 15% | |
| | No, not at ARC main |) | 77.9% | |
| ^{21.9)} make negative remarks or jokes about trans n | nen. | | | |
| | Yes, in a class setting | | 7.1% | n=140 |
| | Yes, outside of class | | 14.3% | |
| | No, not at ARC main | |) 78.6% | |
| ^{21.10} tell you about their sexual experiences when y | /ou did not want to hear th | | | |
| | Yes, in a class setting | | 7.1% | n=140 |
| | Yes, outside of class | | 11.4% | |
| | No, not at ARC main | | 82.1% | |
| ^{21.11} repeatedly ask you on dates, to go out, or to h | ook up, even after you've | said no. | | |
| | Yes, in a class setting | | 6.4% | n=140 |
| | Yes, outside of class | | 10% | |
| | No, not at ARC main | | 84.3% | |
| ^{21.12)} Have you had any ARC student(s) repeatedly a text message, social media, or some other onlin | sk you on a date, to go ou e communication? | t, or to hook up, even afte | r you said no, either | through email, |
| | Yes, in a class setting | | 5.7% | n=140 |
| | Yes, outside of class |) | 12.9% | |
| | No, not at ARC main | | 85% | |
| | | | | |





2

3

4

26. What is your sexual orientation? (mark all that apply)

26.1)

| Asexual (a person with no sexual feelings or desires) | 0 | 4.3% | n=139 |
|--|---|-------|-------|
| Bisexual (a person sexually attracted to two genders) | | 14.4% | |
| Gay or lesbian (a man who is attracted to other men, or a woman who is attracted to other women) | 0 | 1.4% | |
| Heterosexual or straight (a man who is sexually attracted to women, or a woman who is sexually attracted to men) | | 66.9% | |
| Pansexual or fluid (a person who is attracted to multiple gender identities) | | 12.2% | |
| | | | |

27. What is your gender identity (mark all that apply)

| Woman (cisgender womana person whose gender identity matches their sex assigned at birth) | | 50.4% n=139 |
|---|---|-------------|
| Man (cisgender mana person whose gender identity matches their sex assigned at birth) | | 38.8% |
| Trans woman (a person whose gender identity is female but whose sex assigned at birth is male) | I | 0.7% |
| Trans man (a person whose gender identity is male but whose sex assigned at birth is | 0 | 2.2% |
| Gender queer/non-binary (someone whose gender identity isn't exclusively female or male) | 0 | 4.3% |
| Gender non-conforming (a person whose behavior or appearance do not conform to gender expectations) | 0 | 3.6% |

28.

27.1)

^{28.1)} What is your race/ethnicity? (mark all that apply)

| African American | 17% n=141 |
|------------------|-----------|
| Asian | 16.3% |
| Filipino | 5.7% |
| Hispanic/Latino | 25.5% |
| Native American | 6.4% |
| Other Non-White | 7.1% |
| Pacific Islander | 6.4% |
| White | 47.5% |

29. With which religions, worldviews or spiritual backgrounds do you identify? (MARK ALL THAT APPLY)

29.1)

| Agnostic | 14.9% | n=141 |
|------------------------------|-------|-------|
| Anglican 🛛 | 0.7% | |
| Assemblies of God 🛛 | 0.7% | |
| Atheist | 9.2% | |
| Baha'i | 0% | |
| Baptist () | 2.8% | |
| Buddhist | 8.5% | |
| Catholic | 9.9% | |
| Christian Non-denominational | 9.9% | |
| Christian Orthodox | 8.5% | |
| Christian Science 🛽 | 0.7% | |
| Church of Christ () | 1.4% | |
| Confucian () | 1.4% | |
| - Episcopalian | 0% | |
| Evangelical 🛛 | 0.7% | |
| - Hindu 🛛 | 0.7% | |
| - Jain [| 0.7% | |
| Jehovah's Witness | 0% | |
| Jewish | 3.5% | |
| Latter-day Saints [| 0.7% | |

| Lutheran () | 1.4% |
|-----------------------------|-------|
| Methodist | 0% |
| Muslim | 5.7% |
| Native/Tribal () | 2.8% |
| Pentecostal 📗 | 0.7% |
| Presbyterian [] | 1.4% |
| Quaker | 0% |
| Seventh Day Adventist | 0% |
| Shamanism [] | 1.4% |
| Shinto I | 0.7% |
| Sikh () | 2.1% |
| Spiritual but not religious | 9.2% |
| Taoist () | 2.1% |
| UCC/Congregational | 0% |
| Unitarian Universalist [] | 1.4% |
| Wicca/Pagan 🗍 | 3.5% |
| None | 25.5% |

30. With which one religion, worldview or spiritual background do you most strongly identify? (MARK ONLY ONE)

30.1)

| Agnostic | 11.4% |
|------------------------------|-------|
| Assemblies of God I | 0.8% |
| Atheist | 4.9% |
| Baptist () | 1.6% |
| Buddhist () | 3.3% |
| Catholic | 10.6% |
| Christian Non-denominational | 8.1% |
| Christian Orthodox | 6.5% |
| Christian Science () | 1.6% |
| Church of Christ () | 1.6% |
| Hindu 🛽 | 0.8% |
| Jewish 🛽 | 0.8% |
| Muslim | 4.9% |
| Pentecostal 🛽 | 0.8% |
| Presbyterian 🛽 | 0.8% |
| Sikh () | 1.6% |
| Spiritual but not religious | 7.3% |
| Wicca/Pagan () | 1.6% |
| None | 30.9% |

n=123

| ^{31.1)} Were you born in a country other than the United States? | | | |
|---|---------------------------------------|----------|------|
| Yes | | 25.7% n= | =136 |
| No | | 74.3% | |
| | | | |
| 32. | | | |
| ^{32.1)} What is your mother's highest level of education? | | | |
| Less than high school | | 21% n= | =138 |
| Graduated high school | | 24.6% | |
| Some college | | 23.9% | |
| Earned a degree (Associate's, Bachelor's, or Graduate degree) | | 23.2% | |
| Not sure | | 7.2% | |
| ^{32.2)} What is your father's highest level of education? | | | |
| Less than high school | | 21.4% n= | =140 |
| Graduated high school | | 25.7% | |
| Some college | | 22.9% | |
| Earned a degree (Associate's, Bachelor's, or Graduate degree) | | 15.7% | |
| Not sure | | 14.3% | |
| ^{32.3)} Do you have any of the following types of disabilities? (mark all that a | apply) | | |
| Acquired/traumatic brain injury | Ī | 0.7% n= | =141 |
| Attention deficit/hyperactivity disorder | • | 5% | |
| Autism spectrum disorder | 6 | 0% | |
| Blind/low vision | | 2.1% | |
| Deaf/hard of hearing | • | 2.8% | |
| Cognitive or learning disability | - | 4.3% | |
| Chronic illness | | 5.7% | |
| Intellectual disability | | 0.7% | |
| Mental health disability | | 14.9% | |
| Physical disability that affects walking | _ | 4.3% | |
| Physical disability that does not affect walking | Û. | 2.1% | |
| Speech/communication condition | • | 1.4% | |
| None | · | 58.9% | |
| ^{32.5)} Are you DACA? | | | |
| Yes | Û | 2.1% n= | =140 |
| No | | 97.9% | |
| | · · · · · · · · · · · · · · · · · · · | ~ | |

31.

Gone without food in last 6 months

| ^{32.6)} Are you current or former foster youth? | | | |
|---|---|-----------------------|------------------------------|
| Yes | \square | 7.2% | n=138 |
| Νο | | 92.8% | |
| ^{32.7)} Is English your primary language? | | | |
| Yes | | 78.4% | n=134 |
| Νο | | 21.6% | |
| ^{32.8)} In the last six months have you been homeless or houseless? | | | |
| Yes, I currently am. | Ω | 3.6% | n=140 |
| Yes, I was but no longer am. | 0 | 12.9% | |
| No, I have not been. | | 83.6% | |
| ^{32.9)} In the last six months were you ever hungry but didn't eat because th | ere wasn't enough money for food? | | |
| Yes | |] 100% | n=141 |
| Νο | | 0% | |
| ^{32.10)} Have you ever served in the U.S. Armed Forces, Military Reserves, o Yes, I am currently serving. Yes, but I am no longer serving. No, I have not served. | 0 | 3.6% 3.6% 92.9% | n=140 |
| ^{32.11)} Including this semester, how many semesters have you taken classe | s at ARC's main campus? | | |
| - One to two | | 33.8% | n=139 |
| Three to four | | 33.8% | |
| Five or more | | 32.4% | |
| ^{32.12)} What is your age (in years)? | | | |
| 19 or younger | | 27.3% | n=139 |
| 20 to 24 | | 38.1% | |
| 25 to 34 | | 25.9% | |
| 35 to 54 | | 6.5% | |
| 55 or older | 0 | 2.2% | |
| ^{32.13)} During the past 12 months, how satisfied or Very dissatisfied are you with the overall campus climate/environment that you have experienced at ARC's main campus? | $ \begin{array}{cccccccccccccccccccccccccccccccccccc$ | Very satisfied | n=139 av.=3.1 dev.=0.8 |

Comments Report

6. During the past 12 months at ARC's main campus, do you feel your personal physical safety has been threatened by: ^{6.4)} Other: NA PEOPLY in pandag-at naut Possible Stimmers n/a some one mingged me not sure is student or pretending to be transients N/A Strangers who don't as to school here. proble that aren't supposed to be on campus. Police Transients in ceek The Racial Climate has seen a concern as the African American. people that just randomly come on ramous no Drivers in the parking lot. None Never Random people - unsure if they are students 8. During the last 12 months at ARC's main campus, do you feel your emotional safety has been threatened by: ^{8.4)} Other: NA Sometimes finals and midters art really stressful I was almost scanned by someone,

12/18/2020

| | ······ | | |
|---------------|-------------------|---------------------------------------|---------|
| ۳A | | · · · · · · · · · · · · · · · · · · · | |
| | tary recruiters a | re triggering. | • •• |
| -hone None | | i i i i i i i i i i i i i i i i i i i | · · . |
| | Never | | |

17. During the past 12 months, have you seen staff mistreat other students at ARC's main campus because of their:

^{17.15)}Please describe any other ways you've <u>seen students, instructors, or staff mistreat other students (for example, because of an accent, hairstyle, clothing, income, etc.)</u>

N/A

top &

none "

.

N/A

Gone without food in last 6 months

NA

I dropped a class Because my english - Unstructor who forced in Clothing and Emborrasseel me In Front any of whole class

· Campus police called a student w/ inapropriate language due to personal relationship w/ other student.

NONE NEVER

nore

NA

in my class our teacher will call people out on what they are wearing.

nla

N/A

my match teacher kicked me in the foot when I broke they ankle at the beginning of the semister because I'm white d I'm a female

F seen a staff person mistreating a person who didn't Know mang Things.

N/A

N/A.

NA

power

none

22. In campus spaces outside the classroom on ARC's main campus, I feel valued by:

MA

^{22.4)} Other:

rone "

no entiendo

NIA

No comment, never on main campus.

IN/A

N/A

MA

KaASL interpretors

1040700504001010

nla

00407006040DI 01/0

Ø

44/00/0040 Daga 40/40

11/00/0010 Dama 10/10

447-010040 Data 40140

Page 26

۰.

10407-0604001-01/0



1040700504001.00/0

•

,

104070 .004001 000

٠ .

1040700ED40DI 01/0

.

3040700504001 00/0

10407 .0ED1 .DL01/0

41/00/0040 Dees 10/40

11/09/2010 04 - 12/10

11/00/2010 0000 12/10

11/09/0010 0000 10/19

44/00/0040 B--- 40/40

٠

11/09/2018 Pa in 12/19

.

11/09/0010 Dee . 10/19

-

11/00/0010 0000 10/10

.

٠

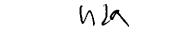
.

1010700ED11DI 0\/0

104070060400101/0

1040700504001 01/0

3040700E 40 4 0U0



30407005D49DL0U0

.

1 40700504001 000

•



447-00040 Dava 40/40

11/00/2010 Dags 12/10

٠

44100/004 - Dasa 40140

11/00/0010 Dooo 10/10

11/00/0010 Dage 10/10

11/00/0010 Dage 10/10

.

11/08/2018 Page 12/18

11/08/2010 Dage 12/18

14/00/0040 Daga 19/10

304070060400101/0

11/08/2010 Page 12/18

26. What is your sexual orientation? (mark all that apply)

^{26.2)} Other

tengo miedo

N/A

Why do you need to know? N/A

Omnisexual (everyone but cis men) WHY is this EVEN A Question [11] Ma Tyrannosavius rets

Iam also demisexual con the asexual spectrum).

27. What is your gender identity (mark all that apply)

^{27.2)} Other:

NO SE MOHE Gender half conforming AC-130 Reinhardt main N/A M/A I wasn't " assigned " a gender at birth. I was born with a panis; Ergo I'm a man. c female + male = 2 genders ???

28.

^{28.2)} Aside from how you responded above, please list in the text box below <u>all of the specific races, ethnicities, tribes and cultures with</u> <u>which you **strongly** identify</u> (for example, Jamaican, Columbian, Punjabi, Cherokee, Armenian).

Filipin

Mexican, Salvadoran, Honduran

Chilkan, white

Pun Jabi

Korean, Thai, Italian, Irish

Mexican, Mexica/Aztec

Russian

NATI VE Amred

Filipmo

Japanese and White T T 250° 750°

Plento Ricon, Taino

Portuguese, Polish

NIA

Petsiah

chunese

Mexican American

irish & German Italian

12/18/2020

Africa - America (Black) Cambodia - America (Kluer)

Merican American

NA

Ramanian; Deaf

Spanish Mexican Italian

Irish Swedish

27 I

Apache & Pascua Yaqui, Mexican American (chicano) American Meticum Honduras Earth

Natis Americans, Africans wonting class, the poore, christlenidy

Navago, Chemehueri ACTEL

Rector Ecuadorian, Columbian, Panamanian, Thai, Lastian, Cambodian, Irish, Nordic.

-Halian -German ANDER

Lao

white culture. Adopted into white trimity.

Mien, Lashian

Maharastrian.

Punjabi



29. With which religions, worldviews or spiritual backgrounds do you identify? (MARK <u>ALL</u> THAT APPLY)

^{29.2)} Other:

Cathlibc

home

Christian, not sure which one exactly.

Satinism

I just believe in God. Church of Jesus Christ of Latter Day Saints Christian Christian Pentacostal unsure NA 10 Yogic Is Radite (Affrican American) ma habbalist. ARAA DTHER n/a

N/A

30. With which one religion, worldview or spiritual background do you most strongly identify? (MARK ONLY ONE)

^{30.2)} Other:

MOTU, Brieve in God andlove paning Christian Satinism, four chanian N/A Church of Jesus Christ of Latter Day Saints Christian Pentacostall NA Ń HEAREN ISRAElite m/g

Kalabalist.

2,st Unistian

ATHER

n/a

^{31.2)} If you were not born in the United States, please list the country in which you were born:

QLailipplues

Italy Kazikstanz CzERHJNY PunhorIndla Russia Uzbekistan

Ukraine

N/A

31.

Philippines

NIA

Iban

china

E3

Mexico MA akohe At quaristan ~n/a

MÄ

32.

^{32.4)} Other disabilities:

| fas |
|--|
| NA |
| I have bad vision without glasses on. |
| N/A |
| etters danles synatome |
| N/A |
| dislexic |
| na |
| 41 ⁴ |
| Sleep issues |
| Pleasz Research Psychotronic, Weaponts |
| |
| $-n/\alpha$ |
| |
| Alpha 1 Antitrypsin Deficienty. |
| |
| |

12/18/2020

Page 39

nla