

8. During the last 12 months at ARC's main campus, do you feel your emotional safety has been threatened by: 56 0% 6 0 84.8% 91% 6 1% ^{8.1)} Other students n=66 Very often Never av.=1.2 dev.=0.5 ab.=1 1 2 3 4 5 0 58 92.1% 2 2 2% 0% 1.6% 8.2) Instructors n=63 Never Very often av.=1.2 dev.=0.7 ab.=2 1 2 3 4 5 59 95.2% 0 0 2 .2% 3 0% 1.6% 8.3) 0% Staff n=62 Very often Never av.=1.1 dev = 0.5

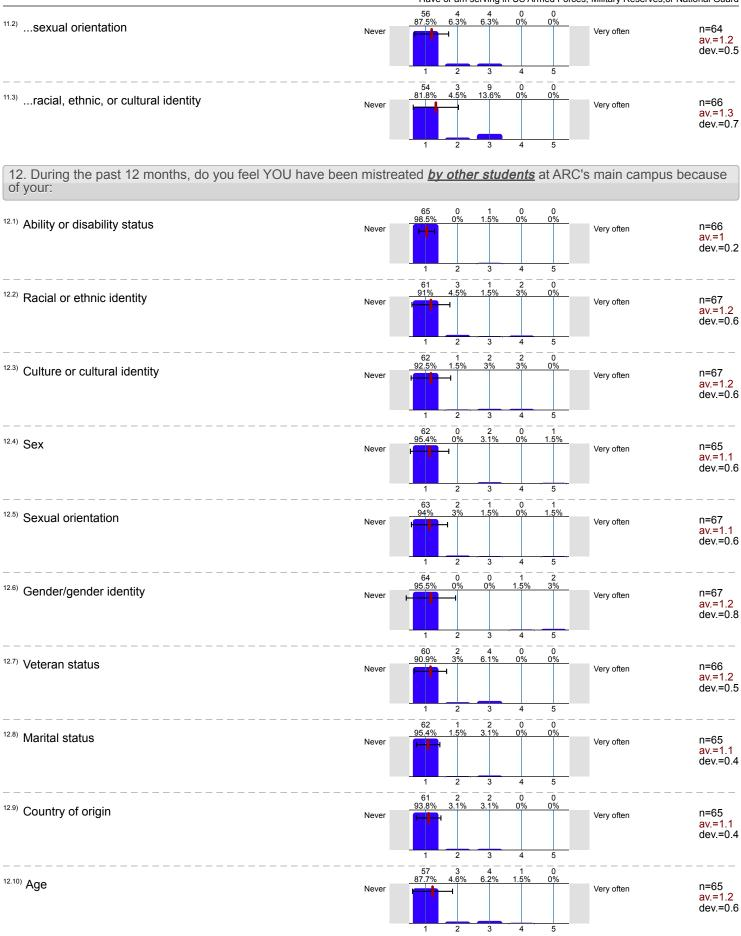
9. During the past 12 months, do you feel you have **personally experienced** any of the following on ARC's main campus:

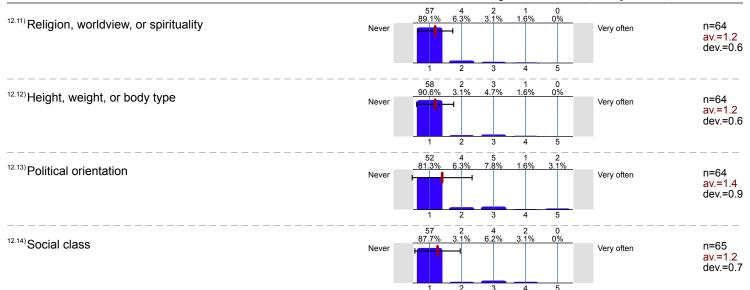
^{9.1)} Discrimination			
	Yes	10.8%	n=65
	No	89.2%	
^{9.2)} Threats of physical violence			
	Yes	6.1%	n=66
	No	93.9%	

ab.=2

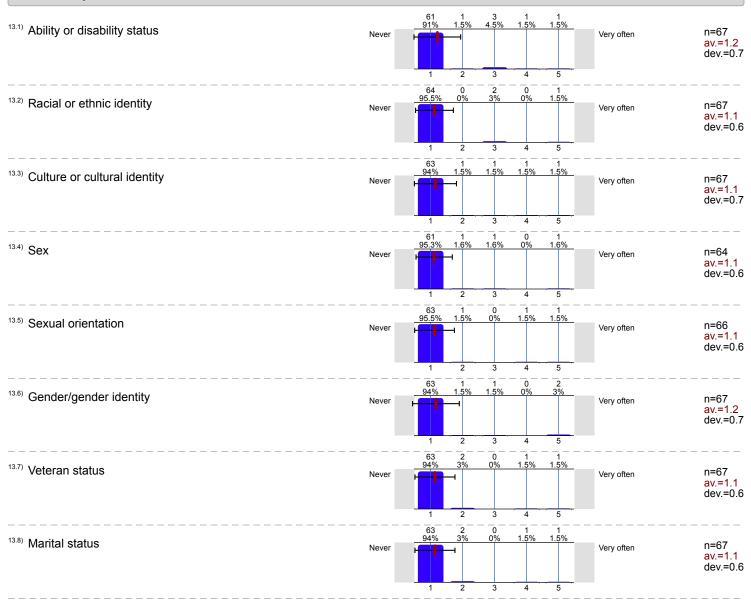
9.3)	Physical violence					
		Yes	0	4.{	5%	n=66
		No		95	.5%	
9.4)	Threats of emotional violence					n-67
		Yes		6%		n=67
		No		94	%	
9.5)	Emotional violence					
		Yes		7.6	5%	n=66
		No		92	.4%	
9.6)	Sexual harassment		0			n-67
		Yes	<u> </u>	4.	570	n=67
		No		95	.5%	
9.7)	Other harassment					
		Yes		7.6	5%	n=66
		No		92	.4%	
9.8)	Sexual assault		_			~=
		Yes		3%		n=67
		No		97	%	
9.9)	Unwanted sexual advances					
		Yes	0	4.6	5%	n=65
		No		95	.4%	
— — 9.10)						
0.10)	Verbal threats		\frown			n=66
		Yes		_	.9%	n=00
		No		90	.9%	
10	. During the past 12 months, do you feel you have person	ally	witnessed any of the following or	۱AF	RC's main camp	us:
	Discrimination					
		Yes		16	.4%	n=67
		No			.6%	

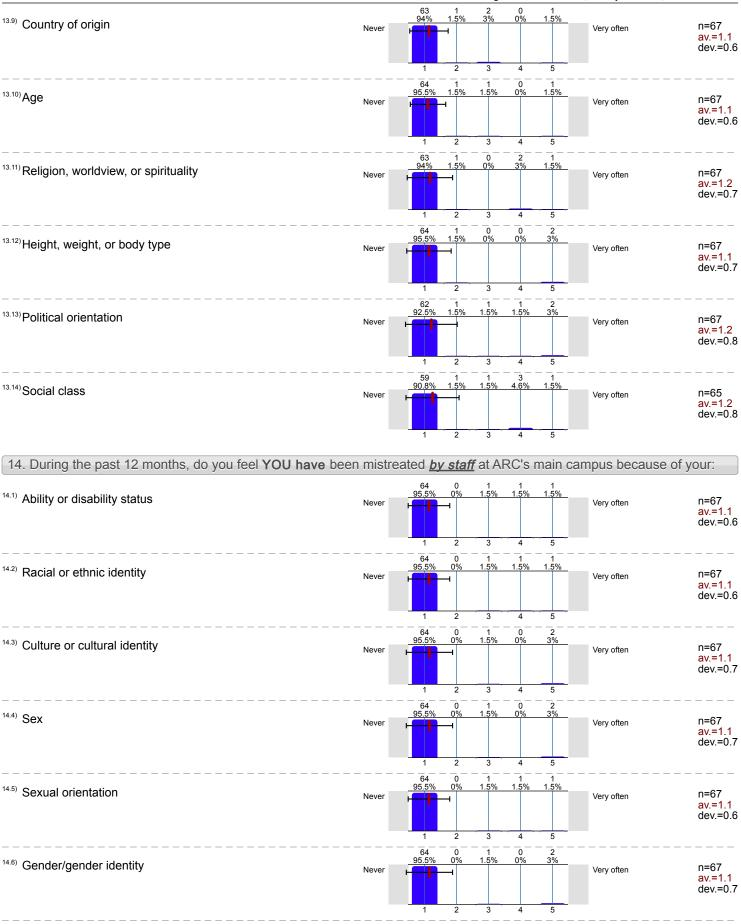
^{10.2)} Threats of physical violence				
	Yes		9.1%	n=66
	No		90.9%	
^{10.3)} Physical violence				
	Yes	0	3%	n=67
	No		97%	
^{10.4)} Threats of emotional violence				
	Yes	<u> </u>	4.5%	n=67
	No		95.5%	
105				
^{10.5)} Emotional violence				-07
	Yes		9%	n=67
	No		91%	
^{10.6)} Sexual harassment				
Sexual harassment	Vaa	\cap	6.1%	n=66
	Yes No		93.9%	11 00
	NO		93.976	
^{10.7)} Other harassment				
	Yes	\square	9.1%	n=66
	No		90.9%	
^{10.8)} Sexual assault				
	Yes	Π	3%	n=67
	No	-	97%	
^{10.9)} Unwanted sexual advances				
	Yes		7.5%	n=67
	No		92.5%	
^{10.10)} Verbal threats				
	Yes		13.4%	n=67
	No		86.6%	
11. During the past 12 months, have you experienced micros	aggr		h regard to your	
^{11.1)} gender/gender identity	Never	58 4 1 2 1 87.9% 6.1% 1.5% 3% 1.5%	Very often	n=66
5 5	wever		very uteri	n=66 av.=1.2 dev.=0.8
		1 2 3 4 5		




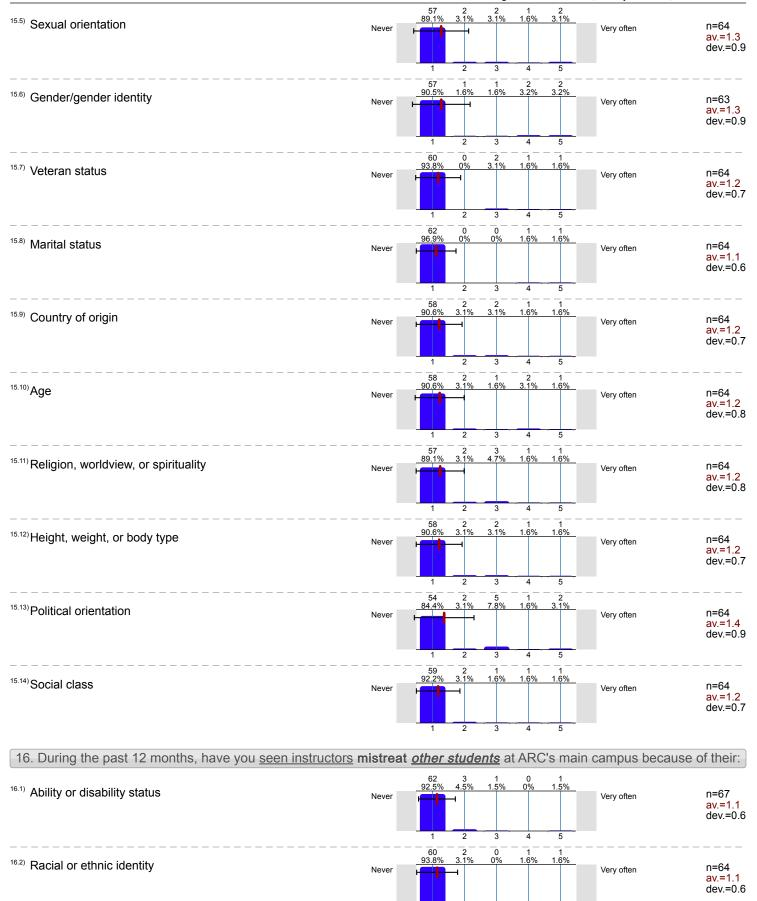


13. During the past 12 months, do you feel **YOU have** been mistreated <u>by your instructors</u> at ARC's main campus because of your:

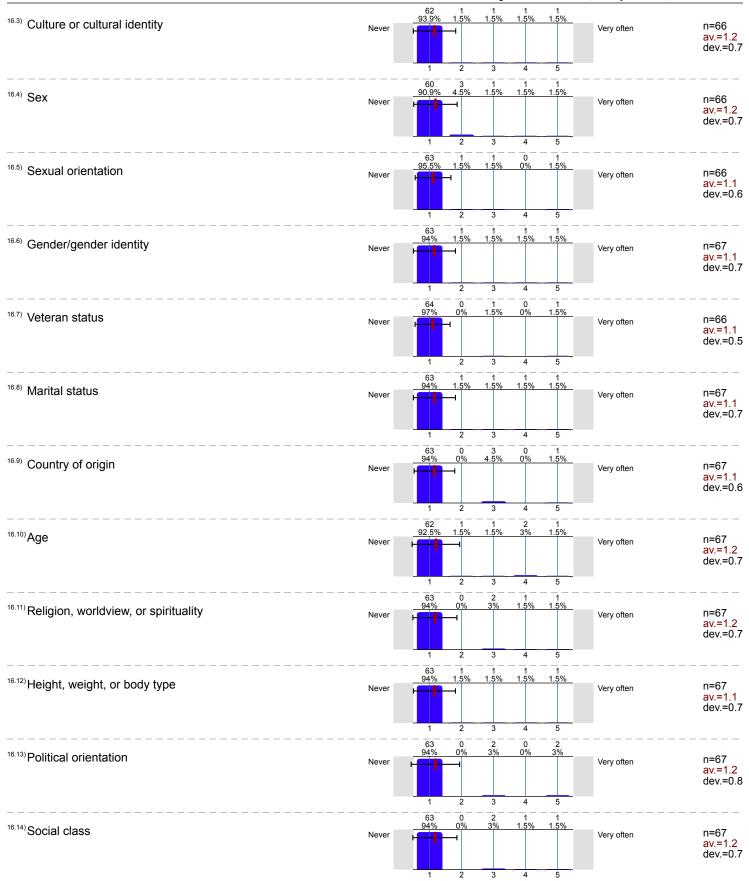





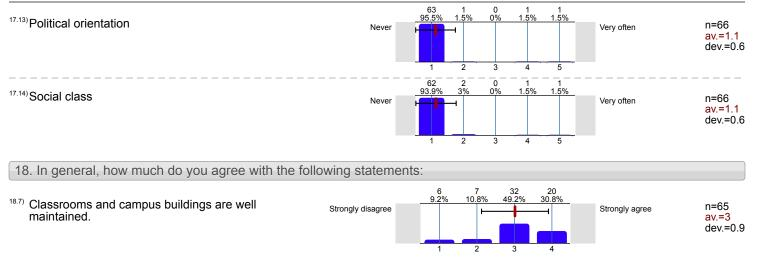




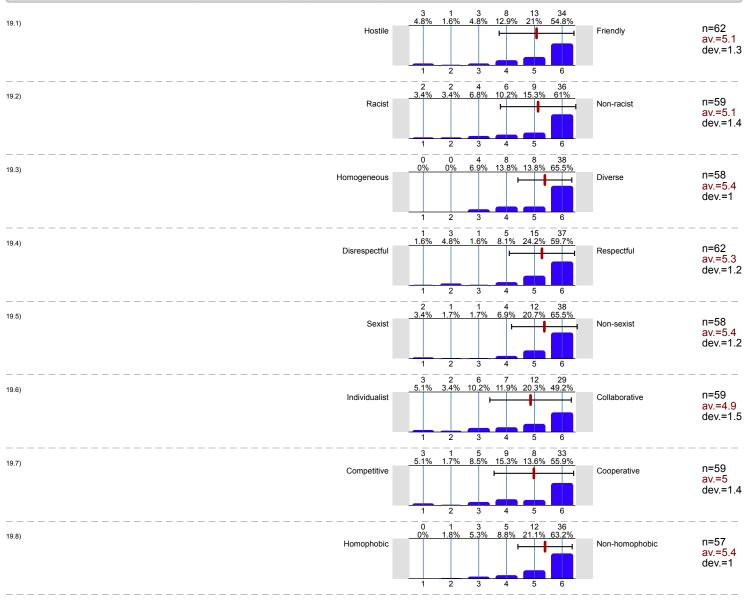
5

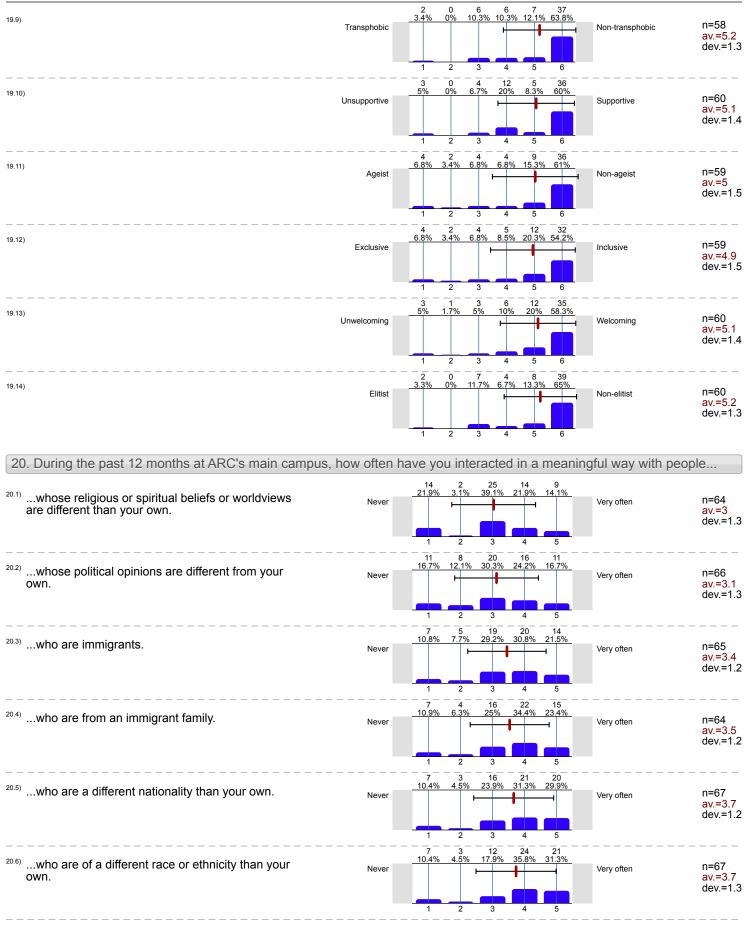


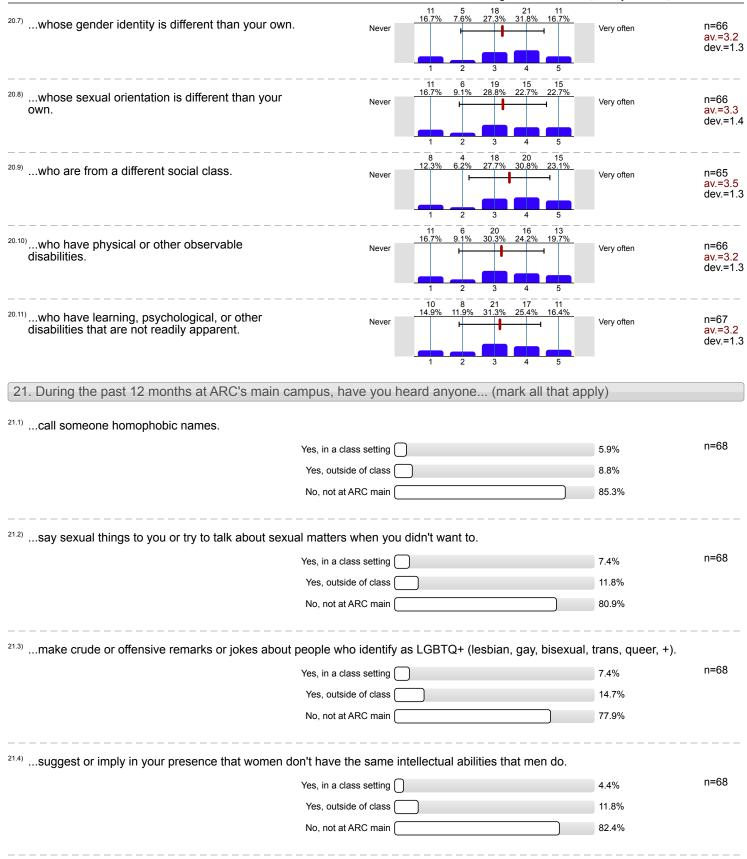




19. Each of the following questions shows a pair of adjectives that are opposite to one another. The six boxes between each pair reflect a range of responses (for example, from a 'Hostile' environment at one end of the range, to a 'Friendly' environment at the other). For each question, mark the one box between each pair of adjectives that best expresses how you feel about ARC's main campus based on your personal experiences:







^{21.5)} make inappropriate comments about your or someone else's body, appearance, or looks			
Yes, in a class setting		7.4%	n=68
Yes, outside of class		17.6%	
No, not at ARC main		75%	
^{21.6)} make sexist remarks or jokes about women.			
Yes, in a class setting		8.8%	n=68
Yes, outside of class		14.7%	
No, not at ARC main		76.5%	
^{21.7)} make sexist remarks or jokes about men.			
Yes, in a class setting		7.4%	n=68
Yes, outside of class		14.7%	
No, not at ARC main		77.9%	
^{21.8)} make negative remarks or jokes about trans women.			
Yes, in a class setting		4.4%	n=68
Yes, outside of class		11.8%	
No, not at ARC main		83.8%	
^{21.9} make negative remarks or jokes about trans men.			
Yes, in a class setting		5.9%	n=68
Yes, outside of class		7.4%	
No, not at ARC main		85.3%	
^{21.10} tell you about their sexual experiences when you did not want to hear them.			
Yes, in a class setting		5.9%	n=68
Yes, outside of class		7.4%	
No, not at ARC main		85.3%	
^{21.11} repeatedly ask you on dates, to go out, or to hook up, even after you've said no.			
Yes, in a class setting		5.9%	n=68
Yes, outside of class		5.9%	
No, not at ARC main		85.3%	
^{21.12)} Have you had any ARC student(s) repeatedly ask you on a date, to go out, or to hook up, e text message, social media, or some other online communication?	even after you sa	aid no, either th	hrough email,
Yes, in a class setting		4.4%	n=68
Yes, outside of class		5.9%	
No, not at ARC main		88.2%	



Woman (cisgender womana person whose gender identity matches their sex assigned at birth)		29.2%	n=65
Man (cisgender mana person whose gender identity matches their sex assigned at birth)		56.9%	
Trans woman (a person whose gender identity is female but whose sex assigned at birth is male)	0	1.5%	
Trans man (a person whose gender identity is male but whose sex assigned at birth is		0%	
Gender queer/non-binary (someone whose gender identity isn't exclusively female or male)	Ο	4.6%	
Gender non-conforming (a person whose behavior or appearance do not conform to gender expectations)	0	3.1%	

28.

27.1)

^{28.1)} What is your race/ethnicity? (mark all that apply)

African American	10.4% n=67
Asian	7.5%
Filipino 🗌	4.5%
Hispanic/Latino	28.4%
Native American 🗌	4.5%
Other Non-White	4.5%
Pacific Islander	7.5%
White	43.3%

29. With which religions, worldviews or spiritual backgrounds do you identify? (MARK ALL THAT APPLY)


29.1)

Agnostic	17.9% n=6
Anglican	0%
Assemblies of God	0%
Atheist 🦳	10.4%
Baha'i	0%
Baptist	4.5%
Buddhist []	1.5%
Catholic	26.9%
Christian Non-denominational	10.4%
Christian Orthodox	7.5%
Christian Science 🛛	1.5%
Church of Christ	4.5%
Confucian	0%
Episcopalian	0%
Evangelical	0%
Hindu 🗍	3%
Jain ()	1.5%
Jehovah's Witness	0%
Jewish []	3%
Latter-day Saints	0%
Jehovah's Witness Jewish ()	0% 3%

Lutheran	0	3%
Methodist	0	1.5%
Muslim		7.5%
Native/Tribal	0	1.5%
Pentecostal	0	4.5%
Presbyterian		0%
Quaker		0%
Seventh Day Adventist		0%
Shamanism	0	1.5%
Shinto	0	1.5%
Sikh		0%
Spiritual but not religious	0	3%
Taoist	0	1.5%
UCC/Congregational		0%
Unitarian Universalist		0%
Wicca/Pagan	0	3%
None		20.9%

30. With which one religion, worldview or spiritual background do you most strongly identify? (MARK ONLY ONE)

30.1)



31.

^{31.1)} Were you born in a country other than the United States?



32.			
^{32.1)} What is your mother's highest level of education?			
Less than high school		13.6%	n=66
Graduated high school		16.7%	
Some college		25.8%	
Earned a degree (Associate's, Bachelor's, or Graduate degree)		33.3%	
Not sure		10.6%	
^{32.2)} What is your father's highest level of education?			
Less than high school		18.2%	n=66
Graduated high school		21.2%	
Some college		9.1%	
Earned a degree (Associate's, Bachelor's, or Graduate degree)		31.8%	
Not sure		19.7%	
^{32.3)} Do you have any of the following types of disabilities? (mark all that a	_		n=68
Acquired/traumatic brain injury		1.5%	11-00
Attention deficit/hyperactivity disorder		8.8%	
Autism spectrum disorder		1.5%	
Blind/low vision		2.9%	
Deaf/hard of hearing		10.3%	
Cognitive or learning disability		0%	
Chronic illness	-	7.4%	
Intellectual disability Mental health disability		2.9% 13.2%	
Physical disability that affects walking	-	4.4%	
		8.8%	
Physical disability that does not affect walking Speech/communication condition		2.9%	
None		57.4%	
^{32.5)} Are you DACA?			
Yes	0	4.5%	n=67
No		95.5%	
^{32.6)} Are you current or former foster youth?			
Yes	\bigcap	4.4%	n=68
No		95.6%	
^{32,7}) la English your primony language 2			
^{32.7)} Is English your primary language?			n=67
Yes		74.6%	11-07
No		25.4%	

^{32.8)} In the last six months have you been homeless or houseless?			
Yes, I currently am.	· ()	2.9%	n=68
Yes, I was but no longer am.		17.6%	
No, I have not been.		79.4%	
^{32.9)} In the last six months were you ever hungry but didn't eat because th	here wasn't enough money for food?		
Yes	\$	14.7%	n=68
No		85.3%	
^{32.10)} Have you ever served in the U.S. Armed Forces, Military Reserves, o	or National Guard?		
Yes, I am currently serving.		22.1%	n=68
Yes, but I am no longer serving.		77.9%	
No, I have not served.		0%	
^{32.11)} Including this semester, how many semesters have you taken classe	es at ARC's main campus?		
One to two		34.3%	n=67
Three to four	r	34.3%	
Five or more		31.3%	
^{32.12)} What is your age (in years)?			
19 or younger	r 🗌	7.8%	n=64
20 to 24	+	20.3%	
25 to 34	ц	45.3%	
35 to 54	۰ ۱	20.3%	
55 or older		6.3%	
^{32.13)} During the past 12 months, how satisfied or dissatisfied are you with the overall campus climate/environment that you have experienced at ARC's main campus?	$\begin{array}{cccccccccccccccccccccccccccccccccccc$	Very satisfied	n=65 av.=3.1 dev.=0.8

Comments Report

6. During the past 12 months at ARC's ma	in campus, do you feel your personal <i>physical</i> safety has been threatened by:
^{6.4)} Other:	
N 14	
moscultures	
Random people	
People that I don't know are students	like late at high-atterclass
Care in parking lot	
Traffic	×
None	
proble that anent sur	posed to be an campus.
Police	
Transients in cheek	
9 During the last 12 menths at APC's ma	n campus, do you feel your <i>emotional</i> safety has been threatened by:
⁸⁴⁾ Other:	reampus, do you leer your emotional salety has been threatened by.
NIA	
N/A	
Police + military recn	iters are triggering.
17. During the past 12 months, have you	een staff mistreat other students at ARC's main campus because of their:

^{17.15)}Please describe any other ways you've <u>seen students, instructors, or staff mistreat other students (for example, because of an accent, hairstyle, clothing, income, etc.)</u>

NA

how

I have seen my National campos teacher misuse his time focusing on the loud high school students, taking time from the adults who have paid to be there. High school students are oddily triggering is <u>very RUDE</u> to their own

NA

Mone

hever

N/A

NONE.

NO

N/A

NIA

PROFESSAR IN PHOTO CLASS 13 EXCESSIVELY HOSTILE TO STUDENTS, EVEN PISABLED ONES. WORSFOLD IS SO MEAN. SHE NEEDS HELP.

I RARELY SEE IT. BUT ITS USUALLY BUSIED OFF OF THE PERSON'S ALLENT OR WHAT THEY'RE WEAPING.

N/A NA

22. In campus spaces outside the classroom on ARC's main campus, I feel valued by:

^{22.4)} Other:

NA, NA

Mosquitoes

N/A

NA.

۳.

LIDRARY STAFF NOT SO MLICH. LRC ARE NIE.

0040700ED40DL0\/0

• 1040700504001 000

11/09/9010 Dago 19/19

11/00/0010 0000 10/10

11/00/0040 Dees 10/10

11/00/0010 0000 10/10

-----٠

-----11/00/0010 Done 10/10

11/09/0010 Don . 10/19

-----44/00/0040 0--- 40/40

11/08/2010 Dage 12/19

26. What is your sexual orientation? (mark all that apply)

^{26.2)} Other

10407005049010100

504 0700C D40DL AV IO

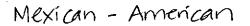
NA women + men= \$

NA


12/18/2020

^{28.2)} Aside from how you responded above, please list in the text box below <u>all of the specific races, ethnicities, tribes and cultures with</u> which you **strongly** identify (for example, Jamaican, Columbian, Punjabi, Cherokee, Armenian).

American



Cambidian



American

NA.

ı ٩

S 🛶 S 🖌

Mexican-American

'East atrian.

Apache & Pascua Yacui, Mexican American (chicano)

29. With which religions, worldviews or spiritual backgrounds do you identify? (MARK ALL THAT APPLY)

^{29.2)} Other:

Nataralist

NH

Satinism

Christian

N/A. Yogic

30. With which one religion, worldview or spiritual background do you most strongly identify? (MARK ONLY ONE)

^{30.2)} Other:

Naternalist

Sience

NA

NB Satinism, four chanian

31.

N/A.

^{31.2)} If you were not born in the United States, please list the country in which you were born:

poland Mexico

Panana Kenta

NA

AFGhanistam

N/A.

Russia

Jomaha

Korea

拁

32.

^{32.4)} Other disabilities:

r

Np.

PTSD TINNITUS

Sleep issues

Real Anna 2010 - Anna 2010

.

۰ -