#### AfrAmer Main&Nato Students


No. of responses = 131



#### Survey Results

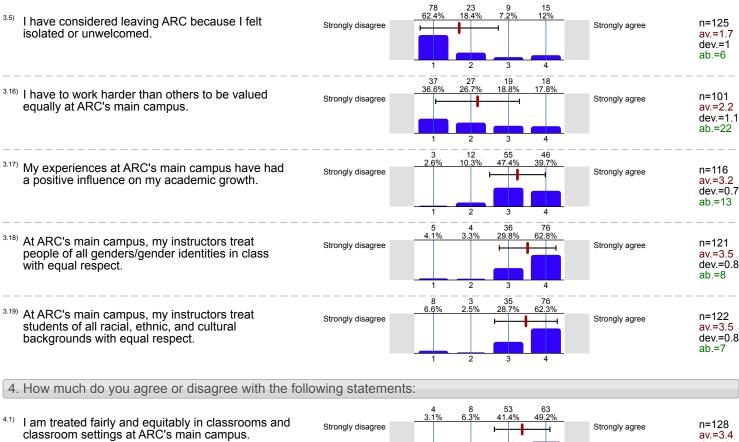
## Legend

Question text



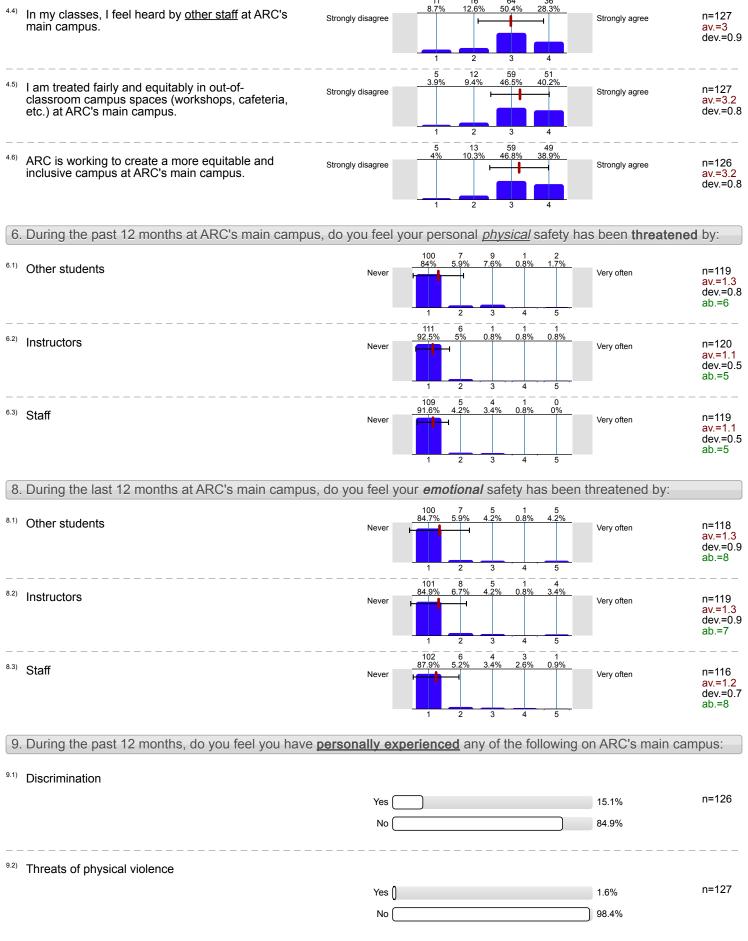
n=No. of responses av.=Mean dev.=Std. Dev. ab.=Abstention

3. Considering your experiences at ARC main campus over the past 12 months, please indicate your level of agreement with the following statements:



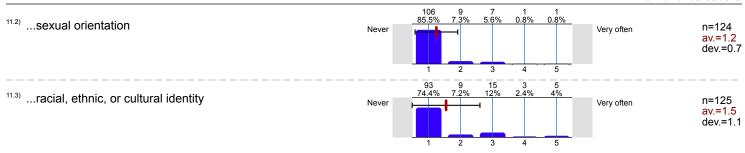
dev.=0.7 2 In my classes, I feel heard by my instructors at n=131 Strongly disagree Strongly agree ARC's main campus. av.=3.2 dev.=0.9 2 10 69 In my classes, I feel heard by other students at n=130 Strongly disagree Strongly agree av.=3.2

ARC's main campus.

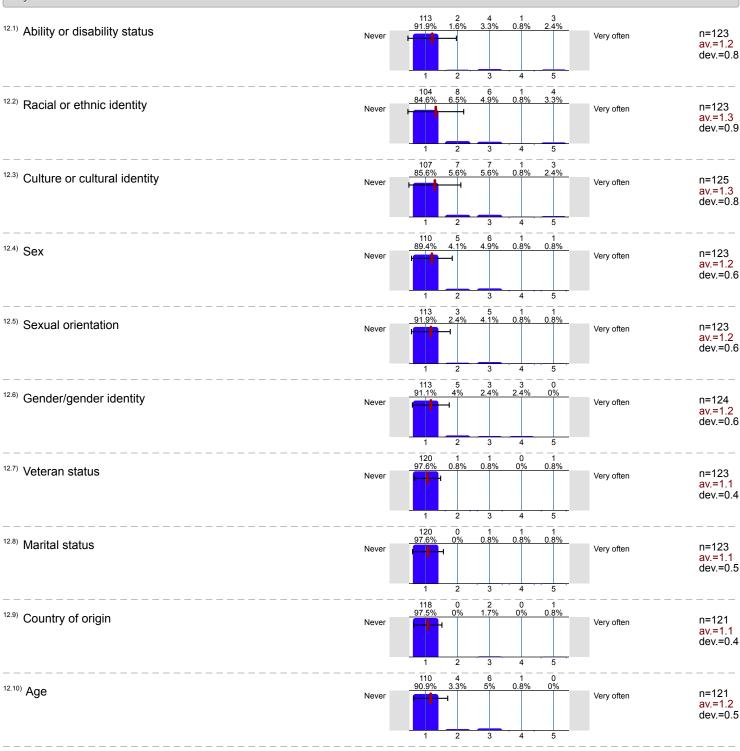


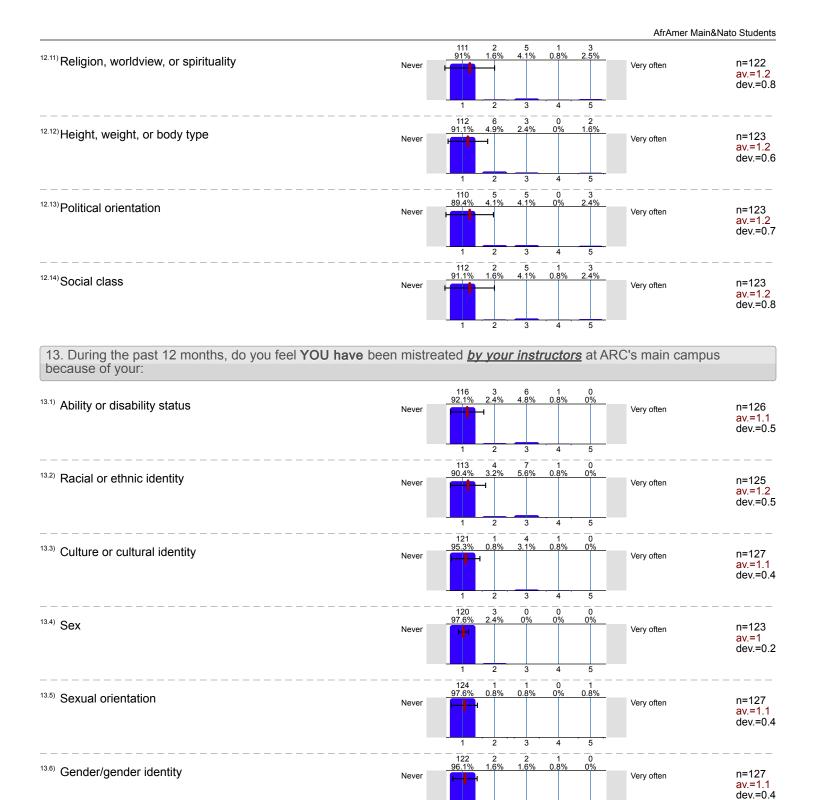
			AfrAmer Main	&Nato Students
9.3)	District Manager			
0.0)	Physical violence	v. 0	0.44	n=127
		Yes ()	2.4%	11-127
		No	97.6%	
9.4)	Threats of emotional violence			
		Yes	7.1%	n=126
		No	92.9%	
9.5)	Emotional violence			
		Yes	7.9%	n=126
		No	92.1%	
9.6)	Sexual harassment			
	OCXUAI HAI ASSITICITE	Yes	6.4%	n=125
		No [	93.6%	
9.7)	Other harassment			
		Yes 🗍	8.1%	n=123
		No	91.9%	
— — 9.8)				
3.0)	Sexual assault	v. T	0.00	n=125
		Yes [	0.8%	11-125
		No	99.2%	
9.9)	Unwanted sexual advances			
		Yes	5.6%	n=124
		No	94.4%	
9.10	· Verbal threats			
		Yes	7.2%	n=125
		No	92.8%	
1	0. During the past 12 months, do you feel you have	ve <u>personally witnessed</u> any o	f the following on ARC's main ca	impus:
10.1	) Discrimination			
		Yes	20.3%	n=123
		No	79.7%	

10.2) Threats of physical violence				
	Yes 🗌		5.6%	n=125
	No 🗌		94.4%	
10.3) Physical violence				
	Yes ()		1.6%	n=122
	No (		98.4%	
10.4) Threats of emotional violence				
	Yes	1	8%	n=125
	No [		92%	
	_	)		
10.5) Emotional violence				
Emotional violence	Yes 🗍		5.6%	n=124
	No [		94.4%	
	140		34.470	
Sexual Harassment	V O		4.40/	n=123
	Yes 🗍		4.1%	11 120
	No		95.9%	
107) Odbara barrasara				
10.7) Other harassment	0			n=122
	Yes 🗍		4.1%	n=122
	No		95.9%	
<sup>10.8)</sup> Sexual assault	_			
	Yes 🏻		0.8%	n=125
	No (		99.2%	
<sup>10.9)</sup> Unwanted sexual advances				
	Yes 🗌		5.6%	n=125
	No		94.4%	
10.10) Verbal threats				
	Yes 🗌		5.6%	n=125
	No 🗌		94.4%	
11. During the past 12 months, have you experienced micr	oaggres	sions at ARC's main campus wi	th regard to your	
11.1) and all and an identity		106 8 9 1 0 85.5% 6.5% 7.3% 0.8% 0%		
11.1)gender/gender identity	Never		Very often	n=124 av.=1.2 dev.=0.6
				dev.=0.6
		1 2 3 4 5		



12. During the past 12 months, do you feel YOU have been mistreated <u>by other students</u> at ARC's main campus because of your:





12/16/2020

13.7) Veteran status

13.8) Marital status

Never

Never

126

99.2%

0.8%

0.8%

0.8%

n=128

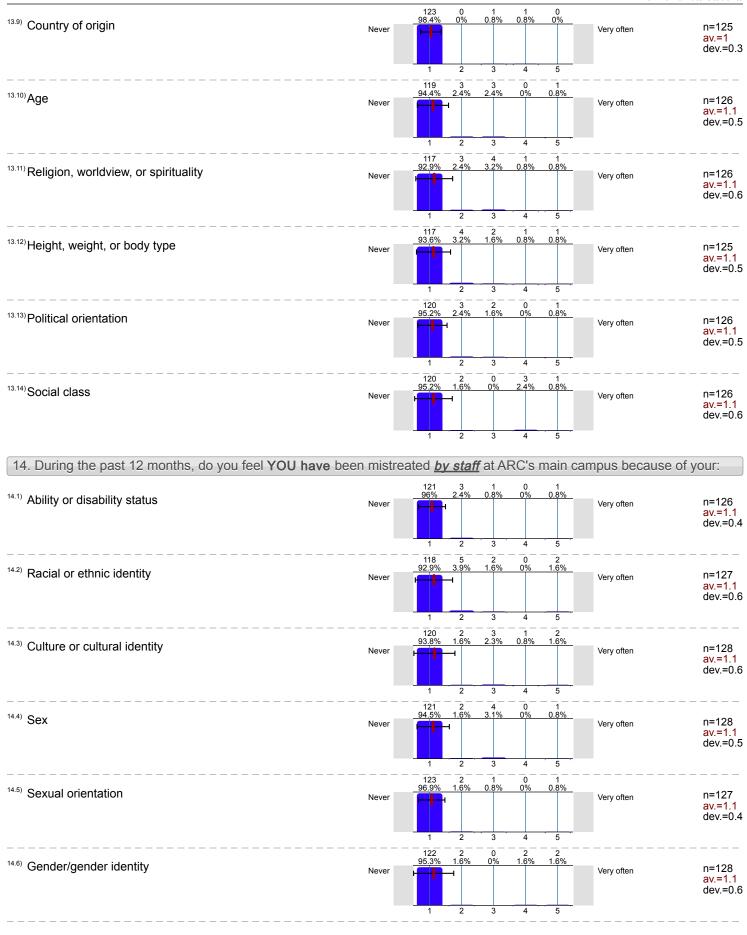
n=125


av.=1 dev.=0.2

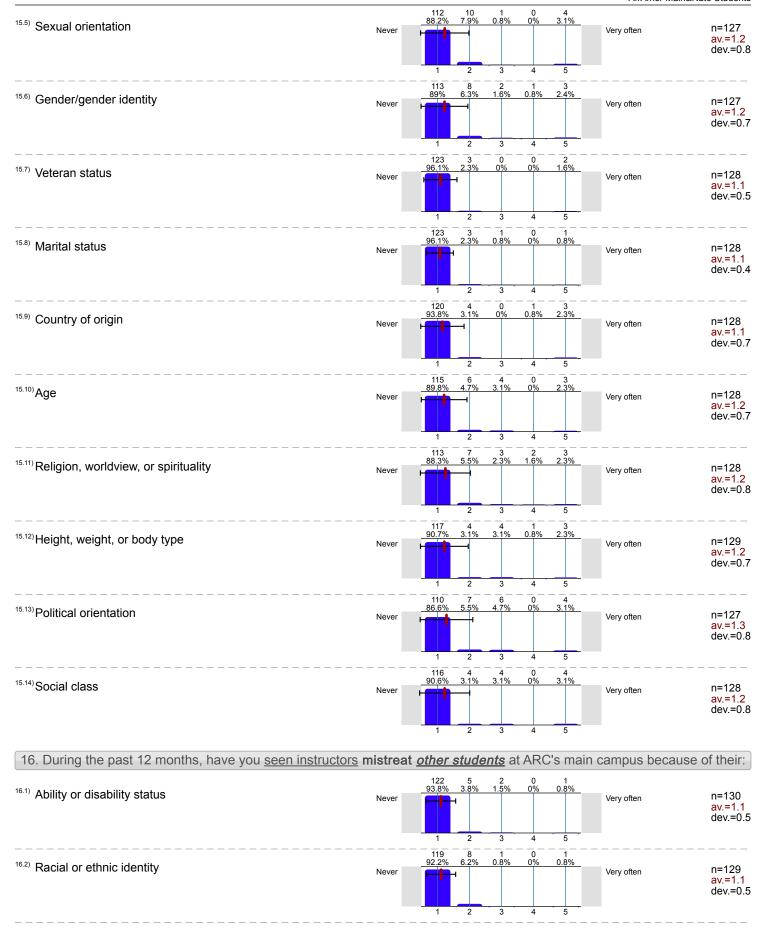
av.=1 dev.=0.2

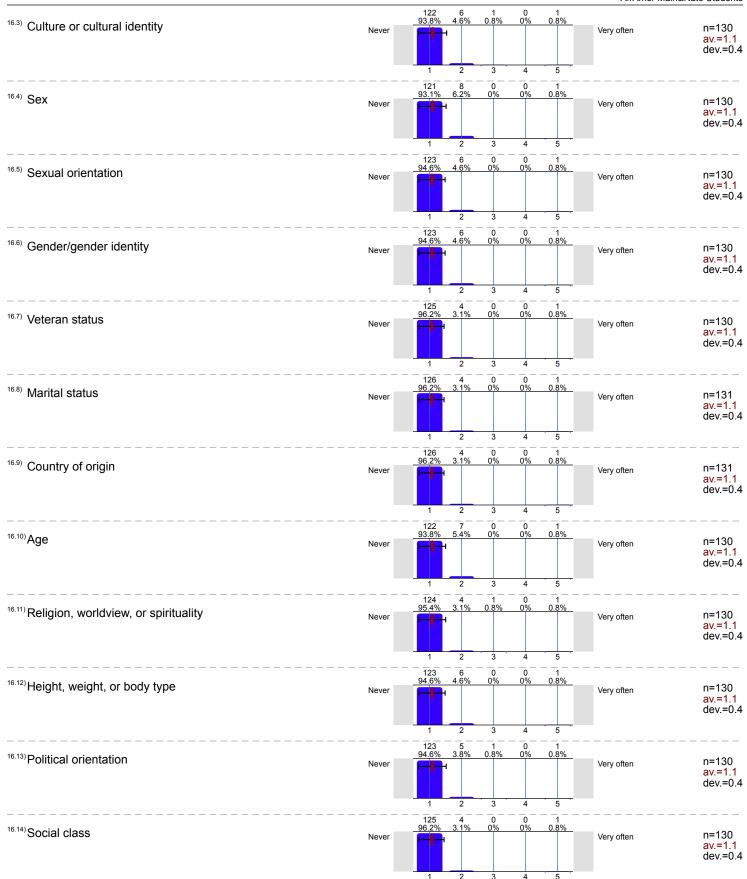
Very often

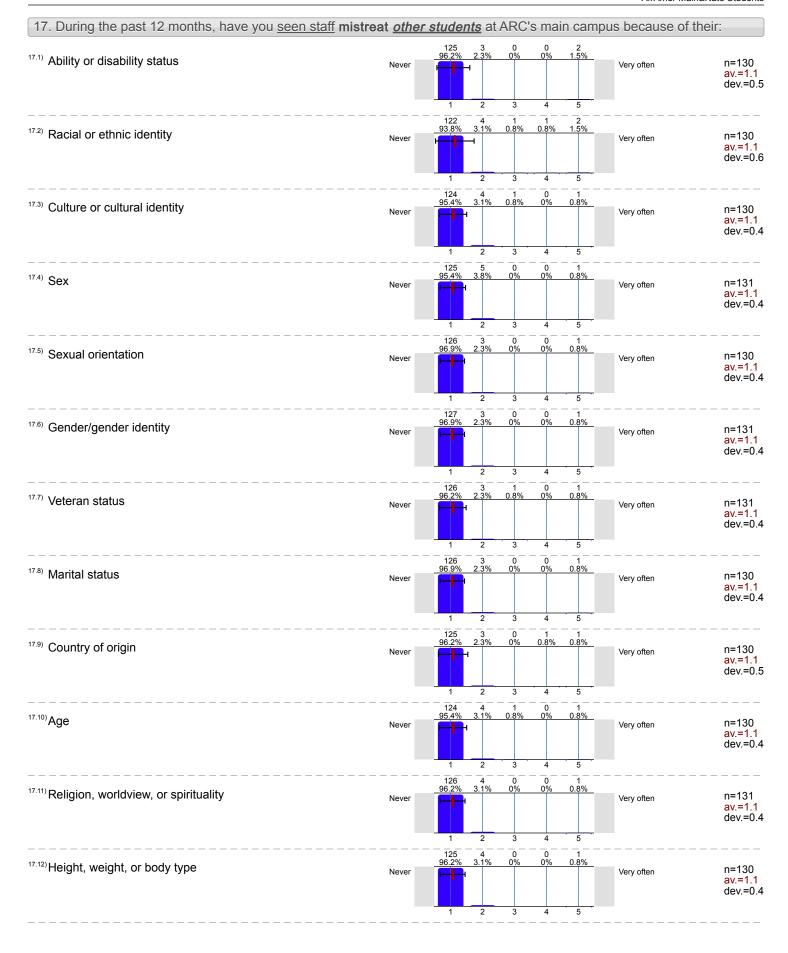
Very often

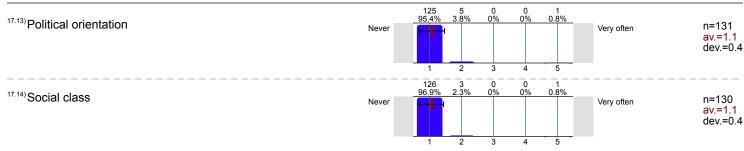






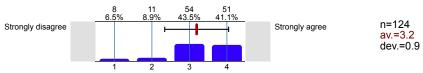




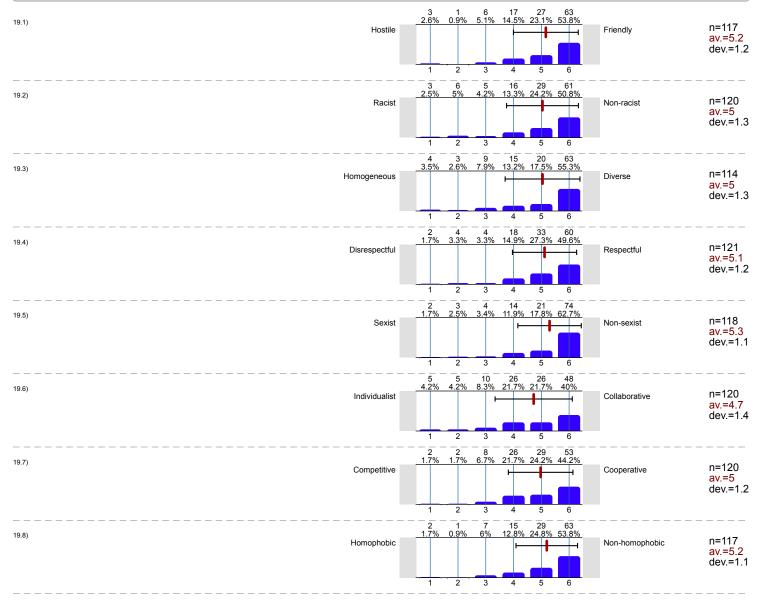



#### 18. In general, how much do you agree with the following statements:

18.7) Classrooms and campus buildings are well maintained.



19. Each of the following questions shows a pair of adjectives that are opposite to one another. The six boxes between each pair reflect a range of responses (for example, from a 'Hostile' environment at one end of the range, to a 'Friendly' environment at the other). For each question, mark the one box between each pair of adjectives that best expresses how you feel about ARC's main campus based on your personal experiences:





<sup>20.7)</sup> whose gender identity is different than your own.	Never 18 10 26 14.3% 7.9% 20.69	38 34 6 30.2% 27% Very often	n=126 av.=3.5 dev.=1.3
20.8)whose sexual orientation is different than your own.	18 12 29 14.3% 9.5% 23% Never	34 33 27% 26.2% Very often	n=126 av.=3.4 dev.=1.4
20.9)who are from a different social class.	1 2 3 16 11 31 12.9% 8.9% 25% Never	4 5 36 30 29% 24.2% Very often	n=124 av.=3.4 dev.=1.3
20.10)who have physical or other observable disabilities.	1 2 3 19 23 28 15.4% 18.7% 22.89 Never	Very often	n=123 av.=3.1 dev.=1.3
<sup>20.11)</sup> who have learning, psychological, or other disabilities that are not readily apparent.	1 2 3 24 19 34 19% 15.1% 27%	4 5 31 18 24.6% 14.3% Very often	n=126 av.=3 dev.=1.3
21. During the past 12 months at ARC's main ca		nark all that apply)	400
	Yes, in a class setting ()	2.3%	n=130
	Yes, outside of class	5.4%	
	No, not at ARC main (	87.7%	
21.2)say sexual things to you or try to talk about sexual	matters when you didn't want to.		
	Yes, in a class setting <b>∏</b>	0.8%	n=130
	Yes, outside of class	8.5%	
	No, not at ARC main	86.9%	
21.3)make crude or offensive remarks or jokes about	and who identify as LCDTO. (leaking	n gov bisovval trans guess I	
make crude of offensive remarks of jokes about			n=130
	Yes, in a class setting	3.8%	11-100
	Yes, outside of class	12.3%	
	No, not at ARC main	80.8%	
<sup>21.4)</sup> suggest or imply in your presence that women do	n't have the same intellectual abilities	hat men do.	
	Yes, in a class setting ()	3.1%	n=130
	Yes, outside of class	6.2%	
	No, not at ARC main	87.7%	

Yes, in a class setting	<sup>21.5)</sup> make	inappropriate comments about your or someone else's body,	appearance, or looks.		
No, not at ARC main		Yes, in a class setting	0	2.3%	n=130
		Yes, outside of class		17.7%	
Yes, in a class setting		No, not at ARC main		76.2%	
Yes, outside of class	<sup>21.6)</sup> make	sexist remarks or jokes about women.			
No. not at ARC main		Yes, in a class setting	0	2.3%	n=130
21.77		Yes, outside of class		6.2%	
Yes, outside of class   0.8%   n=130  Yes, outside of class   8.5%   8.7%   87.7%   87.7%   197.7%   1		No, not at ARC main		87.7%	
Yes, outside of class   3.5 %   No, not at ARC main   87.7%	 <sup>21.7)</sup> make	sexist remarks or jokes about men.			
No, not at ARC main		Yes, in a class setting	Ī	0.8%	n=130
21:9)make negative remarks or jokes about trans women.  Yes, in a class settingmake negative remarks or jokes about trans men.  Yes, in a class settingmake negative remarks or jokes about trans men.  Yes, in a class settingmake negative remarks or jokes about trans men.  Yes, in a class settingmake negative remarks or jokes about trans men.  Yes, in a class settingmake negative remarks or jokes about trans men.  Yes, in a class settingmake negative remarks or jokes about trans men.  Yes, in a class settingmake negative remarks or jokes about trans men.  Yes, in a class settingmake negative remarks or jokes about trans men.  Yes, in a class settingmake negative remarks or jokes about trans men.  Yes, in a class settingmake negative remarks or jokes about trans men.  Yes, in a class settingmake negative remarks or jokes about trans men.  Yes, in a class settingmake negative remarks or jokes about trans men.  Yes, in a class settingmake negative remarks or jokes nellatormake negative remarks or jokes about trans men.  121:10)tell you about their sexual experiences when you did not want to hear them.  Yes, in a class settingmake negative remarks or jokes nellatormake negative remarks .			•	8.5%	
Yes, in a class setting		No, not at ARC main		87.7%	
Yes, outside of class 5.4% No. not at ARC main 90%  21.9)make negative remarks or jokes about trans men.  Yes, in a class setting 1.0.8% n=130 Yes, outside of class 2.1.46% No. not at ARC main 90%  21.10)tell you about their sexual experiences when you did not want to hear them.  Yes, in a class setting 1.1.5% n=130 Yes, outside of class 7.7% No. not at ARC main 86.9%  21.11)repeatedly ask you on dates, to go out, or to hook up, even after you've said no.  Yes, in a class setting 0.76% No. not at ARC main 89.2%  21.12) Have you had any ARC student(s) repeatedly ask you on a date, to go out, or to hook up, even after you said no, either through email, text message, social media, or some other online communication?  Yes, in a class setting 0.8% n=130 Yes, in a class setting 1.0.8% n=130 Yes, in a class setting 3.1%	 <sup>21.8)</sup> make	negative remarks or jokes about trans women.			
No, not at ARC main 90%  21:49make negative remarks or jokes about trans men.  Yes, in a class setting  90%  Yes, outside of class 90%  No, not at ARC main 90%  21:10tell you about their sexual experiences when you did not want to hear them.  Yes, in a class setting 90%  No, not at ARC main 86.9%  21:11repeatedly ask you on dates, to go out, or to hook up, even after you've said no.  Yes, in a class setting 90%  No, not at ARC main 86.9%  21:12 Have you had any ARC student(s) repeatedly ask you on a date, to go out, or to hook up, even after you said no, either through email, text message, social media, or some other online communication?  Yes, in a class setting 90%  No, not at ARC main 89.2%  11:10repeatedly ask you on a date, to go out, or to hook up, even after you said no, either through email, text message, social media, or some other online communication?  Yes, in a class setting 90%  Ne, not at ARC main 90%  Ne, not at ARC main 90%  No, not at ARC main 90%		Yes, in a class setting	I	0.8%	n=130
21.9)make negative remarks or jokes about trans men.  Yes, in a class setting  Yes, outside of class  No, not at ARC main  90%  21.10)tell you about their sexual experiences when you did not want to hear them.  Yes, in a class setting  Yes, outside of class  7.7% No, not at ARC main  86.9%  21.11)repeatedly ask you on dates, to go out, or to hook up, even after you've said no.  Yes, in a class setting  90% n=130 Yes, outside of class  89.2%  21.11)repeatedly ask you on dates, to go out, or to hook up, even after you've said no.  Yes, in a class setting  90% n=130 Yes, outside of class  89.2%  21.12) Have you had any ARC student(s) repeatedly ask you on a date, to go out, or to hook up, even after you said no, either through email, text message, social media, or some other online communication?  Yes, in a class setting  90% n=130 Yes, in a class setting  90% n=130 No, not at ARC main  89.2%		Yes, outside of class		5.4%	
Yes, in a class setting \[ \] 0.8% n=130  Yes, outside of class \[ \] 4.6%  No, not at ARC main \[ \] 90%  21.10)tell you about their sexual experiences when you did not want to hear them.  Yes, in a class setting \[ \] 1.5% n=130  Yes, outside of class \[ \] 7.7%  No, not at ARC main \[ \] 86.9%  21.11)repeatedly ask you on dates, to go out, or to hook up, even after you've said no.  Yes, in a class setting \[ \] 0% n=130  Yes, outside of class \[ \] 6.9%  No, not at ARC main \[ \] 89.2%  21.12) Have you had any ARC student(s) repeatedly ask you on a date, to go out, or to hook up, even after you said no, either through email, text message, social media, or some other online communication?  Yes, in a class setting \[ \] 0.8% n=130  Yes, outside of class \[ \] 3.1%		No, not at ARC main		90%	
Yes, outside of class \ \ \ \ \ \ \ \ \ \ \ \ \ \ \ \ \ \	 <sup>21.9)</sup> make	negative remarks or jokes about trans men.			
No, not at ARC main 90%  21.10)tell you about their sexual experiences when you did not want to hear them.  Yes, in a class setting 11.5% n=130  Yes, outside of class 77.7%  No, not at ARC main 86.9%  21.11)repeatedly ask you on dates, to go out, or to hook up, even after you've said no.  Yes, in a class setting 0% n=130  Yes, outside of class 6.9%  No, not at ARC main 89.2%  21.12) Have you had any ARC student(s) repeatedly ask you on a date, to go out, or to hook up, even after you said no, either through email, text message, social media, or some other online communication?  Yes, in a class setting 0.8% n=130  Yes, in a class setting 10.8% n=130  Yes, in a class setting 10.8% n=130  Yes, in a class setting 10.8% n=130		Yes, in a class setting	Ī	0.8%	n=130
21.10)tell you about their sexual experiences when you did not want to hear them.  Yes, in a class setting \( \) \\ Yes, outside of class \( \) \\ No, not at ARC main \( \) 86.9%  21.11)repeatedly ask you on dates, to go out, or to hook up, even after you've said no.  Yes, in a class setting \( \) 0% \( \) n=130  Yes, outside of class \( \) 6.9%  No, not at ARC main \( \) 89.2%  21.12) Have you had any ARC student(s) repeatedly ask you on a date, to go out, or to hook up, even after you said no, either through email, text message, social media, or some other online communication?  Yes, in a class setting \( \) 0.8% \( \) n=130  Yes, outside of class \( \) 0.8% \( \) n=130		Yes, outside of class	0	4.6%	
Yes, in a class setting \( \) \\ Yes, outside of class \( \) \\ No, not at ARC main \( \) \\ \text{86.9%}  21.11)repeatedly ask you on dates, to go out, or to hook up, even after you've said no.  Yes, in a class setting \( \) \\ Yes, outside of class \( \) \\ No, not at ARC main \( \) \\ \text{89.2%}  21.12) Have you had any ARC student(s) repeatedly ask you on a date, to go out, or to hook up, even after you said no, either through email, text message, social media, or some other online communication?  Yes, in a class setting \( \) \\ Yes, outside of class \( \) \\ Yes, outside of class \( \) \\ \text{90.8%}  \( \) \\ \text{130} \( \) \\ Yes, outside of class \( \) \\ \text{130} \( \) \\ Yes, outside of class \( \) \\ \text{130} \( \) \\ Yes, outside of class \( \) \\ \text{130}		No, not at ARC main		90%	
Yes, outside of class 7.7% No, not at ARC main 86.9%  21.11)repeatedly ask you on dates, to go out, or to hook up, even after you've said no.  Yes, in a class setting 0% n=130  Yes, outside of class 6.9%  No, not at ARC main 89.2%  21.12) Have you had any ARC student(s) repeatedly ask you on a date, to go out, or to hook up, even after you said no, either through email, text message, social media, or some other online communication?  Yes, in a class setting 0.8% n=130  Yes, outside of class 0 3.1%	 <sup>21.10)</sup> tell you	u about their sexual experiences when you did not want to he	ear them.		
No, not at ARC main  No, not at ARC main  No, not at ARC main  Yes, in a class setting  Yes, outside of class  No, not at ARC main  99.2%  21.12) Have you had any ARC student(s) repeatedly ask you on a date, to go out, or to hook up, even after you said no, either through email, text message, social media, or some other online communication?  Yes, in a class setting  Yes, in a class setting  O.8%  n=130  Yes, outside of class  3.1%		Yes, in a class setting	0	1.5%	n=130
21.11)repeatedly ask you on dates, to go out, or to hook up, even after you've said no.  Yes, in a class setting  Yes, outside of class  No, not at ARC main  21.12) Have you had any ARC student(s) repeatedly ask you on a date, to go out, or to hook up, even after you said no, either through email, text message, social media, or some other online communication?  Yes, in a class setting  Yes, in a class setting  O.8%  n=130		Yes, outside of class		7.7%	
Yes, in a class setting 0% n=130  Yes, outside of class 6.9%  No, not at ARC main 89.2%  21.12) Have you had any ARC student(s) repeatedly ask you on a date, to go out, or to hook up, even after you said no, either through email, text message, social media, or some other online communication?  Yes, in a class setting 0.8% n=130  Yes, outside of class 0.3.1%		No, not at ARC main		86.9%	
Yes, outside of class  No, not at ARC main  21.12) Have you had any ARC student(s) repeatedly ask you on a date, to go out, or to hook up, even after you said no, either through email, text message, social media, or some other online communication?  Yes, in a class setting  Yes, outside of class  3.1%		edly ask you on dates, to go out, or to hook up, even after yo	u've said no.		
No, not at ARC main  89.2%  21.12) Have you had any ARC student(s) repeatedly ask you on a date, to go out, or to hook up, even after you said no, either through email, text message, social media, or some other online communication?  Yes, in a class setting   O.8%  No, not at ARC main  89.2%		Yes, in a class setting		0%	n=130
21.12) Have you had any ARC student(s) repeatedly ask you on a date, to go out, or to hook up, even after you said no, either through email, text message, social media, or some other online communication?  Yes, in a class setting   O.8%  N=130  Yes, outside of class   3.1%		Yes, outside of class		6.9%	
text message, social media, or some other online communication?  Yes, in a class setting  Yes, outside of class  3.1%		No, not at ARC main		89.2%	
Yes, in a class setting   O.8%  n=130  Yes, outside of class   3.1%	21.12) Have yo text mes	bu had any ARC student(s) repeatedly ask you on a date, to gasage, social media, or some other online communication?	o out, or to hook up, even after you	ı said no, either	through email,
			I	0.8%	n=130
No, not at ARC main 90.8%		Yes, outside of class	0	3.1%	
		No, not at ARC main		90.8%	



27.1)		
Woman (cisgender womana person whose gender identity matches their sex assigned at		53.1% n=130
birth)  Man (cisgender mana person whose gender identity matches their sex assigned at birth)		40.8%
Trans woman (a person whose gender identity is female but whose sex assigned at birth is		1.5%
male)  Trans man (a person whose gender identity is male but whose sex assigned at birth is	0	3.1%
Gender queer/non-binary (someone whose gender identity isn't exclusively female or male)	$\cap$	4.6%
Gender non-conforming (a person whose behavior or appearance do not conform to gender		3.8%
expectations)		
28.		
<sup>28.1)</sup> What is your race/ethnicity? (mark all that apply)		
African American	1	) 100% n=131
Asiar		5.3%
Filipino		7.6%
Hispanic/Latino		18.3%
Native American		13%
Other Non-White		8.4%
Pacific Islande	г	6.1%
White		26%
29. With which religions, worldviews or spiritual backgrounds do	you identify? (MARK <u>ALL</u> THAT A	PPLY)
29.1)		
		. 404
Agnostic		5.3% n=131
Anglicar	•	3.1%
Assemblies of Goo		1.5%
Atheis	_	4.6%
Baha	<u> </u>	1.5%
Baptis		9.9%
Buddhis	_	4.6%
Catholic		9.2%
Christian Non-denominationa		22.9%
Christian Orthodox		10.7%
Christian Science		1.5%
Church of Chris		9.2%
Confuciar		1.5%
Episcopaliar		1.5%
Evangelica		3.8%
Hindu	1 🕽	1.5%
Jair	) ()	1.5%
Jehovah's Witness	s ()	2.3%
Jewish	1 ()	3.8%

1.5%

Latter-day Saints ()

Lutheran 🗍	3.8%
Methodist ()	2.3%
Muslim	7.6%
Native/Tribal ()	3.1%
Pentecostal ()	1.5%
Presbyterian ()	1.5%
Quaker ()	1.5%
Seventh Day Adventist ()	1.5%
Shamanism ()	2.3%
Shinto ()	1.5%
Sikh ()	1.5%
Spiritual but not religious	13.7%
Taoist ()	3.1%
UCC/Congregational ()	1.5%
Unitarian Universalist ()	3.1%
Wicca/Pagan	5.3%
None	26.7%

## 30. With which one religion, worldview or spiritual background do you most strongly identify? (MARK ONLY ONE)

30.1)

Agnostic	5.2%	n=116
Atheist ()	2.6%	
Baptist	6%	
Buddhist <u> </u>	0.9%	
Catholic	7.8%	
Christian Non-denominational	18.1%	
Christian Orthodox	6.9%	
Church of Christ	6%	
Evangelical 🏻	0.9%	
Jewish <u> </u>	0.9%	
Lutheran <b></b>	0.9%	
Methodist <b></b>	0.9%	
Muslim	4.3%	
Native/Tribal <b></b>	0.9%	
Spiritual but not religious	7.8%	
Wicca/Pagan []	3.4%	
None	26.7%	

31.

31.1) Were you born in a country other than the United States?

Yes		20%
No		80%

n=130

Page 18

12/16/2020 Class Climate Evaluation

32.		
32.1) What is your mother's highest level of education?		
Less than high school		9.5% n=126
Graduated high school		19%
Some college		30.2%
Earned a degree (Associate's, Bachelor's, or Graduate degree)		36.5%
Not sure	0	4.8%
32.2) What is your father's highest level of education?		
Less than high school		8.6% n=128
Graduated high school		24.2%
Some college		18%
Earned a degree (Associate's, Bachelor's, or Graduate degree)		33.6%
Not sure		15.6%
THE GALE		10.070
<sup>32.3)</sup> Do you have any of the following types of disabilities? (mark all that a	 pply)	
Acquired/traumatic brain injury	I	0.8% n=131
Attention deficit/hyperactivity disorder		9.9%
Autism spectrum disorder	0	3.8%
Blind/low vision	0	2.3%
Deaf/hard of hearing	I	0.8%
Cognitive or learning disability	0	4.6%
Chronic illness		6.1%
Intellectual disability	0	1.5%
Mental health disability		12.2%
Physical disability that affects walking	0	3.1%
Physical disability that does not affect walking	0	3.1%
Speech/communication condition	0	2.3%
None		60.3%
32.5) Are you DACA?		
Yes		0% n=120
No		100%
		,
<sup>32.6)</sup> Are you current or former foster youth?		
Yes	0	4.9% n=122
No		95.1%

32.7) Is English your primary language?			
Yes		91.7%	n=120
No		8.3%	
32.8) In the last six months have you been homeless or houseless?			
Yes, I currently am.	0	4%	n=126
Yes, I was but no longer am.		5.6%	
No, I have not been.		90.5%	
32.9) In the last six months were you ever hungry but didn't eat because the	nere wasn't enough money for food?		
Yes		19%	n=126
No		81%	
<sup>32.10)</sup> Have you ever served in the U.S. Armed Forces, Military Reserves, o	or National Guard?		
Yes, I am currently serving.	I	0.8%	n=124
Yes, but I am no longer serving.		4.8%	
No, I have not served.		94.4%	
<sup>32.11)</sup> Including this semester, how many semesters have you taken classe	es at ARC's main campus?		
One to two		37.3%	n=126
Three to four		31.7%	
Five or more		31%	
<sup>32.12)</sup> What is your age (in years)?			
19 or younger		36.2%	n=127
20 to 24		23.6%	
25 to 34		18.9%	
35 to 54		17.3%	
55 or older	0	3.9%	
32.13) During the past 12 months, how satisfied or dissatisfied are you with the overall campus climate/environment that you have experienced at ARC's main campus?	3 12 74 37 2.4% 9.5% 58.7% 29.4%	Very satisfied	n=126 av.=3.2 dev.=0.7

# Comments Report

6. During the past 12 months at ARC's main campus, do you feel your personal <i>physical</i> safety has been <b>threatened</b>	l by:
<sup>6.4)</sup> Other:	
Newck	-
None	
Just walking to the parking but at night after class warely see anythe	-
Car thet / DYPARTINS	-
MAR BROAK INS /Thett / BROKEN WINDOWS IN STREET	
WIA .	-
The neighboring community	-
N/A	
The Racial Climate has been a concern as on African American	, ·
	-
none	
MA	
8. During the last 12 months at ARC's main campus, do you feel your <i>emotional</i> safety has been threatened by:	
8.4) Other:	
Never	
None	-
	-
MA	
47W	
hite Kitustiens Inothing to do M ARC.	-
A TO THE TOTAL TO THE TANK THE	-
	-

NA

17. During the past 12 months, have you seen staff mistreat other students at ARC's main campus because of their:

<sup>17.15)</sup>Please describe any other ways you've *seen* students, instructors, or staff mistreat other students (for example, because of an accent, hairstyle, clothing, income, etc.)

NA

N/A

N/A

nla

N 0

Nme

3, 3, 3,

None

NA

No

NONE NEVER

MA

Clothing style, religious and political views

NK

NIA

I have not yet seen our mistreatment

None

none

Nove

NA

Students en contrary entroment

NA

Not I have not.

NA

1 //N

NA

None

MA

NA

N/A

22. In campus spaces outside the classroom on ARC's main campus, I feel valued by:

<sup>22.4)</sup> Other:

M

NA

nþ

None

NA

AIM

MA

# Starbucks workers need more training

NIA

11/09/2010 Dane 12/10

2019700501201.01/0

41/00/2040 | Down 42/49

3040700KD47DI 0\J0				11/18/2010 Dane 12/18
				44/08/20140 Dono 42/49 .
30407 -058499H-0\10			,	44100/2040 Daga 42/40 .
00407005D40DL0VA	,			11/09/2010 Dag : 12/19
2040 /2050420UAVA				44/00/0040 D 40/40
1048700EB43BI 0\/0				11/09/2010 Dago 12/19
104070 (ED49B) (N/O		•	·	14/00/20140 Dana 42/40
2049700ED49DL0V0				11/09/2010 Page 12/19

•	
3040 20E 40 1010	11/08/2010 Dana 12/18
	11/09/2010 Page 12/19
20187005012DL0V0	11/09/2010 Pa is 12/19 .
30497DAED43DI (V/))	447 .017040. Paga 40/40
3048700ED49DL0V0	44/00/0040 D=== 4 -/40 -
	11/09/2010 Boss 12/19
0040700EB40BL0L70	44/00/0040 Barr 40/40
3049700ED43DL0\/0	44/09/2010 Book 12/19

Λ	//	J

147 (0)1040 December 1974 (1974) 1974 (197

11/09/2010 Dan : 12/19

12 / La

14J09/00140 B000 49J40

20140700E013DL0V.) 11/08/2010 Do in 12/19

11/00/0010 Doca 10/10

2040700E04101 0V/0 44109/2010 E000 4214B

3040700E0430I (M/A) 11/08/2010 Pag... 12/18

41/09/2010 Page 12/49

3046700ED43D10V0 14/002040 Dagg 12/49

### 26. What is your sexual orientation? (mark all that apply)

<sup>26.2)</sup> Other

normal

Straight

None

MIA

N/A

Choose not to answer I don't know

N/A

NA

27. What is your gender identity (mark all that apply)

<sup>27.2)</sup> Other:

None

NA

MA

4/4

( hoose not to answer

N/A

NA

28.

Imponese, Blackfoot, Seminole, Black

Italian, Whity African American,

<sup>&</sup>lt;sup>28.2)</sup> Aside from how you responded above, please list in the text box below <u>all of the specific races, ethnicities, tribes and cultures with which you **strongly** identify (for example, Jamaican, Columbian, Punjabi, Cherokee, Armenian).</u>

N/A

Chinese,

Puerto Rico Mexico

·Black · African American

N/A

Mexican | Black

I am from Ethiopia.

# NATIVE Amed

Mexican, Italian, Natire American, African-American

Black white spanish strench, German.

Panimanian

'East am con.

Africa - America (Black) Cembodia - Aprenia (Klimer)

Hispanic Indians (Asia):

African, American, German, Black-foot Indian, Dutch

NA

Hewsh Nuto Ricon

Bahamian Hautian

Hispanic/Latine and filipines.

Wenting class, the poore, Christlening

Sud an ese

N/A

MA

Panamanian

Jamaican

white culture. Adopted into white trimity.

Nigerian

29. With which religions, worldviews or spiritual backgrounds do you identify? (MARK ALL THAT APPLY)

<sup>29.2)</sup> Other:

Some sort of Christian

IFA

Christian

None

NIK

**~1**~

Pandforcan

NA

Southerd

Chrisman

Is Radite (African American)

NA

Voopoo

Christian (Apo Folic)

30. With which one religion, worldview or spiritual background do you most strongly identify? (MARK ONLY ONE)	
<sup>30.2)</sup> Other:	
Christian	
Done	-
AIIA	-
N/A	
NIA	
Pan Horran	-
NA	-
Christian	·
HOBREW ISRAElite	-
N/A	٠
V0000	-
CHristian (Apostosic)	٠
31.	
<sup>31.2)</sup> If you were not born in the United States, please list the country in which you were born:	
	-
Panama	-
Kenya.	-
None	÷
NIA	-
Ethiopla	-

Somalia

ALY

AZ90THTE

Hextro

N/A

West Horican Sierra Leone

32

32.4) Other disabilities:

Body integrity disorder, but it doesn't affect me much

Done

N/A

I have to wear eveglassess

sickle cell oninea

AIG

414

Megnant

Please Research Psychotronic, Weapons

N/A

NA