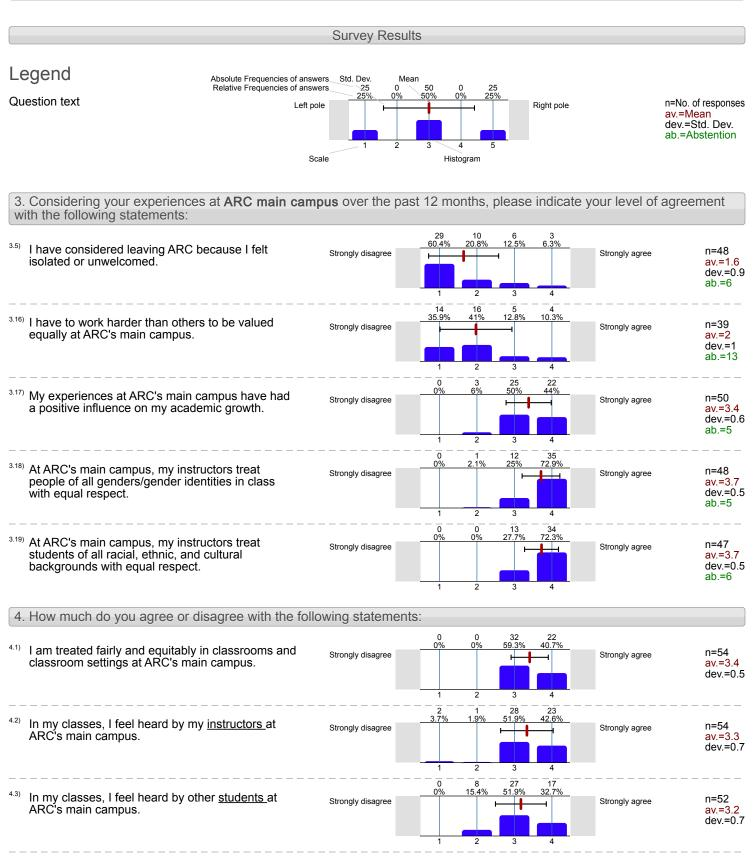
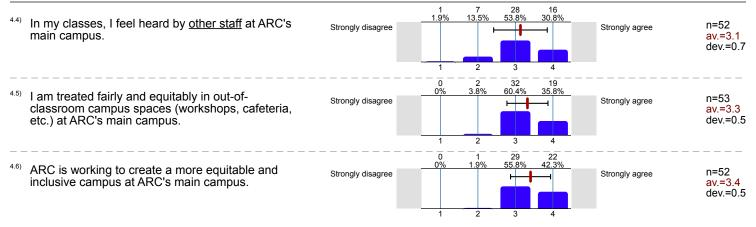
Filipino Main&Nato Students

Filipino Main&Nato Students

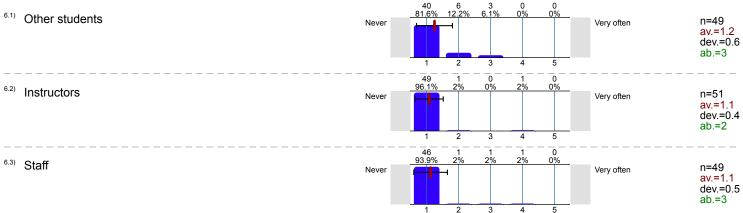
No. of responses = 57



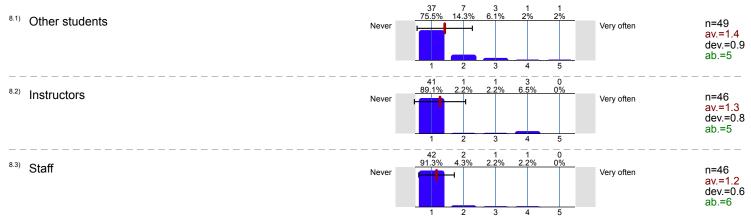




6. During the past 12 months at ARC's main campus, do you feel your personal *physical* safety has been **threatened** by:



8. During the last 12 months at ARC's main campus, do you feel your *emotional* safety has been threatened by:



9. During the past 12 months, do you feel you have personally experienced any of the following on ARC's main campus:

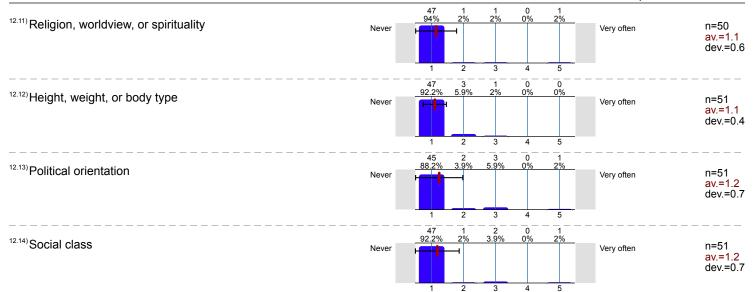
9.1)	Discrimination
------	----------------

	Yes	7.5%	n=53
	No	92.5%	
^{9.2)} Threats of physical violence			
	Yes	0%	n=52
	No	100%	

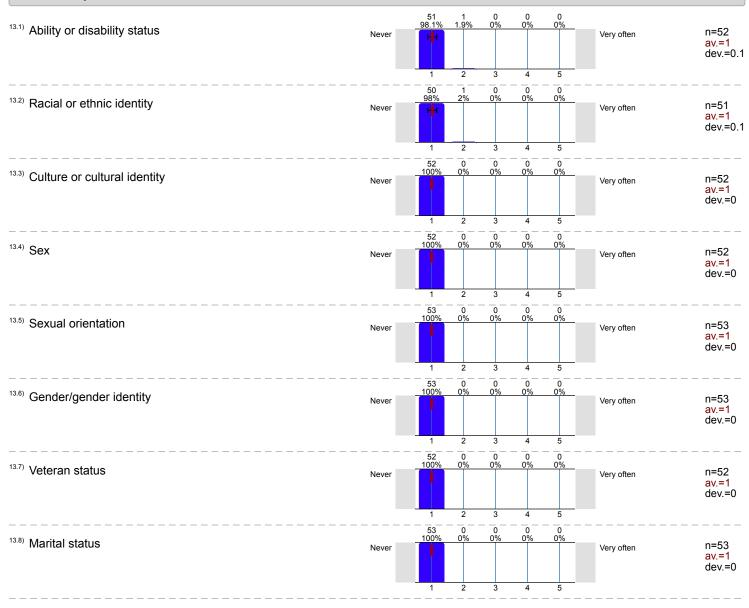
9.3)	Physical violence					
		Yes	0	1.9	%	n=54
		No		98.	1%	
9.4)	Threats of emotional violence					
		Yes	0	5.7	·% I	n=53
		No		94.	3%	
9.5)	Emotional violence					
		Yes		7.4	%	n=54
		No		92.	6%	
9.6)	Sexual harassment					
		Yes	\bigcap	5.8	%	n=52
		No			2%	
— — 9.7)	Other harassment					
		Yes	Ω	3.9	10/	n=51
		No	8		1%	
9.8)	Sexual assault					
		Yes	·	1.9	,,,	n=52
		No		98.	1%	
9.9)	Unwanted sexual advances					
		Yes	0	3.8	%	n=52
		No		96.	2%	
9.10)	Verbal threats					
		Yes		5.8	%	n=52
		No		94.	2%	
1). During the past 12 months, do you feel you have <u>persona</u>	llv	witnessed any of the following on		C's main campu	IS:
	Discrimination		<u></u>			
		Yes		189	%	n=50
		No		829		

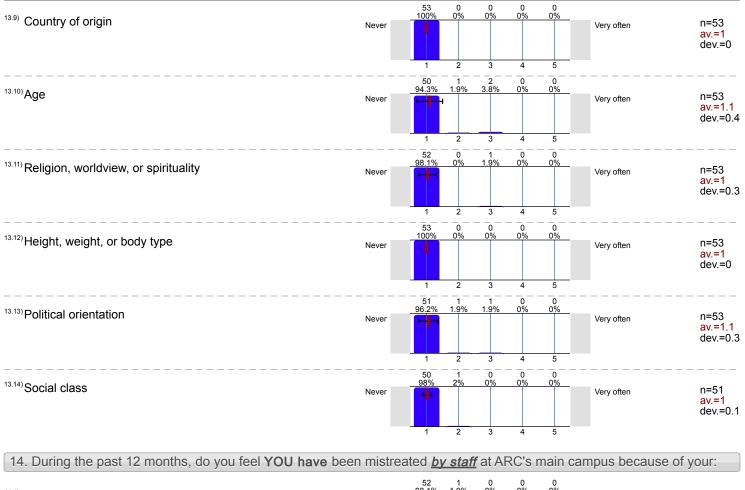
^{10.2)} Threats of physical violence					
	Yes			7.7%	n=52
	No			92.3%	
^{10.3)} Physical violence					
	Yes ()			2%	n=50
	No			98%	
^{10.4)} Threats of emotional violence					
	Yes			9.6%	n=52
	No			90.4%	
^{10.5)} Emotional violence					
	Yes			11.5%	n=52
	No			88.5%	
^{10.6)} Sexual harassment					
	Yes			6%	n=50
	No			94%	
^{10.7)} Other harassment					
	Yes			10%	n=50
	No			90%	
^{10.8)} Sexual assault					
	Yes ()			2%	n=51
	No			98%	
^{10.9)} Unwanted sexual advances					
	Yes			9.6%	n=52
	No			90.4%	
^{10.10} Verbal threats					
	Yes			9.6%	n=52
	No			90.4%	
11. During the past 12 months, have you experienced micro	aggression	s at ARC's main cam	ipus wi	th regard to your	
			0 0%		<u> </u>
^{11.1)} gender/gender identity	Never	3% 11.8% 3.9% 0%	0%	Very often	n=51 <mark>av.=1.2</mark> dev.=0.5
					dev.=0.5
	1	2 3 4	5		

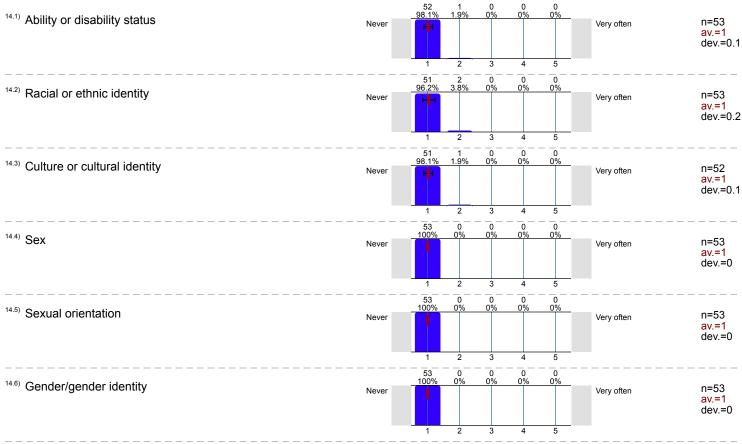
							Filipino Ma	ain&Nato Students
^{1.2)} sexual orientation	Never	44 86.3%	5 9.8%	1 2%	0%	1 2%	Very often	n=51 av.=1.2 dev.=0.7
^{1.3)} racial, ethnic, or cultural identity	Never	1 	2 	3 2 4% 3	4	5	Very often	n=50 av.=1.4 dev.=0.9
12. During the past 12 months, do you feel YOU ha	ave been mistrea	ated <u>by</u>			<u>lents</u>		C's main campu	is because
^{.1)} Ability or disability status	Never	48 94.1%	2 3.9%	0 0%	0 0%	1 2%	Very often	n=51 av.=1.1 dev.=0.6
² Racial or ethnic identity	Never	1 45 86.5%	2 5 9.6%	3 1 1.9%	4	5	Very often	n=52 av.=1.2 dev.=0.7
^{.3)} Culture or cultural identity	Never	1 47 92.2%	2 	3	4	5	Very often	n=51 av.=1.1 dev.=0.6
^{.4)} Sex	Never	1 49 96.1%	2 2 3.9%	3	4 0 0%	5	Very often	n=51 av.=1 dev.=0.
^{.5)} Sexual orientation	Never	1 49 94.2%	2 1 1.9% I	3 2 	4	5 0 0%	Very often	n=52 av.=1.1 dev.=0.
^{2.6)} Gender/gender identity	Never	1 49 94.2%	2 2 3.8%	3 	4	5 0 0%	Very often	n=52 av.=1.1 dev.=0.1
^{2.7)} Veteran status	Never	1 51 100%	2 0 0%	3	4	5	Very often	n=51 av.=1 dev.=0
^{2.8)} Marital status	Never	1 50 100%	2 0%	3	4	50	Very often	n=50 av.=1 dev.=0
^{2.9)} Country of origin	Never	1 94%	2 2 4% 	3 0%	4	5	Very often	n=50 av.=1.1 dev.=0.6
^{2.10)} Age	Never	1 44 88%	2 	3 	4	5 0 0%	Very often	n=50 av.=1.2 dev.=0.0




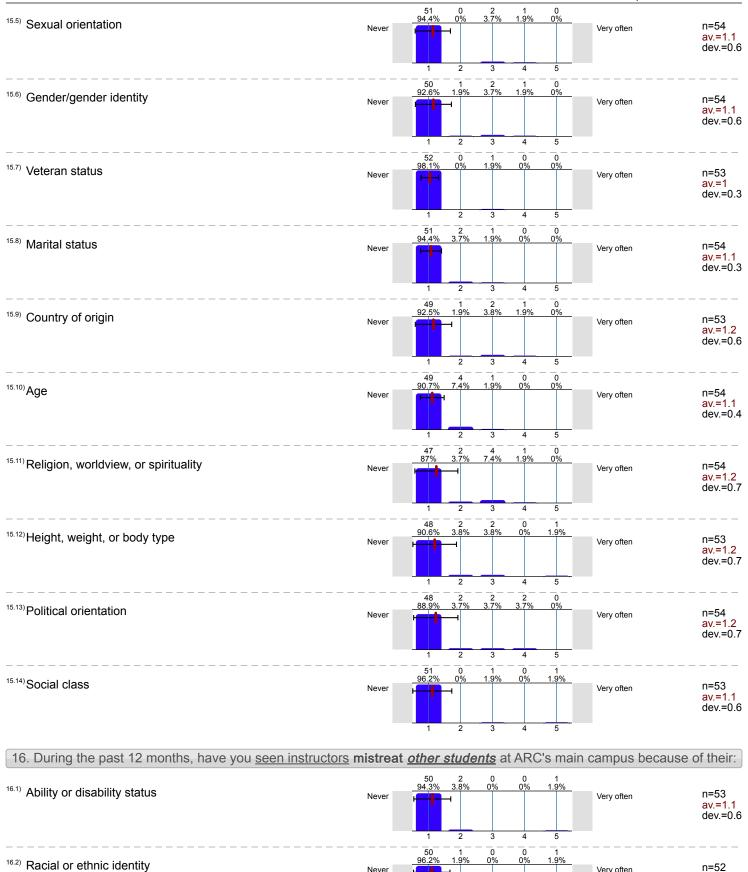
13. During the past 12 months, do you feel **YOU have** been mistreated <u>by your instructors</u> at ARC's main campus because of your:









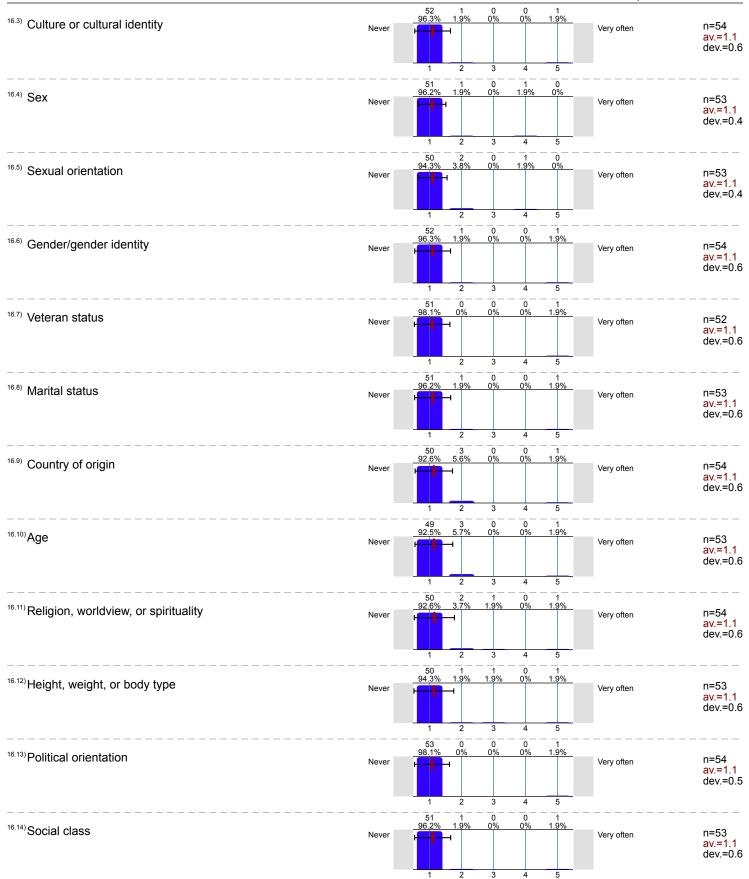


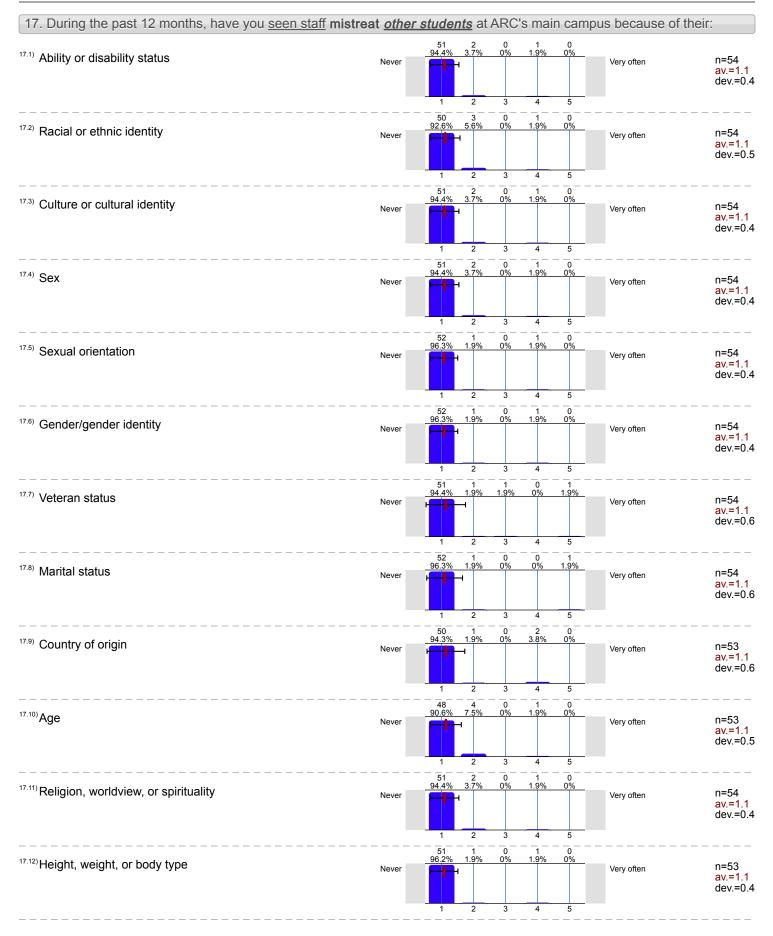
Never

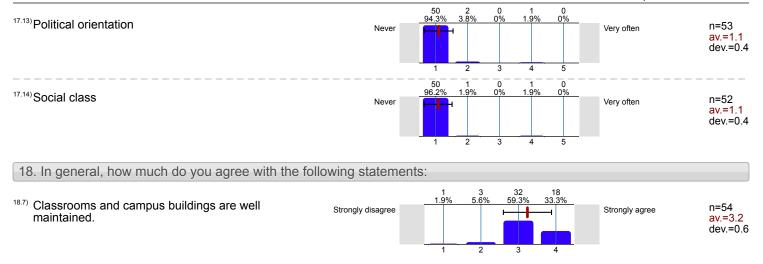
av.=1.1 dev.=0.6

Very often

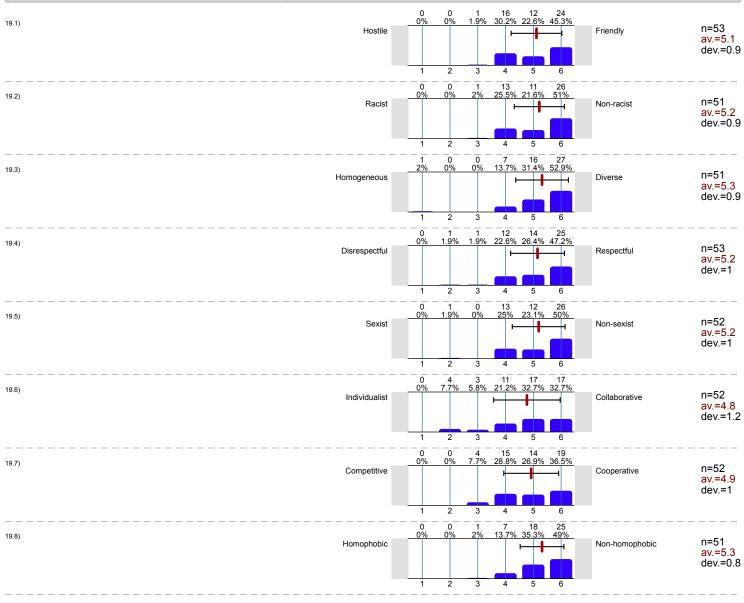
5

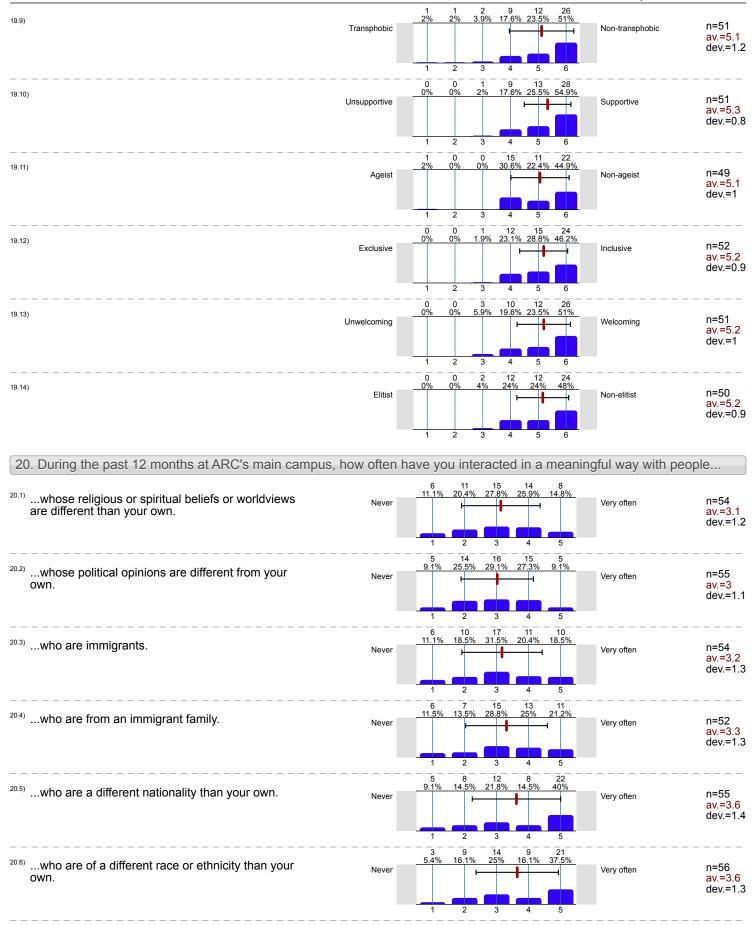







19. Each of the following questions shows a pair of adjectives that are opposite to one another. The six boxes between each pair reflect a range of responses (for example, from a 'Hostile' environment at one end of the range, to a 'Friendly' environment at the other). For each question, mark the one box between each pair of adjectives that best expresses how you feel about ARC's main campus based on your personal experiences:







^{21.5)} make inappropriate comments about your	or someone else's body, appearance, or lo	oks.	
	Yes, in a class setting	8.8%	n=57
	Yes, outside of class	14%	
	No, not at ARC main	73.7%	
^{21.6)} make sexist remarks or jokes about wome	en.		
	Yes, in a class setting	7%	n=57
	Yes, outside of class	8.8%	
	No, not at ARC main	82.5%	
^{21.7)} make sexist remarks or jokes about men.			
	Yes, in a class setting	5.3%	n=57
	Yes, outside of class	8.8%	
	No, not at ARC main	82.5%	
^{21.8)} make negative remarks or jokes about tra	ns women.		
	Yes, in a class setting []	1.8%	n=57
	Yes, outside of class	5.3%	
	No, not at ARC main	87.7%	
^{21.9)} make negative remarks or jokes about tra	ns men.		
	Yes, in a class setting ()	1.8%	n=57
	Yes, outside of class	5.3%	
	No, not at ARC main	87.7%	
^{21.10} tell you about their sexual experiences wh	en you did not want to hear them.		
	· Yes, in a class setting ()	1.8%	n=57
	Yes, outside of class	5.3%	
	No, not at ARC main	87.7%	
^{21.11} repeatedly ask you on dates, to go out, or	to hook up, even after you've said no.		
	Yes, in a class setting	0%	n=57
	Yes, outside of class	7%	
	No, not at ARC main	89.5%	
^{21.12)} Have you had any ARC student(s) repeated text message, social media, or some other of	ly ask you on a date, to go out, or to hook u online communication?	ıp, even after you said no, either	through email,
	Yes, in a class setting	0%	n=57
	Yes, outside of class	5.3%	
	No, not at ARC main	89.5%	



26.1)

Asexual (a person with no sexual feelings or desires)	5.3%	n=57
Bisexual (a person sexually attracted to two genders)	15.8%	
Gay or lesbian (a man who is attracted to other men, or a woman who is attracted to other women)	7%	
Heterosexual or straight (a man who is sexually attracted to women, or a woman who is sexually attracted to men)	75.4%	
Pansexual or fluid (a person who is attracted to multiple gender identities)	8.8%	

27. What is your gender identity (mark all that apply)

26. What is your sexual orientation? (mark all that apply)

Woman (cisgender womana person whose gender identity matches their sex assigned at birth)		50.9% n=57
Man (cisgender mana person whose gender identity matches their sex assigned at birth)		43.9%
Trans woman (a person whose gender identity is female but whose sex assigned at birth is male)	0	3.5%
Trans man (a person whose gender identity is male but whose sex assigned at birth is	0	1.8%
Gender queer/non-binary (someone whose gender identity isn't exclusively female or male)	0	3.5%
Gender non-conforming (a person whose behavior or appearance do not conform to gender expectations)		7%

28.

27.1)

^{28.1)} What is your race/ethnicity? (mark all that apply)

African American	17.5% n=57
Asian	33.3%
Filipino) 100%
Hispanic/Latino	21.1%
Native American	7%
Other Non-White	7%
Pacific Islander	26.3%
White	29.8%

29. With which religions, worldviews or spiritual backgrounds do you identify? (MARK ALL THAT APPLY)

29.1)

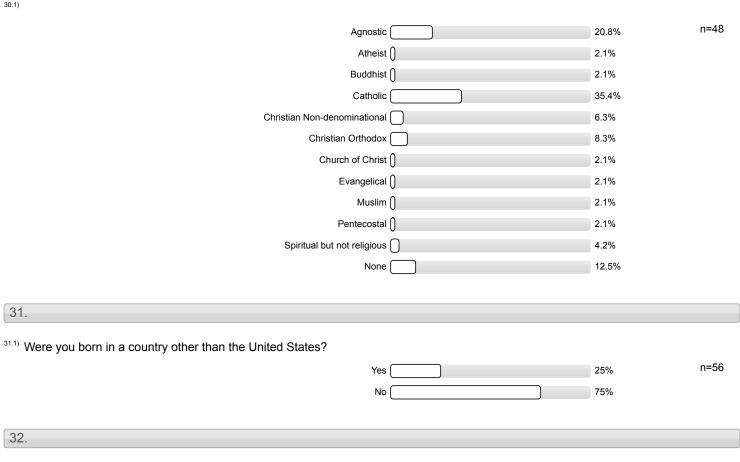
Agnostic	21.1%
Anglican	5.3%
Assemblies of God	3.5%
Atheist	14%
Baha'i 🗍	3.5%
Baptist 🗍	5.3%
Buddhist	7%
Catholic	38.6%
Christian Non-denominational	10.5%
Christian Orthodox	12.3%
Christian Science	3.5%
Church of Christ	12.3%
Confucian ()	1.8%
Episcopalian ()	3.5%
Evangelical	7%
Hindu 🗌	5.3%
Jain ()	3.5%
Jehovah's Witness	5.3%
Jewish ()	3.5%
Latter-day Saints ()	3.5%

n=57

Lutheran ()	3.5%
Methodist ()	3.5%
Muslim	10.5%
Native/Tribal	3.5%
Pentecostal	5.3%
Presbyterian ()	1.8%
Quaker	3.5%
Seventh Day Adventist ()	3.5%
Shamanism 🗍	3.5%
Shinto ()	3.5%
Sikh ()	3.5%
Spiritual but not religious	15.8%
Taoist 🗌	5.3%
UCC/Congregational	3.5%
Unitarian Universalist []	3.5%
Wicca/Pagan	5.3%
None	14%

30. With which one religion, worldview or spiritual background do you most strongly identify? (MARK ONLY ONE)

30.1)



^{32.1)} What is your mother's highest level of education?			
Less than high school		7.1%	n=56
Graduated high school		21.4%	
Some college		30.4%	
Earned a degree (Associate's, Bachelor's, or Graduate degree)		35.7%	
Not sure	0	5.4%	
^{32.2)} What is your father's highest level of education?			
Less than high school		8.9%	n=56
Graduated high school		21.4%	
Some college		21.4%	
Earned a degree (Associate's, Bachelor's, or Graduate degree)		33.9%	
Not sure		14.3%	
^{32.3)} Do you have any of the following types of disabilities? (mark all that a	apply)		
Acquired/traumatic brain injury	0	1.8%	n=57
Attention deficit/hyperactivity disorder		5.3%	
Autism spectrum disorder	Ō	3.5%	
Blind/low vision	0	3.5%	
Deaf/hard of hearing	0	5.3%	
Cognitive or learning disability	0	1.8%	
Chronic illness	0	1.8%	
Intellectual disability	0	1.8%	
Mental health disability		12.3%	
Physical disability that affects walking	0	3.5%	
Physical disability that does not affect walking		5.3%	
Speech/communication condition	0	3.5%	
None		66.7%	
^{32.5)} Are you DACA?			
Yes	0	1.8%	n=56
No		98.2%	
^{32.6)} Are you current or former foster youth?			
Yes	0	1.9%	n=53
No		98.1%	
^{32.7)} Is English your primary language?			
Yes		75.9%	n=54
No		24.1%	


^{32.8)} In the last six months have you been homeless or houseless?			
Yes, I currently am.		0%	n=55
Yes, I was but no longer am.	0	3.6%	
No, I have not been.		96.4%	
$^{\scriptscriptstyle 32.9)}$ In the last six months were you ever hungry but didn't eat because th	ere wasn't enough money for food?		
Yes		14.3%	n=56
No		85.7%	
^{32.10)} Have you ever served in the U.S. Armed Forces, Military Reserves, o	r National Guard?		
Yes, I am currently serving.		0%	n=57
Yes, but I am no longer serving.	0	5.3%	
No, I have not served.		94.7%	
^{32.11} Including this semester, how many semesters have you taken classes			
		20.4%	n=56
One to two Three to four		30.4%	11 00
		39.3%	
Five or more		30.4%	
^{32.12)} What is your age (in years)?			
19 or younger		42.9%	n=56
20 to 24		35.7%	
25 to 34		16.1%	
35 to 54	0	1.8%	
55 or older	0	3.6%	
^{32.13)} During the past 12 months, how satisfied or dissatisfied are you with the overall campus climate/environment that you have experienced at ARC's main campus?	$ \begin{array}{cccccccccccccccccccccccccccccccccccc$	Very satisfied	n=55 av.=3.3 dev.=0.5

Comments Report

6. During the past 12 months at ARC's main campus, do you feel your personal <i>physical</i> safety has	been threatened by:
^{6.4)} Other:	
Care in parking lot	
vore	
N/A	
one student I saw saved me due to past experiences	-
nore	
None	
NA	
Random hoodlums lurking near the campus or library	
NIA	-
none	
8. During the last 12 months at ARC's main campus, do you feel your <i>emotional</i> safety has been the	reatened by:
^{8.4)} Other:	
vone	
N'A	
All the work and somewhat pressure of classes	
NA	•
N/A	•
Nork	

^{17.15)}Please describe any other ways you've <u>seen students, instructors, or staff mistreat other students (for example, because of an accent, hairstyle, clothing, income, etc.)</u>

17. During the past 12 months, have you seen staff mistreat other students at ARC's main campus because of their:



Page 22

NIA

Not I have not.

Age/ Cirade (Non-college Inderkum students coming in , which I understand, shouldn't be but make staff wary of other Inderhum students who do have ARC classes)

Pisbelief of claims of being studen is because of their age,

None

No, I have as Figen an this.

None

22. In campus spaces outside the classroom on ARC's main campus, I feel valued by: ^{22.4)} Other: MA My bio feach is pretty cool. Shoutout to Mike Holmes. W AA Starbucks workers need more training NIA 447-010040 Dalas 40/40 04070060400I 0U/0 None 11/08/2010 Page 12/18 3040700ED43DI AVA NIA 3010700ED10DL0U0 14/00/0010 Daga 10/10 12/16/2020 Page 24

.

3 (109/2010 Dogo 12/18 . N/A

, 11/00/2010, Dama 12/10

·

None

<u>אַר מיים 11/08/2010 סיים 12/18</u> . .

30407005D40D10V/0 44/0020040 Daaa 4 /40

00407005B10BL0K0 4400B0040 Baaa 4040

.

30407006043010100

12m

.

104070 -ED12DI 01/0

1040700CD40DI 0U0

3040700004001 000

26. What is your sexual orientation? (mark all that apply)

^{26.2)} Other

N/A

I don't Know

.

.

1

11/08/0010 Doc . 10/18

11/00/2010 Dags 12/10

.

11/09/2010 0000 12/10

-

11/08/2010 Dago 12/18

44/00/0040 Dage 10/40

11/00/0010 0000 10/10

Page 26

Marked above

N/A

None

5

27. What is your gender identity (mark all that apply)

^{27.2)} Other:

one

^N/A Marked above

NIA

None

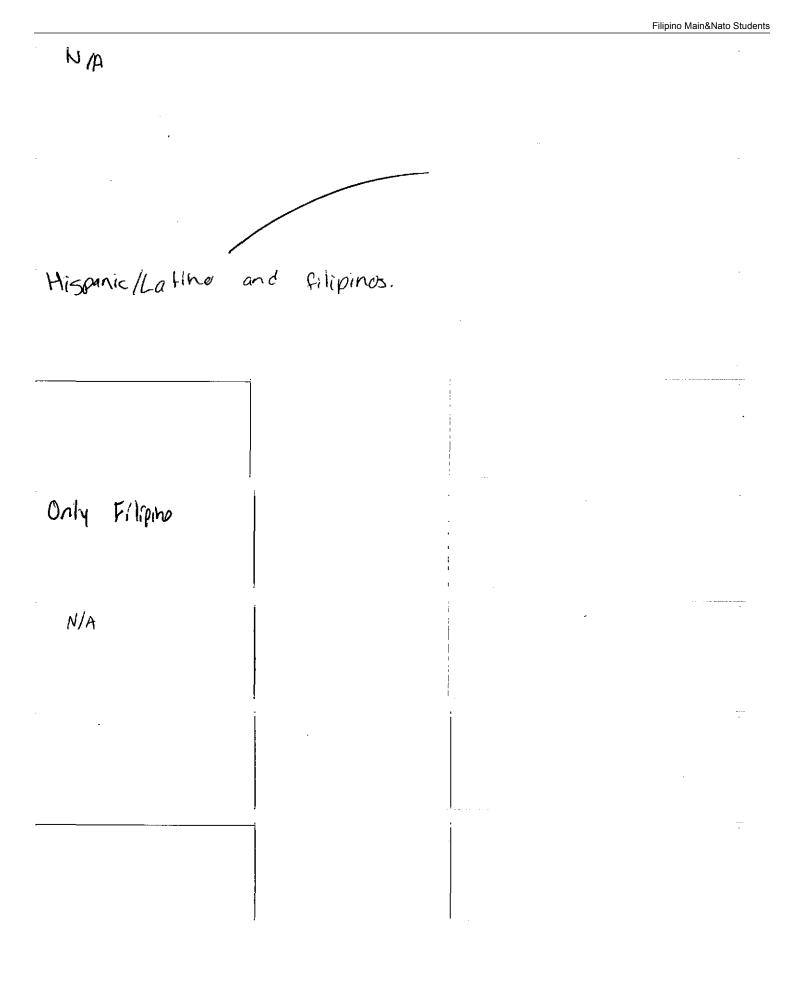
NA

28.

^{28.2)} Aside from how you responded above, please list in the text box below <u>all of the specific races, ethnicities, tribes and cultures with</u> <u>which you **strongly** identify</u> (for example, Jamaican, Columbian, Punjabi, Cherokee, Armenian).

Filipin

Filipino, Native American, Hawairian.



Ilocano

FILIPINO

white culture. Adopted into white trimity.

None

29. With which religions, worldviews or spiritual backgrounds do you identify? (MARK ALL THAT APPLY)


^{29.2)} Other:

A christian

Religion is just a coping mechanism to deal with the crushing pyschological weight of being a conscious, self-aware, living organism.

NA

Used to go to church but I don't much anymore so...



30. With which one religion, worldview or spiritual background do you most strongly identify? (MARK ONLY ONE)

^{30.2)} Other:

A christian

Christian

NA

Marked above

N/A

None

NA

31.

^{31.2)} If you were not born in the United States, please list the country in which you were born:

QLailipplues

Taiwan

Sauli Arabia

Philippines

Nh

r/p			ſ
Philippines			
			-
Philippines			
Mextro			
Born in United States			
Philippines			-
HEREMAN Y			-
Muji 1 Wilter		·	
Philippines			
32.			
^{32.4)} Other disabilities:			
I have depression & an anx I mean it.	tety disorder. NO, I don't	Say "I nate My 1150	" ironically.
needs glasses			
		alan <u>ana ana amin'ny tanàna mandritra dia 1</u> 11 metanya amin'ny tanàna dia kaominina dia kaominina dia kaominina dia	<u> </u>
		and the second state of the se	and the state of the second

None : --

None

