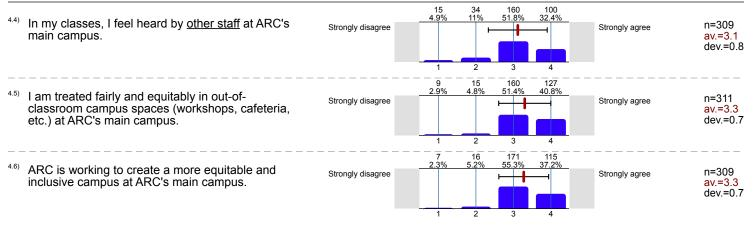
Hisp/Lat Main&Nato Students

### Hisp/Lat Main&Nato Students No. of responses = 319 Survey Results Legend Absolute Frequencies of answers Std. Dev. Mean Relative Frequencies of answers 0 50 0% 50% Question text n=No. of responses Left pole Right pole av.=Mean dev.=Std. Dev. ab.=Abstention 2 3 5 Scale Histogram 3. Considering your experiences at ARC main campus over the past 12 months, please indicate your level of agreement with the following statements: 23 7.8% 16.9% 3.5) I have considered leaving ARC because I felt n=295 Strongly disagree Strongly agree isolated or unwelcomed. av.=1.5 dev.=0.9 ab.=15 4 2 3 85 34 92 33 13.9% 37 34.8% 13.5% <sup>3.16)</sup> I have to work harder than others to be valued n=244 Strongly disagree Strongly agree equally at ARC's main campus. av.=2 dev.=1 ab.=52 2 3 4 10 20 111 142 39.2% 50.2% 3.17) My experiences at ARC's main campus have had n=283 Strongly disagree Strongly agree a positive influence on my academic growth. av.=3.4 dev.=0.8 ab.=30 2 Δ 12 80 8 194 .2% 66% <sup>3.18)</sup> At ARC's main campus, my instructors treat n=294 Strongly disagree Strongly agree people of all genders/gender identities in class av.=3.6 with equal respect. dev.=0.7 ab.=17 2 3 Δ 79 199 11 3 7% 26.7% 67.2% <sup>3.19)</sup> At ARC's main campus, my instructors treat n=296 Strongly disagree Strongly agree students of all racial, ethnic, and cultural av.=3.6 backgrounds with equal respect. dev.=0.7 ab.=16 2 3 4 4. How much do you agree or disagree with the following statements: 12 166 4.1) 1 6% 3.9% 41% 53.5% I am treated fairly and equitably in classrooms and n=310 Strongly disagree Strongly agree 4 classroom settings at ARC's main campus. av.=3.5 dev.=0.7 2 3 4 6 1.9% 21 6.8% 139 145 4.2) 44.7% 46.6% In my classes, I feel heard by my instructors at n=311 Strongly disagree Strongly agree ARC's main campus. av.=3.4 dev.=0.7 2 3 4 30 9.7% 101 9 168 54.5% 32.8% 4.3) In my classes, I feel heard by other students at n=308 Strongly disagree Strongly agree ARC's main campus. av.=3.2 dev.=0.7

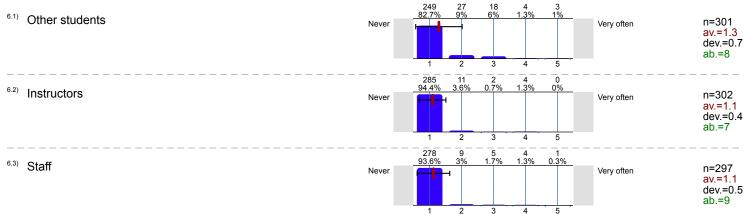
2

3

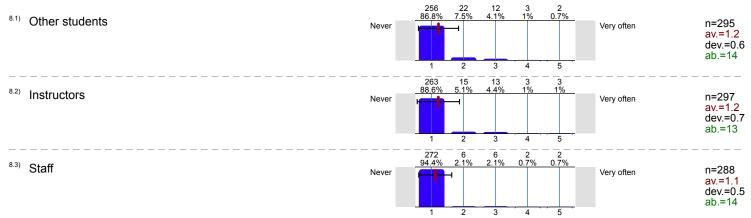
4



# 6. During the past 12 months at ARC's main campus, do you feel your personal *physical* safety has been **threatened** by:



## 8. During the last 12 months at ARC's main campus, do you feel your *emotional* safety has been threatened by:



## 9. During the past 12 months, do you feel you have personally experienced any of the following on ARC's main campus:

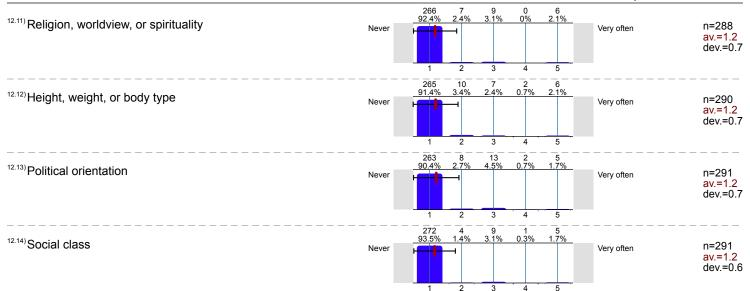
	Yes	9.1%	n=307
	No	90.9%	
<sup>9.2)</sup> Threats of physical violence			
	Yes ()	2.3%	n=309
	No	97.7%	

9.3)	Physical violence			
		Yes 🛛	1%	n=309
		No	99%	
9.4)	Threats of emotional violence			
		Yes	3.9%	n=305
		No	96.1%	
9.5)	Emotional violence			
		Yes	3.9%	n=308
		Νο	96.1%	
9.6)	Sexual harassment			
		Yes	5.3%	n=300
		No	94.7%	
9.7)	Other harassment			
		Yes	4.3%	n=301
		No	95.7%	
9.8)	Sexual assault			
		Yes	1%	n=299
		No	99%	
9.9)	Unwanted sexual advances			
		Yes	4.4%	n=297
		No	95.6%	
9.10)	Verbal threats			
		Yes	4%	n=297
		No	96%	
1	0. During the past 12 months, do you feel you ha	ave <u>personally witnessed</u> any c	f the following on ARC's main ca	impus:
10.1)	Discrimination			
		Yes	13%	n=299
		No [	87%	

<sup>10.2)</sup> Threats of physical violence				
	Yes		4.7%	n=298
	No 🤇		95.3%	
<sup>10.3)</sup> Physical violence				
	Yes ()		1.7%	n=301
	No (		98.3%	
	_			
<sup>10.4)</sup> Threats of emotional violence				
	<b>V</b> 0		0.00/	n=302
	Yes []		3.6%	11 002
	No 🦳		96.4%	
<sup>10.5)</sup> Emotional violence				
	Yes		4.7%	n=301
	No 🤇		95.3%	
<sup>10.6)</sup> Sexual harassment				
	Yes		6%	n=300
	No (		94%	
<sup>10.7)</sup> Other harassment				
	Yes 🗍		5%	n=300
	No		95%	
			90%	
108				
<sup>10.8)</sup> Sexual assault	_			
	Yes		1%	n=300
	No 🤇		99%	
<sup>10.9)</sup> Unwanted sexual advances				
	Yes		6%	n=300
	No		94%	
<sup>10.10)</sup> Verbal threats				
	Yes		6.7%	n=300
	No (		93.3%	
	_			
11. During the past 12 months, have you experienced micro	addreed	sions at ARC's main compus wit	h regard to your	
The burning the past 12 months, have you experienced micro	ayyress		in regard to your	
<sup>11.1)</sup> gender/gender identity	Never	269 13 14 3 4 88.8% 4.3% 4.6% 1% 1.3%	Very often	n=303
				av.=1.2 dev.=0.7
		1 2 3 4 5		

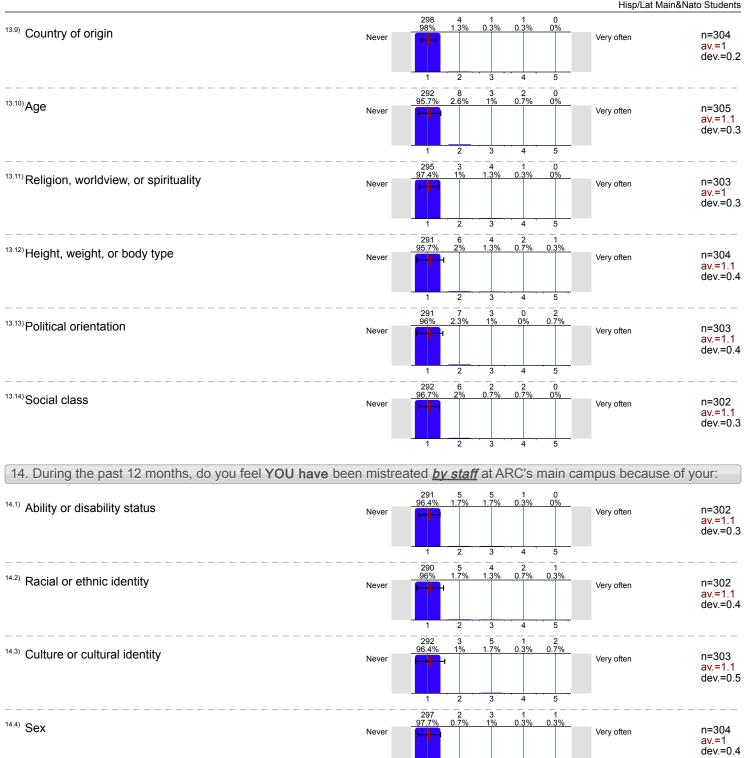
							Hisp/Lat Ma	iin&Nato Students
<sup>11.2)</sup> sexual orientation	Never	269 89.7%	17 5.7%	10 3.3% 3	1 0.3% 4	3 1% 5	Very often	n=300 av.=1.2 dev.=0.6
<sup>1.3)</sup> racial, ethnic, or cultural identity	Never	239 79.4%	32 10.6%	22 7.3%	4 1.3%	4 1.3% 5	Very often	n=301 av.=1.3 dev.=0.8
12. During the past 12 months, do you feel YOU hav of your:	e been mistrea	ated <u>by</u>	othe	<u>r stuc</u>	<u>lents</u>	at ARC	C's main campu	s because
<sup>2.1)</sup> Ability or disability status	Never	284 94.7%	8 2.7% 	2 0.7%	2 0.7%	4 1.3% 5	Very often	n=300 av.=1.1 dev.=0.6
<sup>2.2)</sup> Racial or ethnic identity	Never	272 90.7%	10 3.3%	11 3.7%	4 3 1%	5 4 1.3%	Very often	n=300 av.=1.2 dev.=0.7
<sup>2.3)</sup> Culture or cultural identity	Never	1 273 90.1%	2 13 4.3%	3 10 3.3%	4 	5 4 1.3% 5	Very often	n=303 av.=1.2 dev.=0.7
<sup>2.4)</sup> Sex	Never	286 95%	2 6 2% H	3	- <u>2</u> 0.7% 		Very often	n=301 av.=1.1 dev.=0.5
<sup>2.5)</sup> Sexual orientation	Never	283 94%	13 4.3%	0.7%	1 0.3%	2 0.7% 5	Very often	n=301 av.=1.1 dev.=0.4
<sup>2.6)</sup> Gender/gender identity	Never	283 94.6%	7 2.3% H	4 1.3%	2 0.7%	3 1% 5	Very often	n=299 av.=1.1 dev.=0.5
<sup>2.7)</sup> Veteran status	Never	285 97.9%	2	3 1%	 0% 4	2 0.7% 5	Very often	n=291 av.=1.1 dev.=0.4
<sup>2.8)</sup> Marital status	Never	283 96.9%	3 1%	4	0.3%	1 0.3%	Very often	n=292 av.=1.1 dev.=0.4
<sup>2.9)</sup> Country of origin	Never	273 93.5%	2 7 2.4% 	3 6 2.1%	4 	5 	Very often	n=292 av.=1.1 dev.=0.6
<sup>2.10)</sup> Age	Never	266 91.7%	10 3.4%	2.8%	3 1%	- <u>-</u>	Very often	n=290 av.=1.2 dev.=0.6

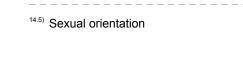
12/16/2020



13. During the past 12 months, do you feel **YOU have** been mistreated **by your instructors** at ARC's main campus because of your:

<sup>13.1)</sup> Ability or disability status	Never	289 95.4%	8 2.6%	20.7%	3 1%	1 0.3%	Very often	n=303 av.=1.1 dev.=0.4
<sup>13.2)</sup> Racial or ethnic identity	Never	1 289 95.4%	2 4 1.3%				Very often	n=303 av.=1.1 dev.=0.4
<sup>13.3)</sup> Culture or cultural identity	Never		2 5 1.7%	3 5 1.7%	4	50	Very often	n=303 av.=1.1 dev.=0.4
<sup>13.4)</sup> Sex	Never	1 293 96.7%	2 8 2.6%			5 0 0%	Very often	n=303 av.=1 dev.=0.3
<sup>13.5)</sup> Sexual orientation	Never	1 296 97.4%	2 6 2%	3	4	5 0%	Very often	n=304 av.=1 dev.=0.2
<sup>13.6)</sup> Gender/gender identity	Never		2 2 0.7%	3	4	5	Very often	n=305 av.=1 dev.=0.3
<sup>13.7)</sup> Veteran status	Never		2 2 0.7%	3	4	25 0 0%	Very often	n=303 av.=1 dev.=0.2
<sup>13.8)</sup> Marital status	Never	1 296 77%	2 	3 2 0.7%	4 2 0.7%	5 0 0%	Very often	n=303 av.=1 dev.=0.3





<sup>14.6)</sup> Gender/gender identity

12/16/2020



Never

Never

n=302

av.=1 dev.=0.2

n=303

av.=1 dev.=0.3

5

0 0%

0.3%

5

Very often

Very often

3

0.3%

3

1 0.3%

299 99%

298 98.3%

0.3%


2

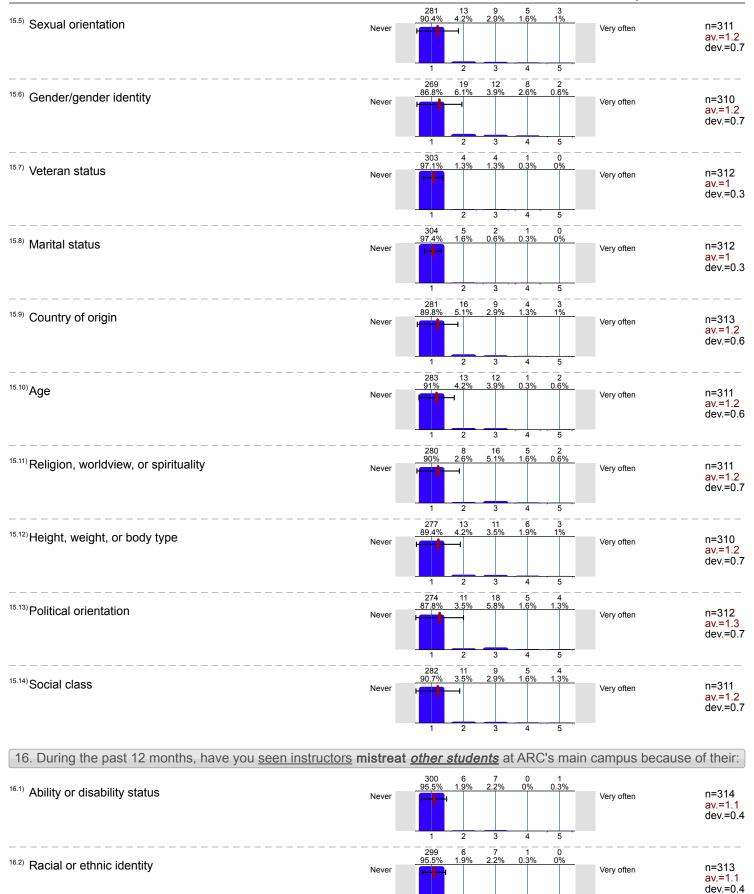
2 0.7%

4


0.3%

0.3%

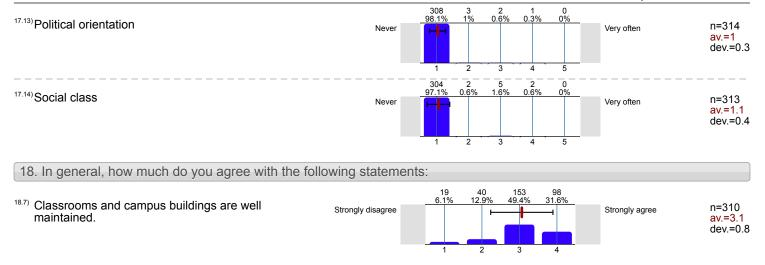




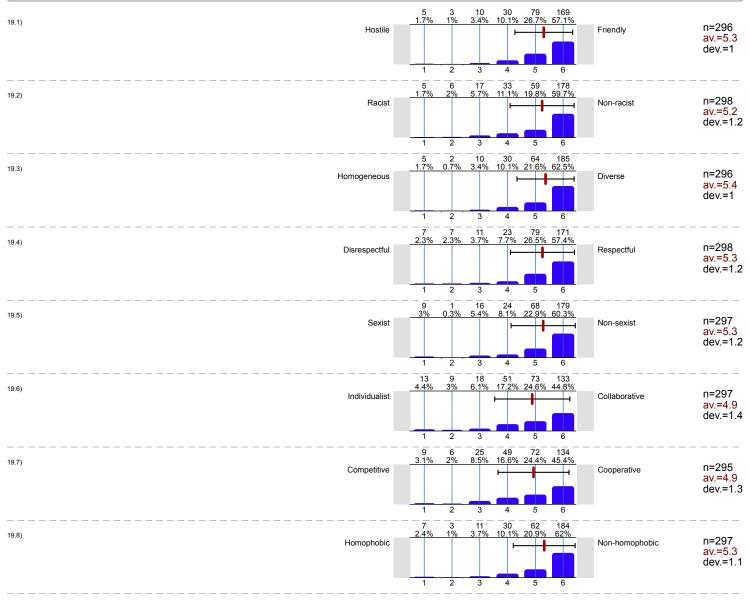
5

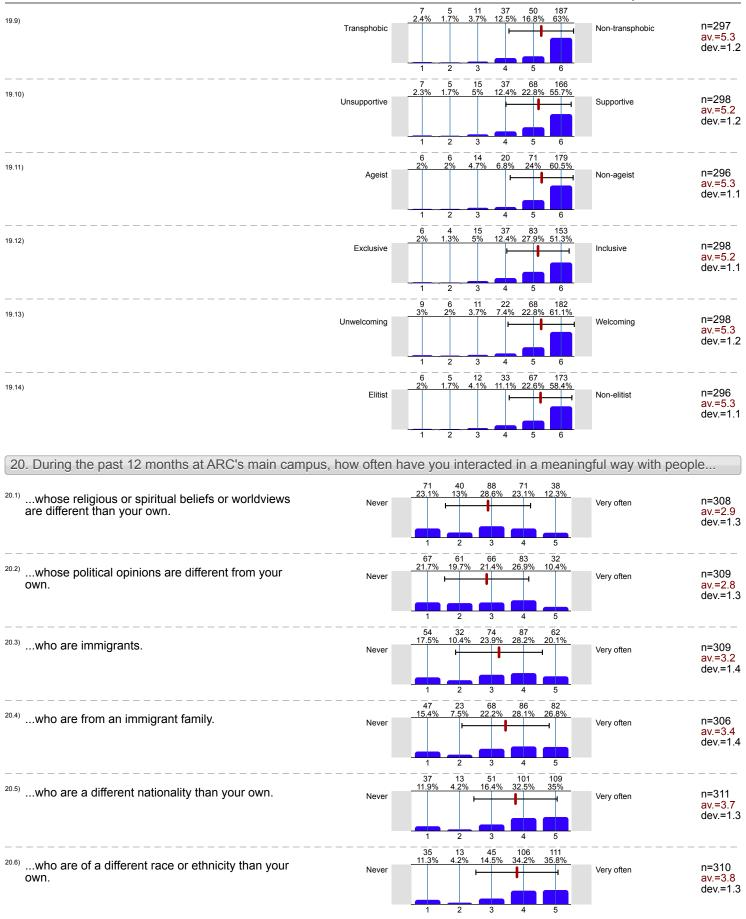


17. During the past 12 months, have you seen staff	mistreat other	studer	n <u>ts</u> at	ARC'	s mai	n cam	pus because of	their:
<sup>17.1)</sup> Ability or disability status	Never	299 96.1%	4 1.3%	6 1.9%	2 0.6%	0 0% 5	Very often	n=311 av.=1.1 dev.=0.4
<sup>17.2)</sup> Racial or ethnic identity	Never	301 96.2%	2 5 1.6%		4	- 0 0% - 0% - 0% - 0%	Very often	n=313 av.=1.1 dev.=0.4
<sup>17.3)</sup> Culture or cultural identity	Never	- <u>301</u> 95.9%	2 5 1.6%	3 5 1.6% 3	4 3 1%	- <u>0</u> 0% 	Very often	n=314 av.=1.1 dev.=0.4
<sup>17.4)</sup> Sex	Never	303 96.8%	3 1%	3 1%	4 1.3%	0	Very often	n=313 av.=1.1 dev.=0.4
<sup>17.5)</sup> Sexual orientation	Never	1	2 4 1.3%	3	4	50	Very often	n=314 av.=1 dev.=0.3
<sup>17.6)</sup> Gender/gender identity	Never	1 307 97.5%	2 5 1.6%	3	4	5 0 0%	Very often	n=315 av.=1 dev.=0.3
<sup>17.7)</sup> Veteran status	Never		2 	3	4 1 0.3%	5 0 0%	Very often	n=315 av.=1 dev.=0.2
<sup>17.8)</sup> Marital status	Never		2 	3 	4 1 0.3%	5  0%	Very often	n=315 av.=1 dev.=0.2
<sup>17.9)</sup> Country of origin	Never	1 306 97.8%	2 3 	3 2 0.6%	4 2 	5 0 0%	Very often	n=313 av.=1 dev.=0.3
<sup>17.10)</sup> Age	Never	1 303 96.5%	251.6%	3 	4	5 0 0%	Very often	n=314 av.=1.1 dev.=0.4
<sup>17.11)</sup> Religion, worldview, or spirituality	Never	1 302 96.2%	2 6 1.9%	3	4	5	Very often	n=314 av.=1.1 dev.=0.3
<sup>17.12)</sup> Height, weight, or body type	Never	1 306 97.5%	2 4 1.3%	3	4 2 0.6%	5 0 0%	Very often	n=314 av.=1 dev.=0.3



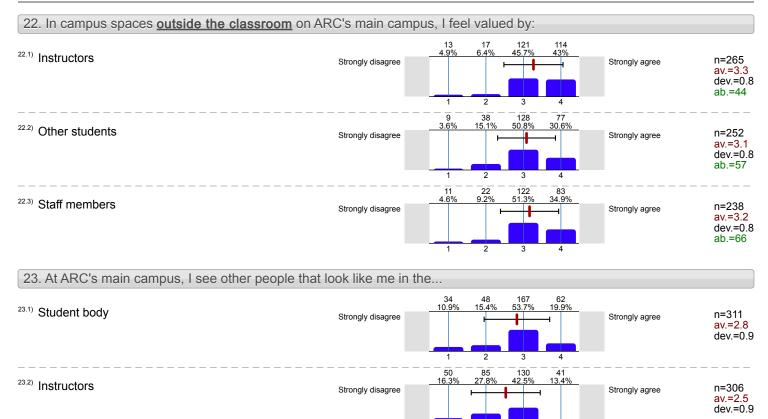
19. Each of the following questions shows a pair of adjectives that are opposite to one another. The six boxes between each pair reflect a range of responses (for example, from a 'Hostile' environment at one end of the range, to a 'Friendly' environment at the other). For each question, mark the one box between each pair of adjectives that best expresses how you feel about ARC's main campus based on your personal experiences:





	307 :=3.3 :v.=1.3
av	310 . <mark>=3.3</mark> v.=1.3
disabilities.	312 := <mark>2.9</mark> :v.=1.3
disabilities that are not readily apparent.	311 :=2.8 :v.=1.3
21. During the past 12 months at ARC's main campus, have you heard anyone (mark all that apply)	
	316
Yes, in a class setting 2.8% N= Yes, outside of class 8.5%	
No, not at ARC main 88.3%	
<sup>21.2)</sup> say sexual things to you or try to talk about sexual matters when you didn't want to.	
	316
Yes, outside of class 7.3%	
No, not at ARC main 88%	
<sup>21.3)</sup> make crude or offensive remarks or jokes about people who identify as LGBTQ+ (lesbian, gay, bisexual, trans, queer, +).	
Yes, in a class setting 4.7%	316
Yes, outside of class 10.1%	
No, not at ARC main 85.4%	
<sup>21.4)</sup> suggest or imply in your presence that women don't have the same intellectual abilities that men do.	
Yes, in a class setting 5.4% n=	316
Yes, outside of class 9.2%	
No, not at ARC main 85.1%	

<sup>21.5)</sup> make inappropriate comments about your of	or someone else's body, appearance, or	looks.	
	Yes, in a class setting	6.6%	n=316
	Yes, outside of class	13.9%	
	No, not at ARC main	78.2%	
<sup>21.6)</sup> make sexist remarks or jokes about womer			
	Yes, in a class setting	6.3%	n=316
	Yes, outside of class	10.1%	
	No, not at ARC main	84.2%	
<sup>21.7</sup> )make sexist remarks or jokes about men.			
	Yes, in a class setting	3.8%	n=316
	Yes, outside of class	9.5%	
	No, not at ARC main	86.7%	
<sup>21.8)</sup> make negative remarks or jokes about tran			
	Yes, in a class setting ()	2.8%	n=316
	Yes, outside of class	5.7%	
	No, not at ARC main	90.2%	
<sup>21.9)</sup> make negative remarks or jokes about tran	s men.		
	Yes, in a class setting ()	2.8%	n=316
	Yes, outside of class	5.4%	
	No, not at ARC main	90.2%	
<sup>21.10</sup> tell you about their sexual experiences whe	n you did not want to hear them.		
	Yes, in a class setting []	3.5%	n=316
	Yes, outside of class	7.6%	
	No, not at ARC main	87.3%	
<sup>21.11</sup> repeatedly ask you on dates, to go out, or t	o hook up, even after you've said no.		
	Yes, in a class setting ()	2.5%	n=316
	Yes, outside of class	4.4%	
	No, not at ARC main	93%	
<sup>21.12)</sup> Have you had any ARC student(s) repeatedly text message, social media, or some other or	v ask you on a date, to go out, or to hook nline communication?	up, even after you said no, either th	rough email,
	Yes, in a class setting []	2.5%	n=316
	Yes, outside of class ()	3.8%	
	No, not at ARC main	93%	
		—	

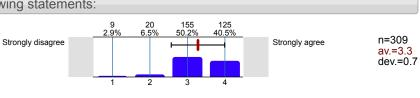


Strongly disagree

23.3)	Staff
-------	-------

24 In general	how much do	vou ogroo wit	h tha fallowing	atatamanta:	
24. In general,	now much do	you agree wit	n the following	statements.	

<sup>24.6)</sup> College employees accept me for who I am.



4

42

13.7%

Strongly agree

2

92 30.1%

45

14.7%

3

127

41.5%

26. What is your sexual orientation? (mark all that apply)

26.1)

Asexual (a person with no sexual feelings or desires)	0	2.2%	n=316
Bisexual (a person sexually attracted to two genders)		10.8%	
Gay or lesbian (a man who is attracted to other men, or a woman who is attracted to other women)	0	4.4%	
Heterosexual or straight (a man who is sexually attracted to women, or a woman who is sexually attracted to men)		79.1%	
Pansexual or fluid (a person who is attracted to multiple gender identities)	0	3.5%	

27. What is your gender identity (mark all that apply)

n=306

av.=2.5 dev.=0.9

Woman (cisgender womana person whose gender identity matches their sex assigned at birth)		55.1% n=316
Man (cisgender mana person whose gender identity matches their sex assigned at birth)		39.9%
Trans woman (a person whose gender identity is female but whose sex assigned at birth is male)	Ι	0.3%
Trans man (a person whose gender identity is male but whose sex assigned at birth is	Ι	0.3%
Gender queer/non-binary (someone whose gender identity isn't exclusively female or male)	0	1.6%
Gender non-conforming (a person whose behavior or appearance do not conform to gender expectations)	0	1.6%

28.

27.1)

## <sup>28.1)</sup> What is your race/ethnicity? (mark all that apply)

African American	7.5% n=319
Asian	3.8%
Filipino 🗍	3.8%
Hispanic/Latino	100%
Native American	6.3%
Other Non-White ()	2.5%
Pacific Islander ()	1.9%
White	19.1%

## 29. With which religions, worldviews or spiritual backgrounds do you identify? (MARK ALL THAT APPLY)

29.1)

Agnostic	7.8%
Anglican []	1.3%
Assemblies of God ()	1.6%
Atheist	6.9%
Baha'i 🛽	0.9%
Baptist ()	2.8%
Buddhist ()	2.8%
Catholic	48.9%
Christian Non-denominational	9.7%
Christian Orthodox	5.6%
Christian Science []	1.3%
Church of Christ	5%
Confucian 📗	0.6%
Episcopalian 🛛	0.9%
Evangelical	2.8%
Hindu ()	1.6%
- Jain ()	1.6%
Jehovah's Witness ()	2.5%
Jewish [	1.3%
Latter-day Saints ()	1.6%

n=319

Lutheran ()	2.2%
Methodist 🛛	0.9%
Muslim ()	2.8%
Native/Tribal ()	2.2%
Pentecostal ()	3.4%
Presbyterian 🛛	0.9%
Quaker 🛛	0.9%
Seventh Day Adventist ()	1.6%
Shamanism 🛛	1.3%
Shinto [	0.9%
Sikh ()	1.6%
Spiritual but not religious	7.2%
Taoist 🛛	0.9%
UCC/Congregational	0.9%
Unitarian Universalist 🛛	0.9%
Wicca/Pagan ()	2.2%
None	18.8%

30. With which one religion, worldview or spiritual background do you most strongly identify? (MARK ONLY ONE)

30.1)

Agnostic	6.1%
Atheist []	3.2%
Baptist ]	0.7%
Catholic	49.5%
Christian Non-denominational	6.1%
Christian Orthodox []	2.5%
Church of Christ 🛽	0.7%
Evangelical ]	1.1%
Hindu	0.4%
Jehovah's Witness []	1.1%
Latter-day Saints	0.4%
Lutheran 🛽	0.7%
Native/Tribal	0.4%
Pentecostal ()	2.5%
Presbyterian	0.4%
Seventh Day Adventist 📗	0.7%
Sikh	0.4%
Spiritual but not religious []	3.2%
Wicca/Pagan 📗	0.7%
None	19.4%

n=279

31.		
<sup>31.1)</sup> Were you born in a country other than the United States?		
Yes	24.1%	n=311
No	75.9%	
32.		
<sup>32.1)</sup> What is your mother's highest level of education?		
Less than high school	31%	n=303
Graduated high school	23.8%	
Some college	20.8%	
Earned a degree (Associate's, Bachelor's, or Graduate degree)	19.5%	
Not sure	5%	
<sup>32.2)</sup> What is your father's highest level of education?		
Less than high school	32.3%	n=310
Graduated high school	28.1%	
Some college	14.5%	
Earned a degree (Associate's, Bachelor's, or Graduate degree)	) 12.9%	
Not sure	12.3%	
$^{\scriptscriptstyle 32.3)}$ Do you have any of the following types of disabilities? (mark all that apply)	)	
Acquired/traumatic brain injury 🛽	0.9%	n=319
Attention deficit/hyperactivity disorder	6.9%	
Autism spectrum disorder ()	2.2%	
Blind/low vision	6%	
Deaf/hard of hearing ()	2.8%	
Cognitive or learning disability	2.8%	
Chronic illness ()	1.9%	
Intellectual disability	1.3%	
Mental health disability	6.6%	
Physical disability that affects walking []	1.9%	
Physical disability that does not affect walking	1.3%	
Speech/communication condition	0.6%	
None	71.5%	
<sup>32.5)</sup> Are you DACA?		
Yes	6.1%	n=314
No	93.9%	

<sup>32.6)</sup> Are you current or former foster youth?			
Yes	0	2.3%	n=310
No	÷	97.7%	
<sup>32.7)</sup> Is English your primary language?			
Yes		65.2%	n=302
Νο		34.8%	
<sup>32.8)</sup> In the last six months have you been homeless or houseless?			
Yes, I currently am.		0%	n=310
Yes, I was but no longer am.	0	4.8%	
No, I have not been.		95.2%	
<sup>32.9)</sup> In the last six months were you ever hungry but didn't eat because th			n=309
Yes		11.7%	11-309
No		88.3%	
<sup>32.10</sup> Have you ever served in the U.S. Armed Forces, Military Reserves, o	n National Guard?		
Yes, I am currently serving.		1%	n=309
Yes, but I am no longer serving.	-		
No, I have not served.	8	5.2% 93.9%	
NO, I have not served.		93.9%	
<sup>32.11</sup> Including this semester, how many semesters have you taken classe	s at ARC's main campus?		
One to two		31.8%	n=308
Three to four		35.7%	
Five or more		32.5%	
<sup>32.12)</sup> What is your age (in years)?			
19 or younger		35.3%	n=312
20 to 24		39.7%	
25 to 34		18.9%	
35 to 54	$\bigcirc$	5.4%	
55 or older	I	0.6%	
	3 24 177 103 1% 7.8% 57.7% 33.6%		
<sup>32.13)</sup> During the past 12 months, how satisfied or Very dissatisfied dissatisfied are you with the overall campus	<u>1% 7.8% 57.7% 33.6%</u>	Very satisfied	n=307 av.=3.2
climate/environment that you have experienced at			dev.=0.6
ARC's main campus?	1 2 3 4		

# **Comments Report**

6. During the past 12 months at ARC's main campus, do you feel your personal <i>physical</i> safety has been <b>thre</b>	atened by:
6.4) Other:	
people thuind to get signature	-
No	
N 14	-
NIA	
n/a	-
NA	
twikens	-
Keligious organizations at night	
Car thet / DYPARTINS	-
None	
n/a	
MON .	-
NIR	-
None	
N/A	
Only when we get police notions about strangers that are honger.	-
vore	
Transients in creek	
tent in hatmal onen	-
nore	
NLA	-
None	

# N/A

8. During the last 12 months at ARC's main campus, do you feel your <i>emotional</i> safety has been threate	ned by:
<sup>8.4)</sup> Other:	
deople asking for signatures	
NA	-
NIA	
N/A	-
Ma	
NA	
Nore	
	·······
I none,	مر من العقوم العقوم العام الع
	а. – на алектије, 1. – ро ————————————————————————————————————
N/A	
ione	-
hite Situations / nothing to do in ARL.	-
NIN	Ë
Nore	
hone	-
N/A	

17. During the past 12 months, have you seen staff mistreat other students at ARC's main campus because of their:

<sup>17.15)</sup>Please describe any other ways you've <u>seen students, instructors, or staff mistreat other students (for example, because of an accent, hairstyle, clothing, income, etc.)</u>

NA

NB

noned

NA

I have seen my Netomes campos teacher misuse his time focusing on the loud high school students, taking time from the adults who have paid to be there. High school students are oddly triggering is <u>VERYRUPE</u> to their out

## None.

# n/A

. .


•

## Never

N/A

# NO

NIA



NA

12/16/2020

Page 24

MA

NIA

N/A

NA

NA

· Campus police called a student w/ inapropriate language due to personal relationship w/ other student.

N/A.

W/A

none that i've seen.

Clothing style, religious and political views

None

I have not seen this.

n/A

Nft

no

## I haven't seen hone.

NIA

N/a

m

nja. My none Jeff.

None!


F seen a staff person mistreating a person who didn't Know many Things.

never

# I have not seen that.

# none

I vever been see that from woone.



NA

he one wants to be partners with the old people also, people got exasperated easily with them

NA.

None

NO.

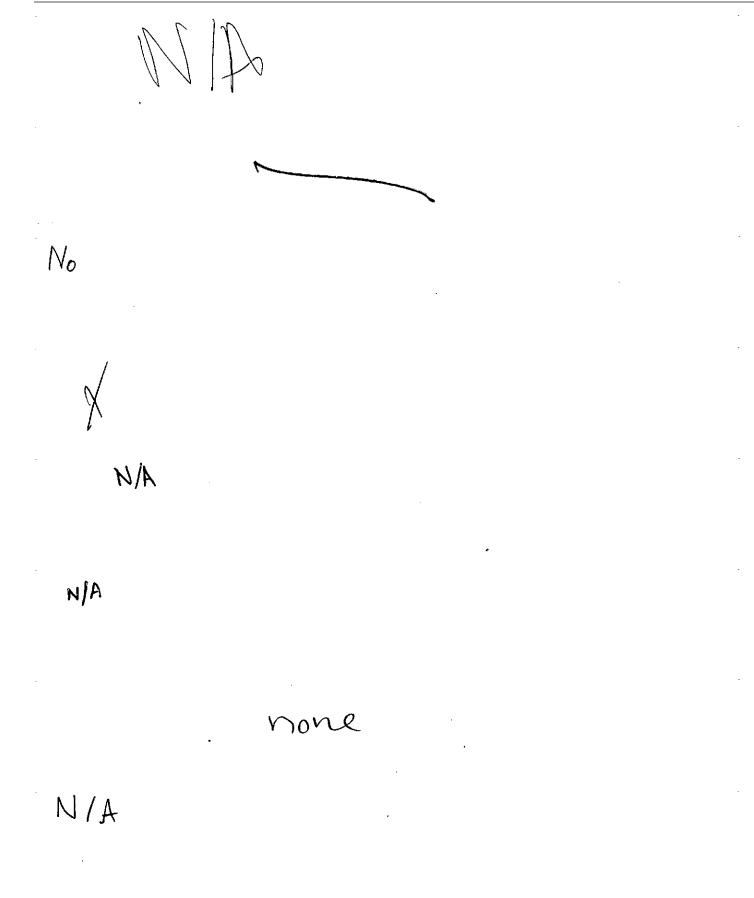
Not I have not.

NIA

caca students due & their young appearance.

AIU

VONE



12/16/2020

Page 30

## 22. In campus spaces outside the classroom on ARC's main campus, I feel valued by:


<sup>22.4)</sup> Other:

NA,

NA

no entiendo

pore



# N/A N/07

None

NA

none.

NIK

N/A

12/16/2020

**Class Climate Evaluation** 

Page 32

Strongly agree

Starbucks weekers need muretraining

## - 01/0 100504001 01/0

. .

## 1.40700004001000

## 1.40700604001.000

## 

1010700501001 00/0

ţ ł ł

.

14/00/0010 0000 40/40

117 00010 Dava 19/10

11/02/0010 Dogo 10/12

## 11/08/2010 Doco 12/18

11/02/2010 Dave 12/19

.

•

.

.

•

## 1040700ED40DL0U0

## 2010700601201 000

.

## 1040700501000 000

•

## 20407 0004001010

.

## 

· .

## •

3040700CD40DL 3/0

## 1040700504001 01/0

٥

## 1-4070 -ED40DLOV/0

44/00/0010 0000 10/10 .

## 14/00/9 HO Down 10/40

## 11/08/2010 Page 12/18

## 44/00/2040 Dage 42/40

11/00/0010 0000 10/10 • •

## 44/00/0040 Bass 40/40

## 14/09/0010 Dana 10/19

٠

11/08/2010 Bass 12/10

11/08/0010 Doon 10/18

11/09/0010 0000 10/19

44/00/0040 0--- 40/40

44100 3040 0--- 40140

## 10+0700ED40DL0V0

## 104070 .004001 000

.

## 1.40700504001.000

.

## 3040700004001017

## 10407 ACD4001 AVA

.

## 104070020400101/0

## 3040700504001 00/0

.

3040700EB49DI 000

.

•

.

# NIA

.

.

11/02/2010 Dog . 12/12

. .

## 11/00/0010 Daga 10/40

.

## 11/09/2010 Doco 12/19

. .

11/00/0010 Dees 19/10

## 5646 -00ED40DI 0U0

## 

.

## 30407 -0ED1001000

10402-020400-000

.

## 104070050400L0V0

## 1040300504001 0.00

## 10407 .0C0400I 01/0

-----

12/16/2020

Class Climate Evaluation

11/08/2018 Dana 12/18

.

## 44100/0040 1 ---- 40140

11/08/2010 Do to 12/18

## .

11/00/0010 Daga 10/10

## 11/08/0018 Dann 10/18

## 44/00/0040 0--- 40/40

## 11/00/2010 Daga 11/10

## 

.

.

### 0040700504001 000

## 1040700CD40DL0V/0

- 487895949DL0V0

## 1040700ED40DL0V/0 1

. .

## 10407006012DI M/N

. .

## 1040700CD40DI 0V/0

. . .

## 11/00/0010 Dana 10/10

. .

## 11/00/0010 Dage 10/10

## 14100/0040 Dage 40/40

.

## 11/09/2010 Doco 12/19

## 11/08/2010 Doon 12/18

## 11/08/2010 Pana 12/18

.

## 11/02/2010 Page 12/12

.

## 11/00/0010 Dana 10/10

.

- •

## 2010700501001 0010

## 0403 0004001 0V0

1 40700204001 010

-----

## ------

.

## 

## -----

## 2040-200504001-0340

## 11/00/0010 0--- 10/10

-•

## 11/09/2010 Doon 12/19

## 11/09/2010 0000 12/19

٠

## 11/09/0010 Dogo 10/19

٩ .

·

## 11/09/0010 Dags 10/19

## 11/08/2010 Dage 12/18

## 14/00/0010 Daga 40/40

## 44/001-040 D--- 40/40

.

## 104070 -ED1001 01/0

## ----

## 3040700504901.007

. .

## -----

### 304070050400I M/A

. .

## 3010700¢D1301 0\/0

• . ٠ .

### 1040700604001 01/0

11/09/0010 Doon 11/10

.

### 44/08/0040 0--- 40/48

.

11/08/2010 Do to 12/19

### 11/08/2010 Dags 12/18

## 11/00/0010 0000 10/10

## 11/09/2010 Den . 12/19

### 11/08/2010 Proc 12/18

-

11/00/0010 Dana 10/10

### 11/09/0010 Daga 19/19

### 11/09/0010 Does 10/19

11/00/00/10 Dama 10/40

## 26. What is your sexual orientation? (mark all that apply)

<sup>26.2)</sup> Other

1.40700604001000

N/A

1040700ED40DF01/0

10407 JOED 4100 010

NA none o

JA

٥

tengo miedo N/A

# NIF

None.

None

Non-Izbeling

N/A

None Straight Choose not to mover WHY is this EVEN A Question [1] NA Straight /

This matters because? You're a schull not a dating site. N/A

27. What is your gender identity (mark all that apply)

<sup>27.2)</sup> Other:

NA

Ø

N 10

NIA

# a MA

hine.

Nore

N/A

NON Fag Choose not to enswer

hamburghini Aventador LP700

? A girl is a girl! A boy is a boy! Am I wrong? N/A

28.

<sup>28.2)</sup> Aside from how you responded above, please list in the text box below all of the specific races, ethnicities, tribes and cultures with which you strongly identify (for example, Jamaican, Columbian, Punjabi, Cherokee, Armenian).

Mexican Mexican American Onicana

American

N/A

Mexican

Guatemalan-American

Mexican

Jewish/Israel: Austrian

Mexican - American

Mexican.

Besides Hispanic/Latino Mexican/American), I'm also the other half of Portuguese (Publican) because of may grandpa's side of the family.

Puerto Rico Mexico

h/A

Mexican, Salvadoran, Honduran

Chilson, white

Mexican, Spanish', French

· ····

.

## Mexican + Lao

Mexican 1 I t l A 484 A 4884 . . ı f mexican . . ..... Mexocan latino / Hispanic

## latino mexican

Mexican, Mexica/Aztec

Mexican

Everyone

layan /V

N/A

## Cuban

Mexican | Black

Azter

## Guatemalan

Mexican, Italian, Natire American, African-American

Mexican - American

Mexican, American

amofican

Mexican

Black white spanish French, German.

## Puerto Rican, Taino

Panimanian

Irish, Mexican, Spanish

Portuquest, European American

Mettican American

## Mexican American

.

## Mexican-American

Hispanic/White

Salva dore Tra

Hispanic

Mustly white with a mixture of Native American and Mexican blood.

N/A

Merican American

Mexican

## PERUMAN

Mexican

Mexican / Mystizo

Mexican

Mexican Hewron Julo Ricon

Apache & Pascua Yaqui, Mexican American (chicano)

Bahamian Hautian American Mexicu m Honduras Earth I have double nationality In Latine and european. Hispanic/Latine and filipinos. JA Mexican - America

Pomo

Chicano

mexican American.

N/A

Page 52

Mexicon

## Mexican

nja

Mexican-American Latina Chicana

I look white.

Mexican

29. With which religions, worldviews or spiritual backgrounds do you identify? (MARK ALL THAT APPLY)

<sup>29.2)</sup> Other:

Nateralist

IFA

Christian (believes in God)

NA Cathlibc ł Apostolic NH 1 NIA NA N/A I just believe in God. christian I'm just a regular Christian Romm cuthIFC Christian COLLO

Church of Jesus Christ of Latter Day Saints spiritually agnostic with a mixture of satanism and Buddhism. N/A

## Christian Pentacostal

I'm kind of in the middle

Pandforcan Bruna

Sindawal Christian NA

I don't know

## christian

resus is Low n/a

N/A

30. With which one religion, worldview or spiritual background do you most strongly identify? (MARK ONLY ONE)

<sup>30.2)</sup> Other:

Naternalist

Catholic / Christian

IM.

Sience

NA

Christian

N/A



Christian

christian ...

(Wurch of Jesus Christ of Latter Day Saints

N/A

Christian Pentacostall

I can't choose one over another

Pan Harran

# Christian MA

I Don't know

Christian

n/a

# N/A

31.

<sup>31.2)</sup> If you were not born in the United States, please list the country in which you were born:

Mexico Philippines

TINCPY

Mexild

CARANNANA IN

Mexi(0

Mexico

Mexico

Mexico

Mexico.

mexico

Peru	
Mexill	)
n./A	
Mexico	
Mixied	
El Salvador	
Cuba	
CaEP HONY	
	NA
Colombia	
Mexico	
Mexico	
Mexi co	
Mexico	
Mexico	
Mexico	
NIA	
Mexico	
Colombia	
Mexico	
Mexico	
sacramento	
MEXICO	
Mexico	
•	R <u>a</u>

Page 58

Mexico		
Wexico		•
Mexico	·	
Midalao Mt	exico	-
Republica Her	xicana, Estados Unidos Mexicanos, Mexico	-
ECUA		-
El Salvar	601	-
Corta Rica		-
El Salvador.		-
Hexters		-
	N/A	·
Mea co		·
WA		
· · · · ·	· · ·	-
México	· · ·	-
	Mexico	-
N/A		-
32.		
<sup>32.4)</sup> Other disabilities:		
		, <del></del>

Narcolepsy in cataplexy. OKD. NAK

NA Lumbar spinal nerve damage from car accident think | might also have Bipolar. N/A na charcot manie tooth Dyskac Sleep issues Tregnant NA .

