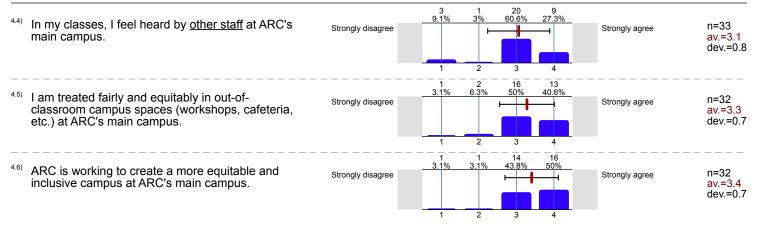
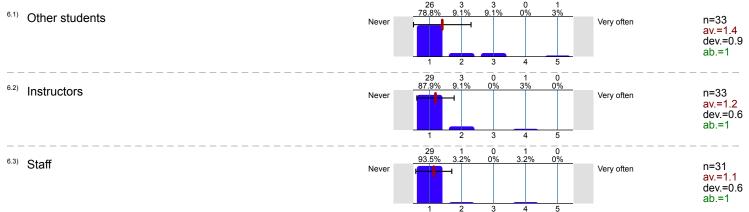
White Main&Nato Students

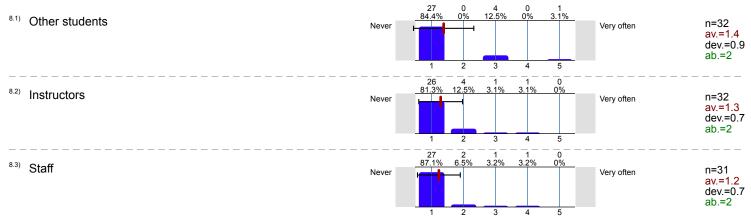
White Main&Nato Students No. of responses = 34 Survey Results Legend Absolute Frequencies of answers Std. Dev. Mean Relative Frequencies of answers 0 50 0% 50% Question text n=No. of responses Left pole Right pole av.=Mean dev.=Std. Dev. ab.=Abstention 2 3 5 Scale Histogram 3. Considering your experiences at ARC main campus over the past 12 months, please indicate your level of agreement with the following statements: 5 16.1% 12.9% 3.5) I have considered leaving ARC because I felt n=31 Strongly disagree Strongly agree isolated or unwelcomed. av.=1.6 dev.=1.1 ab.=3 4 2 3 11.1% 16 59.3% . 14.8% . 14.8% ^{3.16)} I have to work harder than others to be valued n=27 Strongly disagree Strongly agree equally at ARC's main campus. av.=1.8 dev.=1.1 ab.=7 2 3 4 n 10 16 57.1% 35.7% 3.17) My experiences at ARC's main campus have had n=28 Strongly disagree Strongly agree . a positive influence on my academic growth. av.=3.5 dev.=0.6 ab.=5 Δ 11 1 18 58.1% 35.5% ^{3.18)} At ARC's main campus, my instructors treat n=31 Strongly disagree Strongly agree people of all genders/gender identities in class av.=3.5 with equal respect. dev.=0.7 ab.=3 2 3 Δ 0 0% 29% 67.7% 3 2% ^{3.19)} At ARC's main campus, my instructors treat n=31 Strongly disagree Strongly agree students of all racial, ethnic, and cultural av.=3.6 backgrounds with equal respect. dev.=0.7 ab.=2 2 3 4 4. How much do you agree or disagree with the following statements: 38 2% 4.1) 55.9% I am treated fairly and equitably in classrooms and n=34 Strongly disagree Strongly agree н classroom settings at ARC's main campus. av.=3.5 dev.=0.7 2 3 4 4 11.8% 13 16 38.2% 2.9% 47.1% 4.2) In my classes, I feel heard by my instructors at n=34 Strongly disagree Strongly agree ARC's main campus. av.=3.3 dev.=0.8 2 3 4 20 11 3% 60.6% 33.3% 4.3) In my classes, I feel heard by other students at n=33 Strongly disagree Strongly agree ARC's main campus. av.=3.2 dev.=0.7 2 3 4



6. During the past 12 months at ARC's main campus, do you feel your personal *physical* safety has been **threatened** by:



8. During the last 12 months at ARC's main campus, do you feel your *emotional* safety has been threatened by:



9. During the past 12 months, do you feel you have personally experienced any of the following on ARC's main campus:

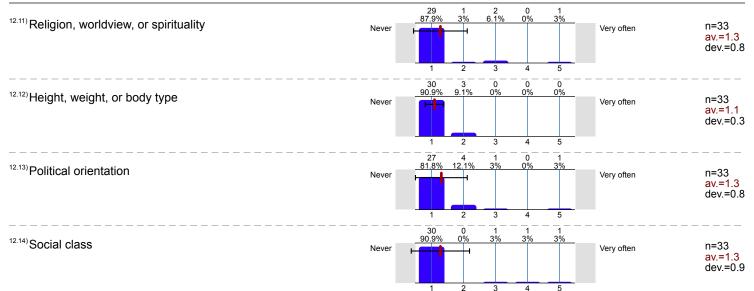
9.1) Discrimination

	Yes	6.1%	n=33
	No	93.9%	
^{9.2)} Threats of physical violence			
	Yes	0%	n=33
	No	100%	

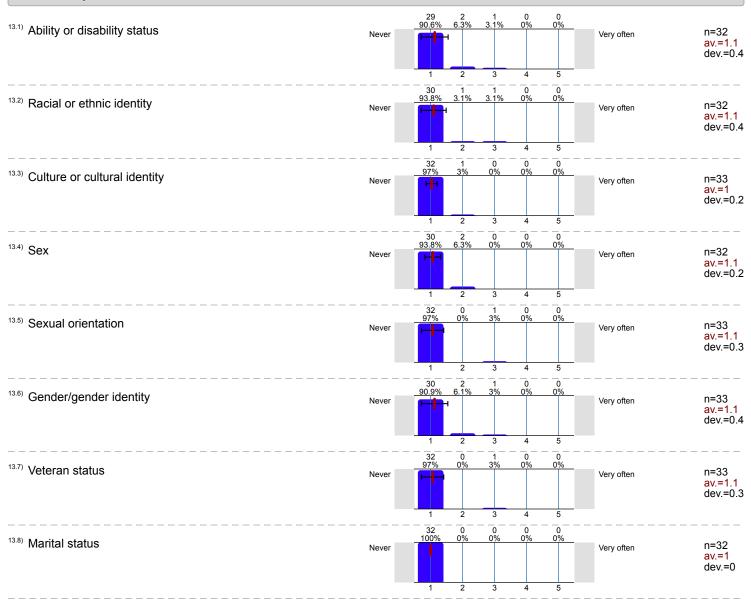
9.3)	Physical violence				
		Yes		0%	n=33
		No		100%	
9.4)	Threats of emotional violence				
		Yes ()	3.1%	n=32
		No		96.9%	
9.5)	Emotional violence				
		Yes		0%	n=33
		No (]	100%	
9.6)	Sexual harassment				
		Yes (12.1%	n=33
		No (87.9%	
9.7)	Other harassment				
		Yes (12.1%	n=33
		No		87.9%	
9.8)	Sexual assault				
		Yes ()	3%	n=33
		No (97%	
9.9)	Unwanted sexual advances				
		Yes (9.1%	n=33
		No (90.9%	
9.10)	Verbal threats				
		Yes (9.1%	n=33
		No (90.9%	
10). During the past 12 months, do you feel you have persona	<u>ally a</u>	vitnessed any of the following on	ARC's main camp	us:
10.1)	Discrimination				
		Yes (28.1%	n=32
		No (71.9%	


Yes 6.5% n=31 No 93.5% n=33 No 94.5% n=32 No 9.4% n=32 No 9.1% n=33 No 9.9% n=33 No 9.7% n=33 No 9.7% n=33 No 9.5% n=33 No 9.4% n=33 No 9.4% n=33	^{10.2)} Threats of physical violence					
**** Physical violence *** n=31 **** Threats of emotional violence *** n=31 **** Emotional violence *** n=33 **** Emotional violence *** n=32 **** Emotional violence *** n=32 **** Sexual harassment *** n=32 **** Other harassment *** n=32 **** Sexual assault *** n=32 **** Other harassment *** n=32 **** Sexual assault *** n=33 **** Other harassment *** *** **** Other harassment *** *** ***** *** *** ***** *** *** ****** *** *** ************************************		Yes			12.1%	n=33
Yes 6.5% n=31 No 83.5% n=32 No 64.8% n=32 No 64.9% n=32 No 64.9% n=32 No 64.9% n=32 No 64.9% n=33 No 64.9% 6		No			87.9%	
Yes 6.5% n=31 No 83.5% n=32 No 64.8% n=32 No 64.9% n=32 No 64.9% n=32 No 64.9% n=32 No 64.9% n=33 No 64.9% 6						
No 93.5% No 93.5% 15-4 Threats of emotional violence Yas 15.2% No 94.4% No 96.4% No 96.6% No 90.6% No 91.5% No 92.6% No 92.6% No 92.6% No 92.6% No 92.6% No <t< td=""><td>^{10.3)} Physical violence</td><td></td><td></td><td></td><td></td><td></td></t<>	^{10.3)} Physical violence					
10-4 Threats of emotional violence 15.2% n=33 10-9 Emotional violence 9.4% n=32 10-9 Emotional violence 9.4% n=32 10-9 Sexual harassment 9.4% n=32 10-9 Other harassment 9.4% n=32 10-9 Other harassment 9.1% n=33 10-9 Other harassment 9.1% n=33 10-9 Other harassment 9.1% n=33 10-9 Sexual assault Yes 3% n=33 10-9 Unwanted sexual advances Yes 15.2% n=33 10-9 Unwanted sexual advances Yes 15.2% n=33 10-9 Unwanted sexual advances Yes 15.2% n=33 10-9 Verbal threats Yes 15.2% n=33 10-9 Verbal threats Yes 15.2% n=33 10-9 Yes 15.2% n=33 No 57.9% 11. During the past 12 months, have you experienced microaggressions at ARC's main campus with regard to your 2% 2% 2% <td></td> <td>Yes</td> <td></td> <td></td> <td>6.5%</td> <td>n=31</td>		Yes			6.5%	n=31
Yes 15.2% n=33 No 84.8% n=32 No 90.9% n=33 No 91.9% 0.9% <td></td> <td>No</td> <td></td> <td></td> <td>93.5%</td> <td></td>		No			93.5%	
Yes 15.2% n=33 No 84.8% n=32 No 90.9% n=33 No 91.9% 0.9% <td></td> <td></td> <td></td> <td></td> <td></td> <td></td>						
No 94.8% No 94.8% No 94.8% No 90.8% No 90.9% No 97.5% No 97.5% No 97.5% No 97.5% No 97.9% No 97.9% No 97.9% No 97.9% 11. During the past 12 months, have you experienced microaggressions at ARC's main campus with regard to your xXiao xXiao xXiao <td>^{10.4)} Threats of emotional violence</td> <td></td> <td></td> <td></td> <td></td> <td></td>	^{10.4)} Threats of emotional violence					
112.6) Emotional violence Yes 9.4% n=52 No 90.6% n=32 118.6) Sexual harassment Yes 9.4% n=32 118.7) Other harassment Yes 9.4% n=32 118.7) Other harassment Yes 9.1% n=33 118.7) Other harassment Yes 9.1% n=33 118.8) Sexual assault Yes 9.1% n=33 118.8) Sexual assault Yes 3% n=33 118.9) Sexual assault Yes 3% n=33 119.9) Unwanted sexual advances Yes 15.2% n=33 119.9) Unwanted sexual advances Yes 15.2% n=33 119.9) Verbal threats Yes 12.1% n=33 110.0 B4.8% 12.1% n=33 110.0 B4.8% 12.1% n=33 110.0 B4.8% 9.9% 9.0%		Yes			15.2%	n=33
Yes 9.4% n=32 No 90.6% n=33 No 90.9% n=33 No 90.9% n=33 No 97.% n=33 No 97.% n=33 No 97.% n=33 No 97.% n=33 No 97.9% n=33 10.10/Verbal threats Yes 12.1% n=33 No 97.9% n=33 n=33 11. During the past 12 months, have you experienced microaggressions at ARC's main campus with regard to your 2% No 0		No			84.8%	
Yes 9.4% n=32 No 90.6% n=33 No 90.9% n=33 No 90.9% n=33 No 97.% n=33 No 97.% n=33 No 97.% n=33 No 97.% n=33 No 97.9% n=33 10.10/Verbal threats Yes 12.1% n=33 No 97.9% n=33 n=33 11. During the past 12 months, have you experienced microaggressions at ARC's main campus with regard to your 2% No 0						
Image: Sexual harassment Image: Sexual harassment Image: Sexual harassment Image: Sexual harassment Image: Sexual harassment Yes	^{10.5)} Emotional violence					
10-8) Sexual harassment Yes 9.4% n=32 10-7) Other harassment 90.8% n=33 10-7) Other harassment Yes 91.1% n=33 10-8) Sexual assault Yes 90.9% n=33 10-9) Sexual assault Yes 3% n=33 10-9) Sexual assault Yes 3% n=33 10-9) Unwanted sexual advances Yes 15.2% n=33 10-9) Verbal threats Yes 15.2% n=33 10-10) Verbal threats Yes 12.1% n=33 10-10) Verbal threats Yes 12.1% n=33 11. During the past 12 months, have you experienced microaggressions at ARC's main campus with regard to your $\sqrt{2}$ if $\sqrt{3}$ if 3		Yes			9.4%	n=32
Yes 94% n=32 No 90.6% 107 Other harassment Yes 9.1% No 90.9% 133 No 90.9% 133 No 90.9% 133 No 97% 133 No 97% 133 No 97% 15.2% No 97% 15.2% No 94.8% 133 No 94.8% 133 1040 Unwanted sexual advances Yes 15.2% n=33 No 94.8% 14.8% 14.8% 14.8% 14.8% 1040 Verbal threats Yes 12.1% n=33 No 97.9% 97.9% 97.9% 133 11. During the past 12 months, have you experienced microaggressions at ARC's main campus with regard to your 2% 9.9% 9.9%		No			90.6%	
Yes 94% n=32 No 90.6% 107 Other harassment Yes 9.1% No 90.9% 133 No 90.9% 133 No 90.9% 133 No 97% 133 No 97% 133 No 97% 15.2% No 97% 15.2% No 94.8% 133 No 94.8% 133 1040 Unwanted sexual advances Yes 15.2% n=33 No 94.8% 14.8% 14.8% 14.8% 14.8% 1040 Verbal threats Yes 12.1% n=33 No 97.9% 97.9% 97.9% 133 11. During the past 12 months, have you experienced microaggressions at ARC's main campus with regard to your 2% 9.9% 9.9%						
10.7) Other harassment 90.6% 10.7) Other harassment 91.1% Yes 91.1% n=33 No 90.9% n=33 10.8) Sexual assault Yes Yes 3% n=33 No 97.% n=33 10.8) Unwanted sexual advances Yes Yes 15.2% n=33 No 84.8% n=33 10.0) Verbal threats Yes 12.1% n=33 No 87.9% 87.9% 12.1% n=33 11. During the past 12 months, have you experienced microaggressions at ARC's main campus with regard to your 27.0% 9.0% 9.0%	^{10.6)} Sexual harassment					
10.7) Other harassment Yes 9.1% n=33 No 90.9% 10.8) Sexual assault n=33 10.8) Sexual assault Yes 3% n=33 No 97% 10.9 97% 10.9 10.9) Unwanted sexual advances Yes 15.2% n=33 10.9) Unwanted sexual advances Yes 15.2% n=33 No 84.8% 10.4% No 84.8% 10.4% Verbal threats Yes 12.1% n=33 No 87.9% 11. During the past 12 months, have you experienced microaggressions at ARC's main campus with regard to your 27m 3m 3m 9m 9m		Yes			9.4%	n=32
Yes 9.1% n=33 No 90.9% n=33 10.8) Sexual assault Yes 3% n=33 No 97% n=33 10.9) Unwanted sexual advances Yes 15.2% n=33 No 84.8% n=33 10.10) Verbal threats Yes 12.1% n=33 10.10) Verbal threats Yes 12.1% n=33 11. During the past 12 months, have you experienced microaggressions at ARC's main campus with regard to your n=32 n=32 12.1% n=33 n=33 n=33 n=33 12.1% n=33 n=34 n=34 No 87.9% n=34 n=34		No			90.6%	
Yes 9.1% n=33 No 90.9% n=33 10.8) Sexual assault Yes 3% n=33 No 97% n=33 10.9) Unwanted sexual advances Yes 15.2% n=33 No 84.8% n=33 10.10) Verbal threats Yes 12.1% n=33 10.10) Verbal threats Yes 12.1% n=33 11. During the past 12 months, have you experienced microaggressions at ARC's main campus with regard to your n=32 n=32 12.1% n=33 n=33 n=33 n=33 12.1% n=33 n=34 n=34 No 87.9% n=34 n=34						
$\frac{10.6}{N_0} = 0.9\%$ $\frac{10.8}{N_0} = 0.9\%$ $\frac{10.8}{N_0} = 0.9\%$ $\frac{10.9}{N_0} = 0.9\%$ $\frac{10.9}{N_0} = 0.9\%$ $\frac{15.2\%}{N_0} = 0.9\%$ $\frac{15.2\%}{N_0} = 0.9\%$ $\frac{15.2\%}{N_0} = 0.9\%$ $\frac{12.1\%}{N_0} = 0.9\%$ $\frac{11. During the past 12 months, have you experienced microaggressions at ARC's main campus with regard to your}}{0.7\%}$	^{10.7)} Other harassment					
^{10.8)} Sexual assault Yes 3% n=33 No 97% ^{10.9)} Unwanted sexual advances Yes 15.2% n=33 No 84.8% ^{10.10)} Verbal threats Yes 12.1% n=33 No 87.9% 11. During the past 12 months, have you experienced <u>microaggressions</u> at ARC's main campus with regard to your		Yes			9.1%	n=33
Yes 3% n=33 No 97% 10.9) Unwanted sexual advances Yes 15.2% Yes 15.2% n=33 No 84.8% 10.10 Verbal threats Yes 12.1% Yes 12.1% n=33 No 87.9% 11. During the past 12 months, have you experienced microaggressions at ARC's main campus with regard to your		No			90.9%	
Yes 3% n=33 No 97% 97% 10.9) Unwanted sexual advances Yes 15.2% n=33 No 84.8% 15.2% n=33 10.10) Verbal threats Yes 12.1% n=33 Yes 12.1% n=33 13 10.10) Verbal threats Yes 12.1% n=33 11. During the past 12 months, have you experienced microaggressions at ARC's main campus with regard to your 27m 3 ² m 3 ² m 3 ² m						
10.9) Unwanted sexual advances Yes 15.2% n=33 No 84.8% 10.10) Verbal threats Yes 12.1% Yes 12.1% n=33 No 87.9% 87.9% 11. During the past 12 months, have you experienced microaggressions at ARC's main campus with regard to your after a 3x after a 3x after a 3x	^{10.8)} Sexual assault					
^{10.9)} Unwanted sexual advances Yes 15.2% n=33 No 84.8% ^{10.10} /Verbal threats Yes 12.1% Yes 12.1% n=33 No 87.9% 87.9% 11. During the past 12 months, have you experienced microaggressions at ARC's main campus with regard to your 27. 37. 37. 37. 37. 37. 37. 37. 37. 37. 3		Yes ()			3%	n=33
Yes 15.2% n=33 No 84.8% 10.10) Verbal threats Yes 12.1% Yes 12.1% n=33 No 87.9% 87.9% 11. During the past 12 months, have you experienced microaggressions at ARC's main campus with regard to your $27x + 3^3x + 6^3x $		No			97%	
Yes 15.2% n=33 No 84.8% 10.10) Verbal threats Yes 12.1% Yes 12.1% n=33 No 87.9% 87.9% 11. During the past 12 months, have you experienced microaggressions at ARC's main campus with regard to your $27x + 3^3x + 6^3x $						
^{10.10} Verbal threats ^{10.10} Verbal threats ^{11.10} Verbal threats ^{11.10} Verbal threats ^{12.1%} ⁿ⁼³³ ^{12.1%} ⁿ⁼³³ ^{11.10} Verbal threats ^{11.10} Verbal threats ^{11.10} Verbal threats ^{11.10} Verbal threats ^{11.10} Verbal threats ^{12.1%} ⁿ⁼³³ ^{12.1%} ⁿ⁼³³ ^{11.10} Verbal threats ^{11.10} Verbal	^{10.9)} Unwanted sexual advances					
^{10.10)} Verbal threats Yes		Yes			15.2%	n=33
Yes		No			84.8%	
Yes						
11. During the past 12 months, have you experienced <u>microaggressions</u> at ARC's main campus with regard to your	^{10.10)} Verbal threats					
11. During the past 12 months, have you experienced <u>microaggressions</u> at ARC's main campus with regard to your		Yes			12.1%	n=33
		No			87.9%	
11.1) gender/gender identity Never 27 81.8% 3 9.1% 0 0% 0% 0% 0% Never n=33 av.=1.3 dev.=0.6	11. During the past 12 months, have you experienced micro	aggressions	at ARC's main car	npus wi	th regard to your	•
Never Never Very often n=33 av.=1.3 dev.=0.6						
dev.=0.6		Never			Very often	n=33 av.=1.3
						dev.=0.6
1 2 3 4 5		1	2 3 4	э — — — — —		

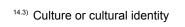
							White Ma	in&Nato Students
^{11.2)} sexual orientation	Never	28 84.8%	2 6.1%	3 9.1% 3	0%	0 0% 5	Very often	n=33 av.=1.2 dev.=0.6
^{1.3)} racial, ethnic, or cultural identity	Never	26 78.8%	2 6.1%	3 9.1% 3	1 3%	1 3% 5	Very often	n=33 av.=1.5 dev.=1
12. During the past 12 months, do you feel YOU has of your:	ave been mistre	ated <u>by</u>					C's main campu	s because
^{2.1)} Ability or disability status	Never	31 93.9%	1 3%	0%	0%	1 3%	Very often	n=33 av.=1.2 dev.=0.7
^{2.2)} Racial or ethnic identity	Never	1 29 87.9%	2 6.1%	3 - 	4	5 	Very often	n=33 av.=1.2 dev.=0.8
^{2.3)} Culture or cultural identity	Never	1 29 87.9%	2 6.1%	3	4	5	Very often	n=33 av.=1.2 dev.=0.8
^{.4)} Sex	Never	1 29 87.9%	2 	3 9.1% 3	4	5 0 0% 5	Very often	n=33 av.=1.2 dev.=0.6
^{2.5)} Sexual orientation	Never	30 90.9%		9.1%	4		Very often	n=33 av.=1.2 dev.=0.0
^{1.6)} Gender/gender identity	Never	29 87.9%	2 6.1% 	1 3%	4	0 0%	Very often	n=33 av.=1.2 dev.=0.0
^{.7}) Veteran status	Never	1 32 97%	1 3%	3	0%	5	Very often	n=33 av.=1 dev.=0.2
^{2.8)} Marital status	Never	1 32 97%	- <u>-</u> 0% 	3 0%	4 	5 0 0%	Very often	n=33 av.=1.1 dev.=0.5
^{2.9)} Country of origin	Never	1 <u>30</u> 93.8%	2 0%	3	4	5	Very often	n=32 av.=1.2 dev.=0.8
^{2.10)} Age	Never	1 	2 	3 1 3.1%	4	5 0 0%	Very often	n=32 av.=1.1 dev.=0.4

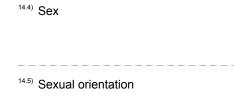


13. During the past 12 months, do you feel **YOU have** been mistreated <u>by your instructors</u> at ARC's main campus because of your:

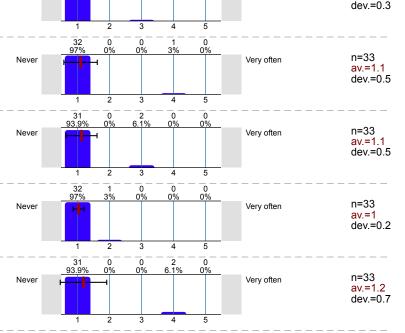





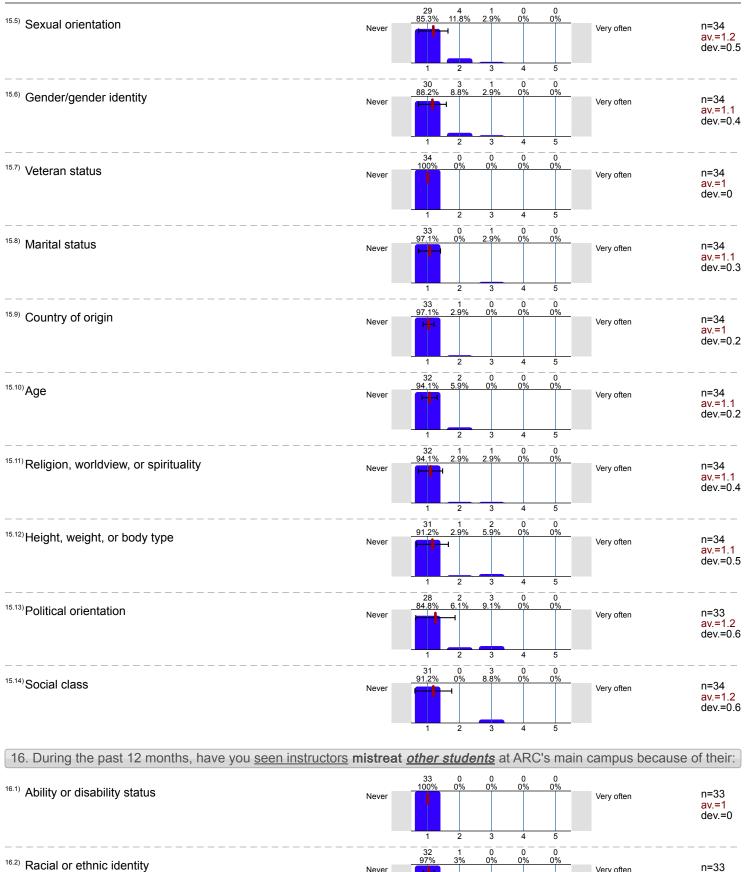




^{14.6)} Gender/gender identity





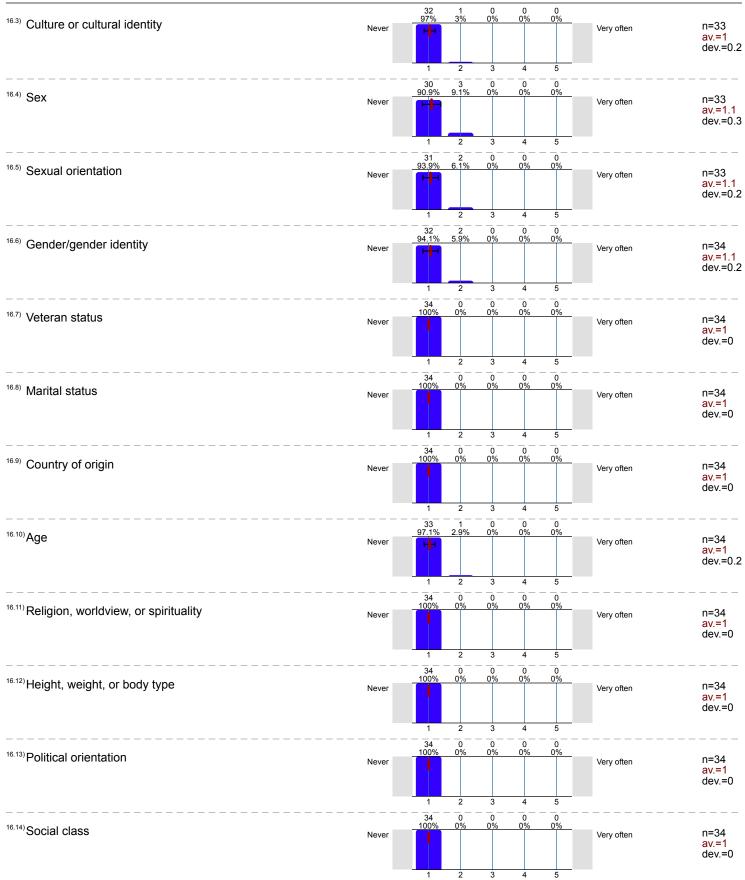


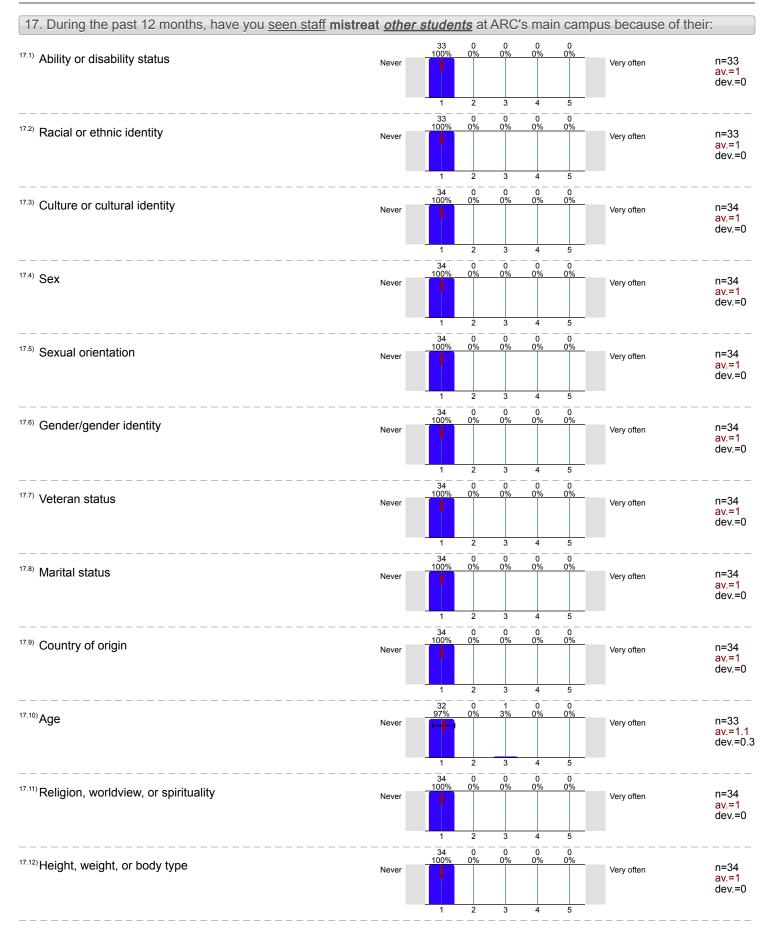
Never

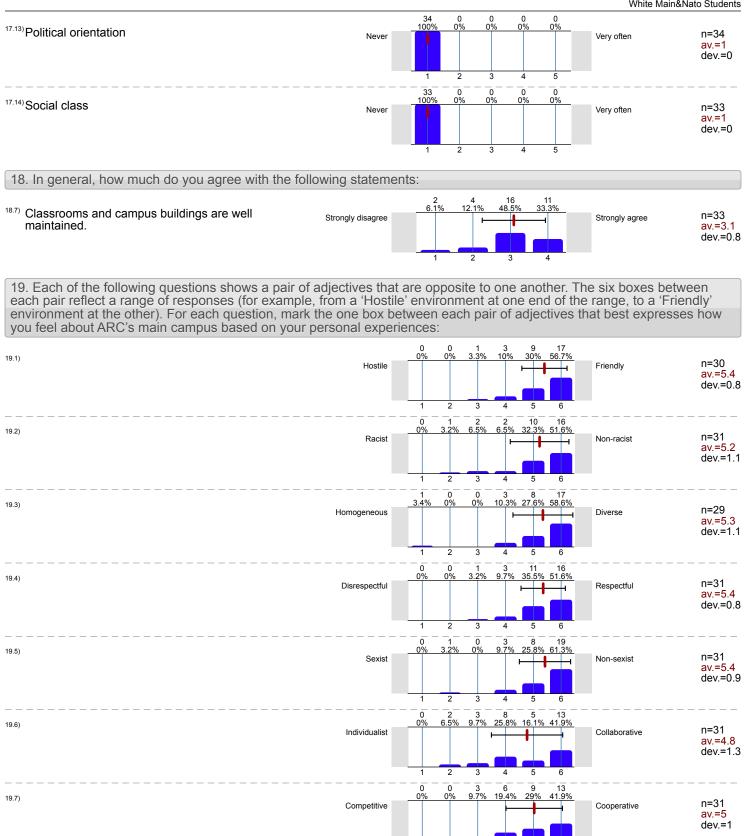
av.=1 dev.=0.2

Very often

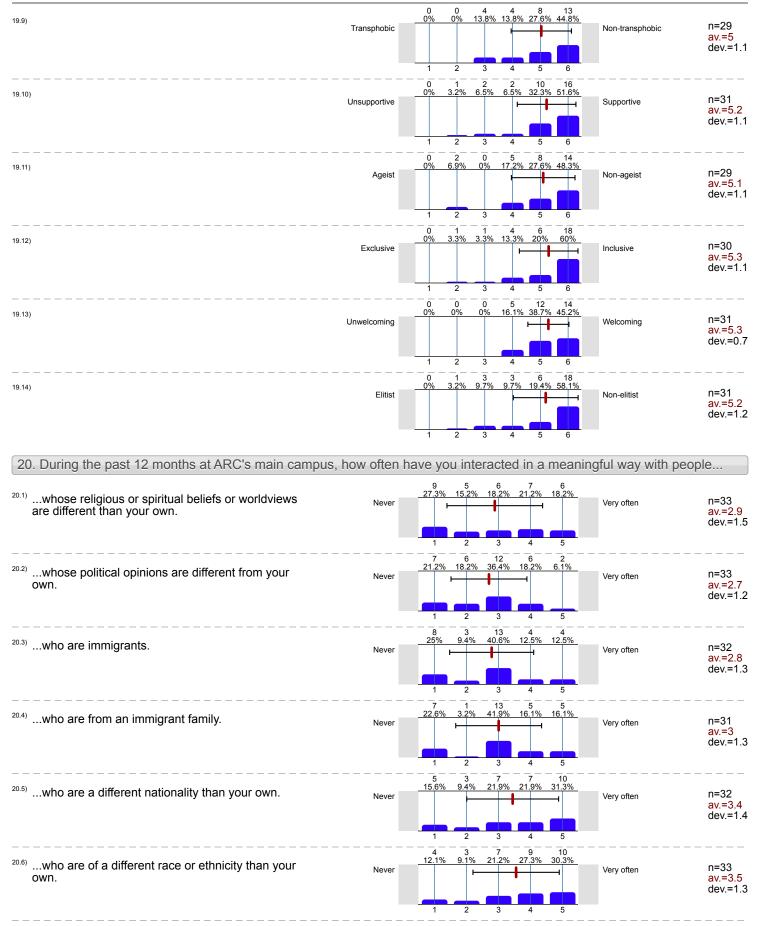
5





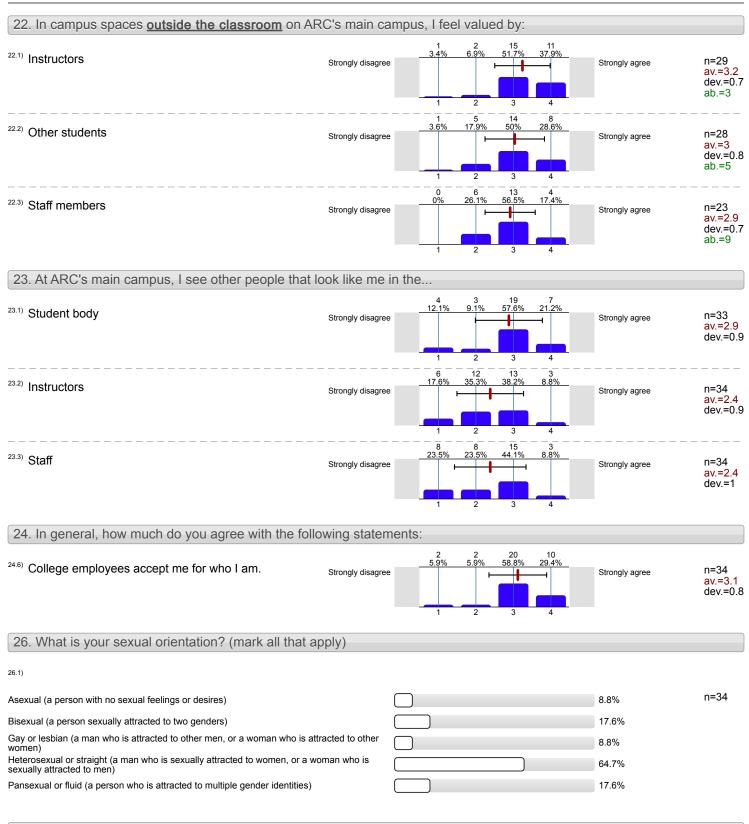


19.8)



^{20.7)} whose gender identity is different than your own.	Never	7 3 21.2% 9.1% 1 2	5 <u>21.2%</u> 3	8 24.2%	8 24.2% H	Very often	n=33 av.=3.2 dev.=1.5
^{20.8)} whose sexual orientation is different than your own.	Never	6 4 18.2% 12.19 1 2	7 <u>21.2%</u> 3	9 27.3%	7 21.2% H 5	Very often	n=33 av.=3.2 dev.=1.4
^{20.9)} who are from a different social class.	Never	6 4 19.4% 12.99 1 2	3	8 25.8%	6 19.4% 5	Very often	n=31 av.=3.1 dev.=1.4
^{20.10)} who have physical or other observable disabilities.	Never	7 5 21.9% 15.69 1 2	10 <u>31.3%</u>	6 18.8%	4 12.5% 5	Very often	n=32 av.=2.8 dev.=1.3
^{20.11)} who have learning, psychological, or other disabilities that are not readily apparent.	Never	7 4 21.2% 12.19 1 2	9 <u>6</u> 27.3%	10 30.3%	3 9.1% 5	Very often	n=33 av.=2.9 dev.=1.3
21. During the past 12 months at ARC's main can	npus, have you he	eard anyon	e (ma	ark all	that ap	ply)	
^{21.1)} call someone homophobic names.							
·						5.00/	n=34
	Yes, in a class setting (5.9% 5.9%	
	No, not at ARC main					85.3%	
^{21.2)} say sexual things to you or try to talk about sexual	matters when you	didn't want to	0.				
	Yes, in a class setting []					2.9%	n=34
	Yes, outside of class					11.8%	
	No, not at ARC main					85.3%	
^{21.3)} make crude or offensive remarks or jokes about pe							
		s LGBTQ+ (lesbian	gay, t	oisexual	, trans, queer, +).	
	Yes, in a class setting	s LGBTQ+ ((lesbian)	gay, t	oisexual	8.8%	n=34
· · · · · · · · · · · · · · · · · · ·	Yes, in a class setting	s LGBTQ+ ((lesbian)	gay, ł	bisexual	8.8%	n=34
· · · · · · · · · · · · · · · · · · ·	Yes, in a class setting	s LGBTQ+ ((lesbian)	gay, t	bisexual	8.8%	n=34
	Yes, in a class setting					8.8%	n=34
^{21.4)} suggest or imply in your presence that women dor	Yes, in a class setting Yes, outside of class No, not at ARC main					8.8% 17.6% 70.6%	n=34
^{21.4)} suggest or imply in your presence that women dor	Yes, in a class setting Yes, outside of class No, not at ARC main 't have the same in Yes, in a class setting					8.8%	
^{21.4)} suggest or imply in your presence that women dor	Yes, in a class setting Yes, outside of class No, not at ARC main					8.8% 17.6% 70.6% 8.8%	

ves, in a class setting 0%, in 34 Ves, outded of class 2.0%, in 34.80 main ⁷¹⁶ make sexist remarks or jokes about women. 2.9%, in 34.80 main ⁷¹⁷ make sexist remarks or jokes about men. 2.9%, in 34.80 main ⁷¹⁸ make sexist remarks or jokes about men. 98.8 ⁷¹⁹ make sexist remarks or jokes about men. 98.8 ⁷¹⁰ make negative remarks or jokes about trans women. 14.7%, in a class setting ⁷¹⁰ make negative remarks or jokes about trans women. 14.7%, in a class setting ⁷¹⁰ make negative remarks or jokes about trans women. 12%, in a class setting ⁷¹⁰ make negative remarks or jokes about trans women. 12%, in a class setting ⁷¹⁰ make negative remarks or jokes about trans men. 12%, in a class setting ⁷¹⁰ make negative remarks or jokes about trans women. 12%, in a class setting ⁷¹⁰ make negative remarks or jokes about trans women. 14.7%, in a class setting ⁷¹⁰ make negative remarks or jokes about trans women. 19.8%, in rest. ⁷¹⁰ make negative remarks or jokes about trans women. 19.8%, in rest. ⁷¹⁰ make negative remarks or jokes about trans women. 19.8%, in rest. ⁷¹⁰ make negative remarks or jokes about trans women. 19.8%, in rest.	^{21.5)} make inappropriate comments about your of	someone else's body, appearance	ce, or looks.		
No. net al.ARC man 70.6% 21.9 make sexist remarks or jokes about women. 2.9% n=34. 1.9 make sexist remarks or jokes about men. 8.2% 21.7 make sexist remarks or jokes about men. 9.2% n=34. 1.9 make sexist remarks or jokes about men. 9.2% n=34. 1.9 make negative remarks or jokes about trans women. 9.2% n=34. 1.9 make negative remarks or jokes about trans women. 9.2% n=34. 1.9 make negative remarks or jokes about trans women. 9.2% n=34. 1.9 make negative remarks or jokes about trans mem. 9.2% n=34. 1.9 make negative remarks or jokes about trans mem. 9.2% n=34. 1.9 make negative remarks or jokes about trans mem. 9.2% n=34. 1.9 make negative remarks or jokes about trans mem. 9.2% n=34. 1.9 make negative remarks or jokes about trans mem. 9.2% n=34. 1.9 make negative remarks or jokes about trans mem. 9.2% n=34. 1.9 make negative remarks or jokes about trans mem. 9.2%		Yes, in a class setting		0%	n=34
21:01 make sexist remarks or jokes about women. Yes, is a class setting [2.9%, n=34 21:01 make sexist remarks or jokes about men. 82.2% 21:01 make sexist remarks or jokes about men. Yes, is a class setting] 0%, n=34 21:01 make sexist remarks or jokes about men. Yes, is a class setting] 0%, n=34 21:01 make negative remarks or jokes about trans women. Yes, nucleic of class] 5.9%, No, not at ARC main] 91.2%, n=34 21:01 make negative remarks or jokes about trans women. Yes, nucleic of class] 5.9%, No, not at ARC main] 91.2%, n=34 21:01 make negative remarks or jokes about trans men. Yes, nucleic of class] 5.9%, No, not at ARC main] 91.2%, n=34 21:01 make negative remarks or jokes about trans men. Yes, nucleic of class] 5.9%, No, not at ARC main] 91.2%, n=34 21:01 make negative remarks or jokes about trans men. Yes, nucleic of class] 5.9%, No, not at ARC main] 91.2%, No, not		Yes, outside of class		26.5%	
Yes, in a class setting 2.9% In=34 21.71 make sexist remarks or jokes about men. 8.8% 8.8% Yes, outside of class 0.5% In=34 21.61 make negative remarks or jokes about men. 9.6% In=34 Yes, outside of class 14.7% No. not at ARC main 2.9% In=34 21.61 make negative remarks or jokes about trans women. 2.9% In=34 Yes, in a class setting 2.9% In=34 Yes, outside of class 5.9% In=34 Yes, outside of class 1.1.8% In=34 Yes, outside of class 1.1.8% In=34 Yes, outside of class 8.3% In=34 Yes, outside of class 8.3% In=34 Yes, outside of class 8.3% In=34		No, not at ARC main		70.6%	
21.51 2.5% 12.71 make sexist remarks or jokes about men. 0% 12.71 make sexist remarks or jokes about men. 0% 12.61 0% 0% 12.61 0% 0% 12.61 0% 0% 12.61 0% 0% 12.61 0% 0% 12.61 0% 0% 12.61 make negative remarks or jokes about trans women. 0% 12.61 make negative remarks or jokes about trans women. 0% 12.61 make negative remarks or jokes about trans men. 0% 12.61 make negative remarks or jokes about trans men. 0% 12.61 make negative remarks or jokes about trans men. 0% 12.61 make negative remarks or jokes about trans men. 0% 12.61 make negative remarks or jokes about trans men. 0% 12.61 make negative remarks or jokes about trans men. 0% 12.61 make negative remarks or jokes about trans men. 0% 12.61 make negative remarks or jokes about trans men. 0% 12.61	^{21.6)} make sexist remarks or jokes about women.				
No, not at ARC man 98.2% 21.7) make sexist remarks or jokes about men. Yes, in a class setting 0% n=34 Yes, outside of class 14.7% No, not at ARC man 82.4% 21.6) make negative remarks or jokes about trans women. 2.0% n=34 Yes, outside of class 5.0% No, not at ARC man 91.2% 21.6) make negative remarks or jokes about trans women. Yes, in a class setting 2.0% n=34 Yes, outside of class 5.0% No, not at ARC man 91.2% n=34 21.6) make negative remarks or jokes about trans men. Yes, outside of class 6.0% n=34 Yes, outside of class 6.0% No, not at ARC man 91.2% n=34 21.9) make negative remarks or jokes about trans men. Yes, in a class setting 2.9% n=34 21.9) make negative remarks or jokes about trans men. Yes, in a class setting 2.9% n=34 21.9) make negative remarks or jokes about trans men. Yes, in a class setting 2.9% n=34 21.9) tell you about their sexual experiences when you did not want to hear them. Yes, in a cla		Yes, in a class setting []		2.9%	n=34
21.7) make sexist remarks or jokes about men. Yes, in a class setting 0% n=34 Yes, unade of class 14.7% No, not at ARC main 82.4% 21.9) make negative remarks or jokes about trans women. Yes, in a class setting 2.9% n=34 Yes, outside of class 5.9% No, not at ARC main 91.2% n=34 Yes, outside of class 5.9% No, not at ARC main 91.2% n=34 Yes, outside of class 5.9% No, not at ARC main 91.2% n=34 Yes, outside of class 5.9% No, not at ARC main 91.2% n=34 Yes, outside of class 5.9% No, not at ARC main 91.2% n=34 Yes, outside of class 5.9% No, not at ARC main 91.2% n=34 Yes, outside of class 5.9% No, not at ARC main 91.2% n=34 Yes, outside of class 11.8% No, not at ARC main 91.2% n=34 Yes, outside of class 11.8% No, not at ARC main 91.2% n=34 Yes, outside of class 11.8% No, not at ARC main 91.2% n=34 <td< td=""><td></td><td>Yes, outside of class</td><td></td><td>8.8%</td><td></td></td<>		Yes, outside of class		8.8%	
Yes, in a class setting 0% n=34 Yes, outside of class 14.7% No, not at ARC main 82.4% 21.40 make negative remarks or jokes about trans women. 2.9% n=34 Yes, outside of class 5.9% No, not at ARC main 91.2% 21.40 make negative remarks or jokes about trans men. 91.2% n=34 21.40 make negative remarks or jokes about trans men. 91.2% n=34 21.40 make negative remarks or jokes about trans men. 91.2% n=34 21.40 make negative remarks or jokes about trans men. 91.2% n=34 21.40 make negative remarks or jokes about trans men. 91.2% n=34 21.40 make negative remarks or jokes about trans men. 91.2% n=34 Yes, outside of class 5.9% No. not at ARC main 91.2% n=34 21.40 tell you about their sexual experiences when you did not want to hear them. 2.9% n=34 Yes, outside of class 11.8% No. not at ARC main 8.3% No. not at ARC main 91.2% 21.411 repeatedly ask you on dates, to go out, or to hook up, even after		No, not at ARC main		88.2%	
21.90 make negative remarks or jokes about trans women. 14.77% Yes, outside of class 2.9% n=34 Yes, outside of class 5.5% No, not at ARC main 91.2% 21.90 make negative remarks or jokes about trans women. 91.2% Yes, outside of class 5.5% No, not at ARC main 91.2% 21.90 make negative remarks or jokes about trans men. Yes, in a class setting 2.9% n=34 21.90 make negative remarks or jokes about trans men. Yes, outside of class 5.5% No, not at ARC main 91.2% 21.90 make negative remarks or jokes about trans men. Yes, outside of class 5.5% No, not at ARC main 91.2% 21.100 tell you about their sexual experiences when you did not want to hear them. 91.2% No, not at ARC main 91.2% 21.101 repeatedly ask you on dates, to go out, or to hook up, even after you've said no. Yes, in a class setting 0% N=34 21.101 repeatedly ask you on dates, to go out, or to hook up, even after you said no, either through email, text message, social media, or some other online communication? 9% N=34 21.101 repeatedly ask you	^{21.7)} make sexist remarks or jokes about men.				
No. not at ARC main 62.4% 21.4% Yes, in a class setting 2.9% Yes, outside of class 5.0% No. not at ARC main 91.2% 21.4% Yes, outside of class 5.0% No. not at ARC main 91.2% 21.4% Yes, outside of class 5.0% No. not at ARC main 91.2% 21.4% Yes, outside of class 5.9% No. not at ARC main 91.2% 11.3% Yes, outside of class 5.9% 11.2% 21.4% Yes, outside of class 5.9% No. not at ARC main 91.2% 11.2% 21.4% Yes, outside of class 11.8% No. not at ARC main 91.2% 11.8% No. not at ARC main 5.3% 11.8% No. not at ARC main 91.2% 12.2% 11.1% No. not at ARC main 91.2% 11.1% No. not at ARC main 91.2% <t< td=""><td></td><td>Yes, in a class setting</td><td></td><td>0%</td><td>n=34</td></t<>		Yes, in a class setting		0%	n=34
21.6)make negative remarks or jokes about trans women. Yes, in a class setting 2.9% n=34 21.6)make negative remarks or jokes about trans men. Yes, in a class setting 2.9% n=34 21.6)make negative remarks or jokes about trans men. Yes, in a class setting 2.9% n=34 21.6)make negative remarks or jokes about trans men. Yes, in a class setting 2.9% n=34 21.6)make negative remarks or jokes about trans men. Yes, outside of class 5.9% 5.9% 21.60tell you about their sexual experiences when you did not want to hear them. Yes, outside of class 11.8% 21.60tell you about their sexual experiences when you did not want to hear them. Yes, outside of class 11.8% No, not at ARC main 85.3% 8.8% 9.12% n=34 21.10repeatedly ask you on dates, to go out, or to hook up, even after you've said no. Yes, outside of class 8.8% No, not at ARC main 91.2% 94 94 21.10repeatedly ask you on dates, to go out, or to hook up, even after you said no, either through email, text message, social media, or some other online communication? 96 n=34 21.10repeatedly ask you had any ARC student(s) repeatedly ask you on a date, to go out, or to hook up, even after you said no, eithe		Yes, outside of class		14.7%	
Yes, in a class setting 2.9% n=34 Yes, outside of class 5.9% No, not at ARC main 91.2% 21.9) make negative remarks or jokes about trans men. 2.9% n=34 Yes, outside of class 5.9% No. not at ARC main 91.2% 21.10) tell you about their sexual experiences when you did not want to hear them. 91.2% n=34 Yes, outside of class 11.8% No. not at ARC main 65.3% 21.10) tell you about their sexual experiences when you did not want to hear them. Yes, in a class setting 2.9% n=34 Yes, outside of class 11.8% No. not at ARC main 85.3% n=34 21.11) repeatedly ask you on dates, to go out, or to hook up, even after you've said no. r=34 Yes, outside of class 8.8% No. not at ARC main 91.2% 12% 12% 12% 21.12) Have you had any ARC student(s) repeatedly ask you on a date, to go out, or to hook up, even after you said no, either through email, text message, social media, or some other online communication? 2.9% n=34 Yes, outside of class 2.9% n=34 Yes, outside of class 2.9% n=34 <td></td> <td>No, not at ARC main</td> <td></td> <td>82.4%</td> <td></td>		No, not at ARC main		82.4%	
21.10	^{21.8)} make negative remarks or jokes about trans	women.			
No, not at ARC main 91.2% 21.9)make negative remarks or jokes about trans men. Yes, in a class setting 2.9% n=34 Yes, outside of class 5.9% No, not at ARC main 91.2% 21.10)tell you about their sexual experiences when you did not want to hear them. Yes, in a class setting 2.9% n=34 21.10)tell you about their sexual experiences when you did not want to hear them. Yes, in a class setting 2.9% n=34 21.11)repeatedly ask you on dates, to go out, or to hook up, even after you've said no. Yes, in a class setting 0% n=34 21.11)repeatedly ask you on dates, to go out, or to hook up, even after you've said no. Yes, outside of class 8.8% No, not at ARC main 91.2% 91.2% 134 21.12) Have you had any ARC student(s) repeatedly ask you on a date, to go out, or to hook up, even after you said no, either through email, text message, social media, or some other online communication? 2.9% n=34 Yes, in a class setting 2.9% 12% 144		Yes, in a class setting		2.9%	n=34
21.9° make negative remarks or jokes about trans men. Yes, in a class setting [] 2.9% n=34 Yes, outside of class [] 5.9% No, not at ARC main [] 91.2% 21.10° tell you about their sexual experiences when you did not want to hear them. Yes, in a class setting [] 2.9% n=34 Yes, outside of class [] 11.8% No, not at ARC main [] 85.3% 21.11° repeatedly ask you on dates, to go out, or to hook up, even after you've said no. Yes, in a class setting [] 0% n=34 Yes, outside of class [] 8.8% No, not at ARC main [] 91.2%		Yes, outside of class		5.9%	
Yes, in a class setting 2.9% n=34 Yes, outside of class 5.9% No, not at ARC main 91.2% 21.10)tell you about their sexual experiences when you did not want to hear them. 2.9% Yes, in a class setting 2.9% Yes, outside of class 11.8% No, not at ARC main 85.3% 21.10)tell you about their sexual experiences when you did not want to hear them. 11.8% Yes, outside of class 11.8% No, not at ARC main 85.3% 21.11)repeatedly ask you on dates, to go out, or to hook up, even after you've said no. 11.8% Yes, in a class setting 0% n=34 Yes, outside of class 8.8% No, not at ARC main 91.2% 21.12) Have you had any ARC student(s) repeatedly ask you on a date, to go out, or to hook up, even after you said no, either through email, text message, social media, or some other online communication? Yes, in a class setting 2.9% n=34 Yes, outside of class 2.9% n=34		No, not at ARC main		91.2%	
21.10)tell you about their sexual experiences when you did not want to hear them. 91.2% 21.10)tell you about their sexual experiences when you did not want to hear them. 91.2% Yes, outside of class 11.8% No, not at ARC main 2.9% 21.11)tell you about their sexual experiences when you did not want to hear them. 11.8% Yes, outside of class 11.8% No, not at ARC main 85.3% 21.11)repeatedly ask you on dates, to go out, or to hook up, even after you've said no. 11.8% Yes, outside of class 0% n=34 Yes, outside of class 8.8% No, not at ARC main 91.2% 21.12) Have you had any ARC student(s) repeatedly ask you on a date, to go out, or to hook up, even after you said no, either through email, text message, social media, or some other online communication? Yes, in a class setting 2.9% n=34 Yes, outside of class 2.9% n=34	^{21.9)} make negative remarks or jokes about trans				
No, not at ARC main 91.2% 21.10)tell you about their sexual experiences when you did not want to hear them. Yes, in a class setting [] 2.9% n=34 Yes, outside of class 11.8% No, not at ARC main 85.3% 11.8% 21.11)repeatedly ask you on dates, to go out, or to hook up, even after you've said no. Yes, in a class setting 0% n=34 Yes, outside of class 8.8% 8.8% 8.8% 8.8% 8.8% No, not at ARC main 91.2% 91.2% 91.2% 91.2% 21.12) Have you had any ARC student(s) repeatedly ask you on a date, to go out, or to hook up, even after you said no, either through email, text message, social media, or some other online communication? 2.9% n=34 Yes, in a class setting [] 2.9% n=34 Yes, outside of class [] 2.9% n=34		Yes, in a class setting []		2.9%	n=34
21.10)tell you about their sexual experiences when you did not want to hear them. Yes, in a class setting [Yes, outside of class		5.9%	
Yes, in a class setting 2.9% n=34 Yes, outside of class 11.8% No, not at ARC main 85.3% 21.11)repeatedly ask you on dates, to go out, or to hook up, even after you've said no. n=34 Yes, outside of class 0% Yes, outside of class 8.8% No, not at ARC main 91.2% 21.12) Have you had any ARC student(s) repeatedly ask you on a date, to go out, or to hook up, even after you said no, either through email, text message, social media, or some other online communication? 2.9% Yes, in a class setting 2.9% n=34		No, not at ARC main		91.2%	
21.12) Have you had any ARC student(s) repeatedly ask you on a date, to go out, or to hook up, even after you ve said no. 21.12) Have you had any ARC student(s) repeatedly ask you on a date, to go out, or to hook up, even after you said no, either through email, text message, social media, or some other online communication? Yes, in a class setting 2.9% Yes, in a class setting 2.9%	^{21.10} tell you about their sexual experiences wher	you did not want to hear them.			
No, not at ARC main 85.3% 21.11)repeatedly ask you on dates, to go out, or to hook up, even after you've said no. n=34. Yes, outside of class 8.8% No, not at ARC main 91.2% 21.12) Have you had any ARC student(s) repeatedly ask you on a date, to go out, or to hook up, even after you said no, either through email, text message, social media, or some other online communication? 2.9% n=34. Yes, outside of class 2.9% n=34.		Yes, in a class setting []		2.9%	n=34
 ^{21.11})repeatedly ask you on dates, to go out, or to hook up, even after you've said no. Yes, in a class setting 0% n=34. Yes, outside of class 0% No, not at ARC main 91.2% ^{21.12}) Have you had any ARC student(s) repeatedly ask you on a date, to go out, or to hook up, even after you said no, either through email, text message, social media, or some other online communication? Yes, in a class setting 2.9% n=34. Yes, outside of class 0 		Yes, outside of class		11.8%	
Yes, in a class setting 0% n=34 Yes, outside of class 8.8% No, not at ARC main 91.2% 21.12) Have you had any ARC student(s) repeatedly ask you on a date, to go out, or to hook up, even after you said no, either through email, text message, social media, or some other online communication? 1 Yes, in a class setting 2.9% n=34 Yes, outside of class 2.9%		No, not at ARC main		85.3%	
^{21.12)} Have you had any ARC student(s) repeatedly ask you on a date, to go out, or to hook up, even after you said no, either through email, text message, social media, or some other online communication? Yes, outside of class 2.9% n=34 Yes, outside of class 2.9%	^{21.11} repeatedly ask you on dates, to go out, or to	hook up, even after you've said r			
No, not at ARC main 91.2% 21.12) Have you had any ARC student(s) repeatedly ask you on a date, to go out, or to hook up, even after you said no, either through email, text message, social media, or some other online communication? 91.2% Yes, in a class setting 2.9% n=34 Yes, outside of class 2.9%		Yes, in a class setting		0%	n=34
^{21.12)} Have you had any ARC student(s) repeatedly ask you on a date, to go out, or to hook up, even after you said no, either through email, text message, social media, or some other online communication? Yes, in a class setting 0 2.9% n=34 Yes, outside of class 0 2.9%		Yes, outside of class		8.8%	
text message, social media, or some other online communication? Yes, in a class setting 2.9% n=34 Yes, outside of class 2.9% 2.9%		No, not at ARC main		91.2%	
Yes, outside of class 0 2.9%	^{21.12)} Have you had any ARC student(s) repeatedly text message, social media, or some other on	ask you on a date, to go out, or to ine communication?) hook up, even after you s	said no, either	through email,
Yes, outside of class 2.9%		Yes, in a class setting		2.9%	n=34
		0		2.9%	
)	94.1%	



27. What is your gender identity (mark all that apply)

Woman (cisgender womana person whose gender identity matches their sex assigned at birth)		52.9% r	n=34
Man (cisgender mana person whose gender identity matches their sex assigned at birth)		38.2%	
Trans woman (a person whose gender identity is female but whose sex assigned at birth is male)	0	2.9%	
Trans man (a person whose gender identity is male but whose sex assigned at birth is		8.8%	
Gender queer/non-binary (someone whose gender identity isn't exclusively female or male)		11.8%	
Gender non-conforming (a person whose behavior or appearance do not conform to gender expectations)	Ο	5.9%	

28.

27.1)

^{28.1)} What is your race/ethnicity? (mark all that apply)

African American	100%	n=34
Asian	11.8%	
Filipino	17.6%	
Hispanic/Latino	14.7%	
Native American	35.3%	
Other Non-White	17.6%	
Pacific Islander	17.6%	
White	100%	

29. With which religions, worldviews or spiritual backgrounds do you identify? (MARK ALL THAT APPLY)

29.1)

Agnostic		11.8%
Anglican		11.8%
Assemblies of God		5.9%
Atheist		11.8%
Baha'i		5.9%
Baptist		14.7%
Buddhist		14.7%
Catholic		11.8%
Christian Non-denominational		29.4%
Christian Orthodox		14.7%
Christian Science		5.9%
Church of Christ		14.7%
Confucian		5.9%
Episcopalian		5.9%
Evangelical		8.8%
Hindu		5.9%
Jain		5.9%
Jehovah's Witness		8.8%
Jewish		5.9%
Latter-day Saints	\square	5.9%

n=34

Lutheran	11.8%
Methodist	5.9%
Muslim	8.8%
Native/Tribal	8.8%
Pentecostal	5.9%
Presbyterian	5.9%
Quaker	5.9%
Seventh Day Adventist	5.9%
Shamanism	8.8%
Shinto	5.9%
Sikh	5.9%
Spiritual but not religious	20.6%
Taoist	8.8%
UCC/Congregational	5.9%
Unitarian Universalist	8.8%
Wicca/Pagan	11.8%
None	32.4%

30. With which one religion, worldview or spiritual background do you most strongly identify? (MARK ONLY ONE)

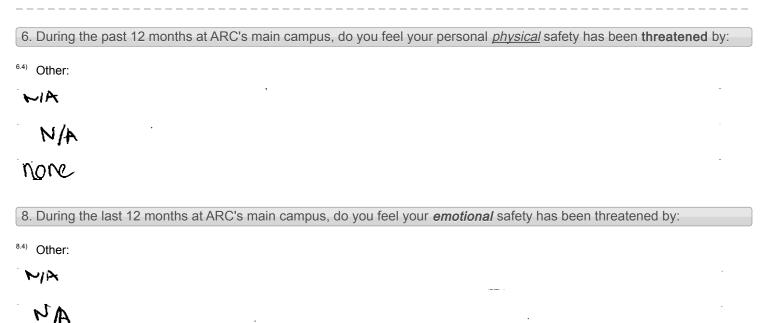
Agnostic	6.7%	n=30
Atheist	6.7%	
Baptist	3.3%	
Catholic	6.7%	
Christian Non-denominational	16.7%	
Christian Orthodox	6.7%	
Lutheran ()	3.3%	
Spiritual but not religious	13.3%	
Wicca/Pagan	6.7%	
None	30%	
31.		
^{31.1)} Were you born in a country other than the United States?		
Yes	5.9%	n=34
Νο	94.1%	
32.		

30.1)

^{32.1)} What is your mother's highest level of education?		
Less than high school	9.7%	n=31
Graduated high school	16.1%	
Some college	32.3%	
Earned a degree (Associate's, Bachelor's, or Graduate degree)	35.5%	
Not sure	6.5%	
^(2.2) What is your father's highest level of education?		
Less than high school	8.8%	n=34
Graduated high school	23.5%	
Some college	17.6%	
Earned a degree (Associate's, Bachelor's, or Graduate degree)	32.4%	
Not sure	17.6%	
^{32.3)} Do you have any of the following types of disabilities? (mark all that apply)		
Acquired/traumatic brain injury	2.9%	n=34
Attention deficit/hyperactivity disorder	23.5%	
Autism spectrum disorder	11.8%	
Blind/low vision	5.9%	
Deaf/hard of hearing ()	2.9%	
Cognitive or learning disability	8.8%	
Chronic illness	8.8%	
Intellectual disability ()	2.9%	
Mental health disability	29.4%	
Physical disability that affects walking	5.9%	
Physical disability that does not affect walking	5.9%	
Speech/communication condition	5.9%	
None	50%	
^{12.5)} Are you DACA?		
Yes	0%	n=33
No	100%	
^{12.6)} Are you current or former foster youth?		
Yes	0%	n=3
No	100%	
^{2.7)} Is English your primary language?		
Yes	90.6%	n=32

^{32.8)} In the last six months have you been homeless or houseless?			
Yes, I currently am.		6.1%	n=33
Yes, I was but no longer am.	0	3%	
No, I have not been.		90.9%	
^{32.9)} In the last six months were you ever hungry but didn't eat because th	nere wasn't enough money for food?		
Yes		25%	n=32
No		75%	
^{32.10)} Have you ever served in the U.S. Armed Forces, Military Reserves, o	or National Guard?		
Yes, I am currently serving.	0	3%	n=33
Yes, but I am no longer serving.		0%	
No, I have not served.		97%	
^{32.11)} Including this semester, how many semesters have you taken classe	s at ARC's main campus?		
One to two		39.4%	n=33
Three to four		21.2%	
Five or more		39.4%	
^{32.12)} What is your age (in years)?			
19 or younger		30.3%	n=33
20 to 24		33.3%	
25 to 34		15.2%	
35 to 54		15.2%	
55 or older		6.1%	
^{32.13)} During the past 12 months, how satisfied or dissatisfied are you with the overall campus climate/environment that you have experienced at ARC's main campus?	$\begin{array}{c ccccccccccccccccccccccccccccccccccc$	Very satisfied	n=33 av.=3.2 dev.=0.6

Comments Report



17. During the past 12 months, have you seen staff mistreat other students at ARC's main campus because of their:

^{17.15)}Please describe any other ways you've <u>seen students, instructors, or staff mistreat other students (for example, because of an accent, hairstyle, clothing, income, etc.)</u>

 $V/_{\mathcal{A}}$

N/A

nla


NONE NEVER

MA

NIA

N/A

Not I have not.



None

22. In campus spaces outside the classroom on ARC's main campus, I feel valued by:

^{22.4)} Other:



MA

nk

NIA

MA

104070020400101/0

11/09/2010 000 . 12/19

44/00/0040 0--- 40/40

11/08/2010 Dog. 12/18

11/00/2010 Daga 12/10

26. What is your sexual orientation? (mark all that apply) ^{26.2)} Other normal Straight NIA N/A 1 27. What is your gender identity (mark all that apply) ^{27.2)} Other: NA A/4

28.

1040700504901 0\/0

^{28.2)} Aside from how you responded above, please list in the text box below <u>all of the specific races, ethnicities, tribes and cultures with</u> <u>which you **strongly** identify</u> (for example, Jamaican, Columbian, Punjabi, Cherokee, Armenian).

Italian, Whity African American,

Chinese,

NATIVE Amred

Black white spanish French, German.

African, American, German, Black-foot Indian, Dutch

NA

Hispanic/Latine and filipines.

Wonting class, the poore, Christlenidy

29. With which religions, worldviews or spiritual backgrounds do you identify? (MARK ALL THAT APPLY)

^{29.2)} Other:

Some sort of christian

とる

NA

30. With which one religion, worldview or spiritual background do you most strongly identify? (MARK ONLY ONE)

^{30.2)} Other:

Christian

NA

NA

31.

^{31.2)} If you were not born in the United States, please list the country in which you were born:

NA Mextin

32.

^{32.4)} Other disabilities:

Body integrity disorder, but it doesn't affect me much

NA

414

Pleasz Research Psychotronic, Weaponts



.

1

.