Asexual subgroup from Compilation Main&Nato

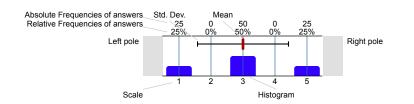
No. of responses = 55



Survey Results

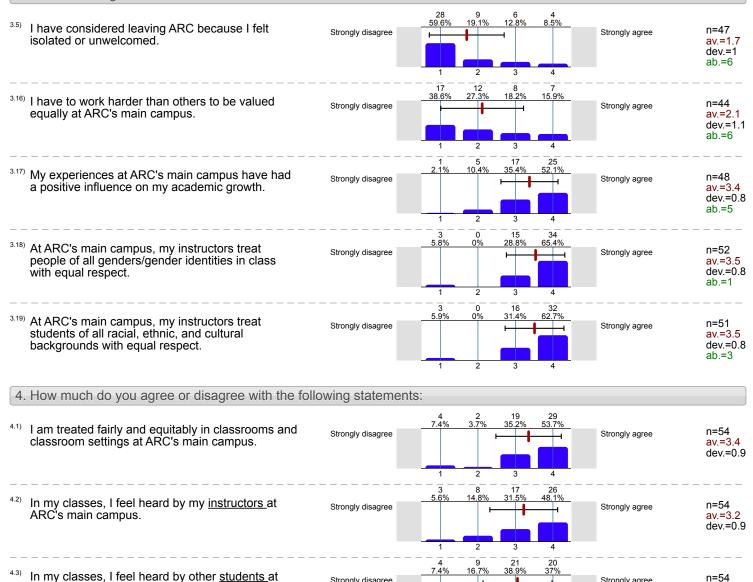
Legend

Question text



n=No. of responses av.=Mean dev.=Std. Dev. ab.=Abstention

3. Considering your experiences at ARC main campus over the past 12 months, please indicate your level of agreement with the following statements:

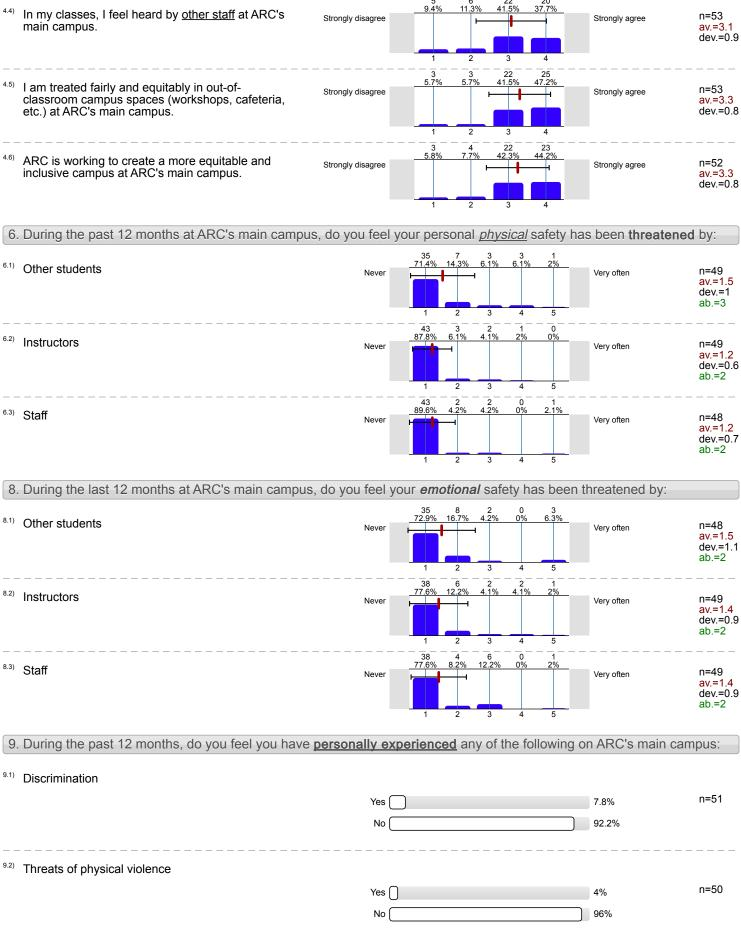


ARC's main campus.

Strongly disagree

av.=3.1 dev.=0.9

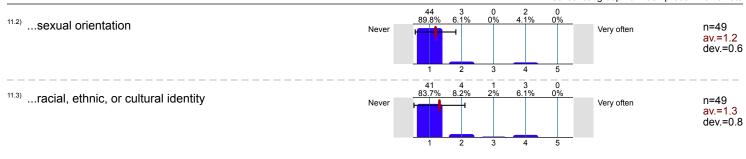
Strongly agree



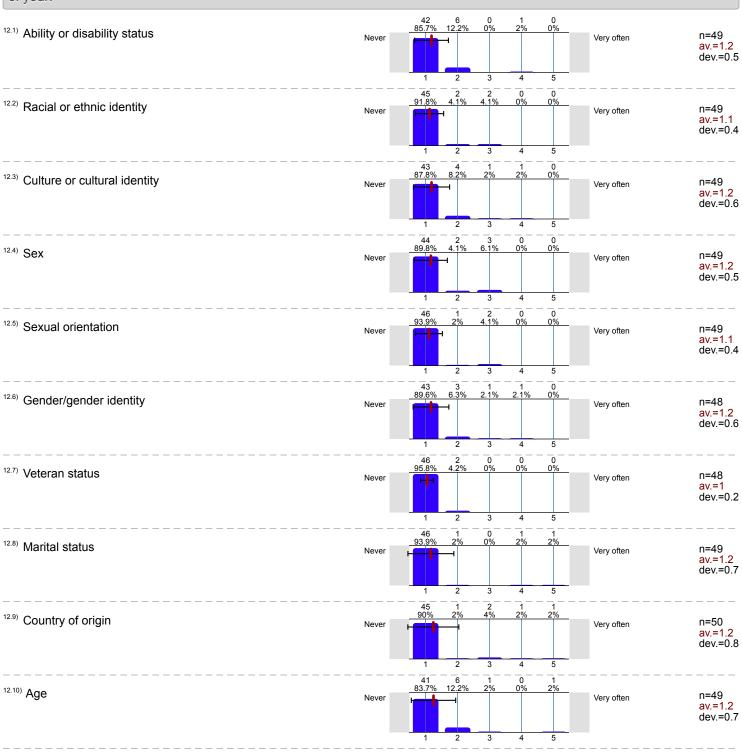
9.3)	Physical violence				
		Yes		0%	n=50
		No		100%	
9.4)	Threats of emotional violence				
		Yes		5.9%	n=51
		No		94.1%	
9.5)	Emotional violence				
		Yes		5.9%	n=51
		No		94.1%	
9.6)	Sexual harassment				
		Yes	0	4.1%	n=49
		No		95.9%	
9.7)	Other harassment				
		Yes	0	2%	n=49
		No		98%	
9.8)	Sexual assault				
		Yes		0%	n=49
		No		100%	
9.9)	Unwanted sexual advances		_		40
		Yes	_	4.2%	n=48
		No		95.8%	
9.10	Verbal threats				
,	verbai tilleats	V		6.4%	n=47
		Yes No		93.6%	
		INO		93.076	
10). During the past 12 months, do you feel you have person	ally	witnessed any of the following on	ARC's main camp	one.
10	During the past 12 months, do you leer you have person	iaiiy	withessed any of the following of	AITO 3 main camp	Jus.
10.1)	Discrimination				
		Yes		10.2%	n=49
		No		89.8%	


Asexual subgroup from Compilation Main&Nato

10.2)	Threats of physical violence				
		Yes	6	3.1%	n=49
		No	9	93.9%	
10.3)					
		Yes	2	2%	n=49
		No		98%	
10.4)	Threats of emotional violence				
		Yes	8	3.2%	n=49
		No		91.8%	
10.5)	Emotional violence				
		Yes	1	10.2%	n=49
		No	8	39.8%	
10.6)	Sexual harassment				
		Yes	4	1.1%	n=49
		No		95.9%	
10.7)	Other harassment				
		Yes	S C	0%	n=48
		No	1	100%	
10.8)	Sexual assault				
		Yes	S C	0%	n=49
		No	1	100%	
10.9)	Unwanted sexual advances				
		Yes	4	1.2%	n=48
		No		95.8%	
— — 10.10)	Verbal threats				
		Yes	8	3.2%	n=49
		No	9	91.8%	
11	During the past 12 months, have you experienced micro	paggre	ressions at ARC's main campus with	regard to your	
11.1)	gender/gender identity	Never	41 5 1 2 0 83.7% 10.2% 2% 4.1% 0%	/ery often	n=49 av =1 3
			1 2 3 4 5		av.=1.3 dev.=0.7



12. During the past 12 months, do you feel YOU have been mistreated <u>by other students</u> at ARC's main campus because of your:





13.8) Marital status

Never

Never

98%


av.=1 dev.=0.3

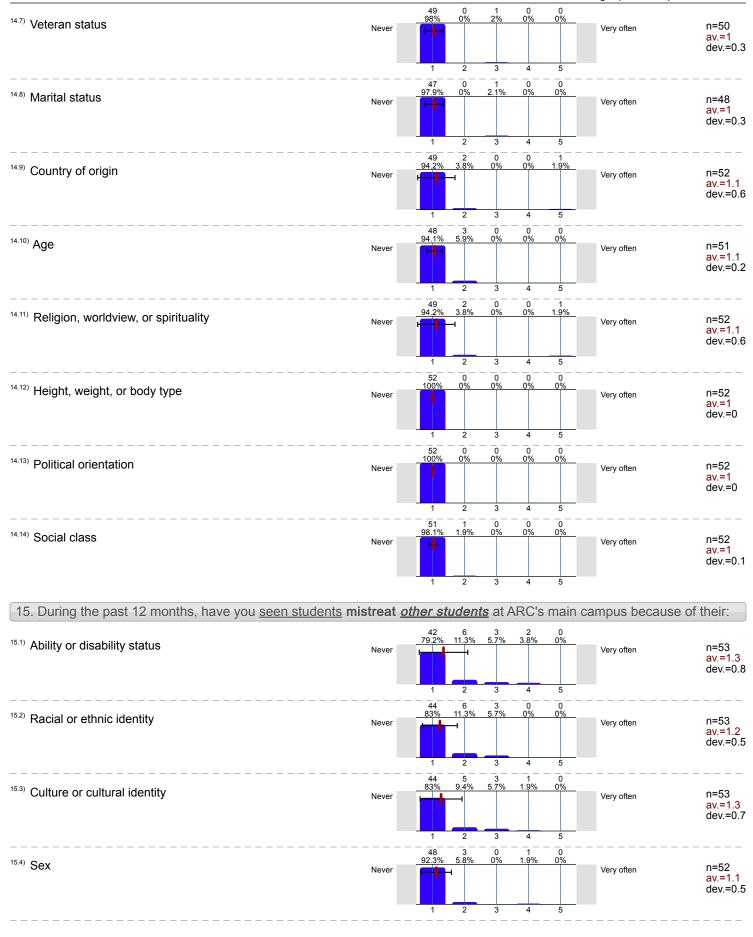
n=49

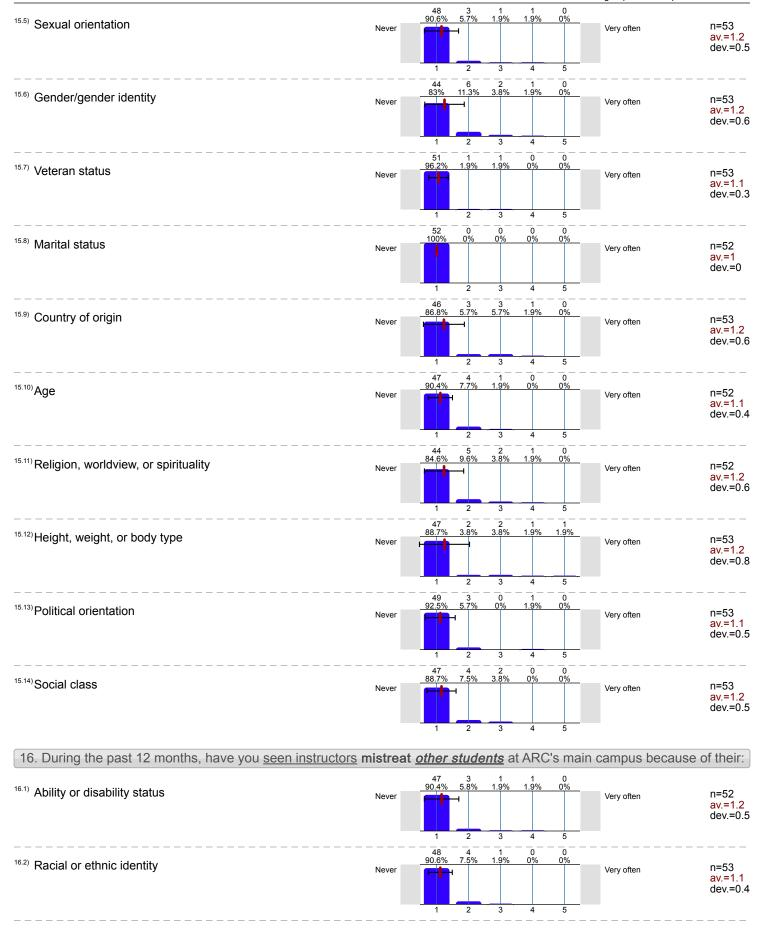
av.=1 dev.=0.3


Very often

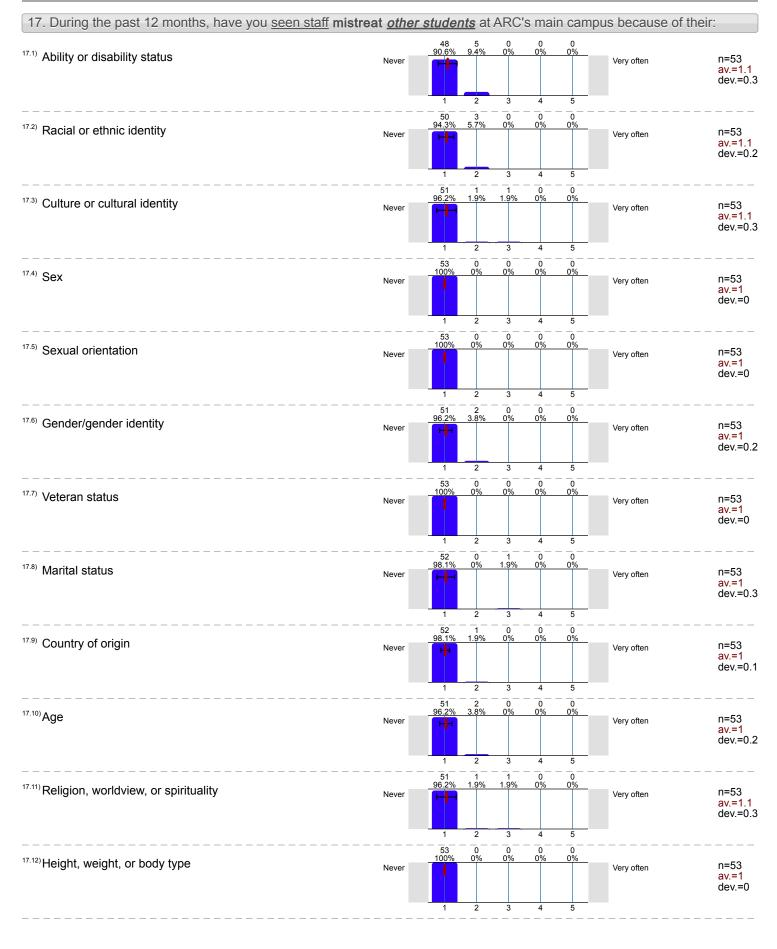
Very often

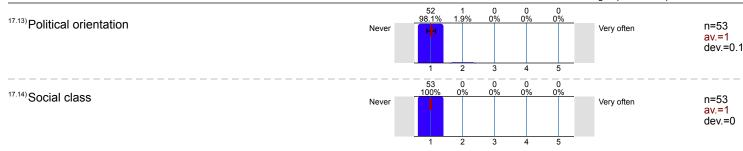






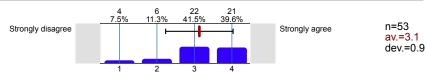




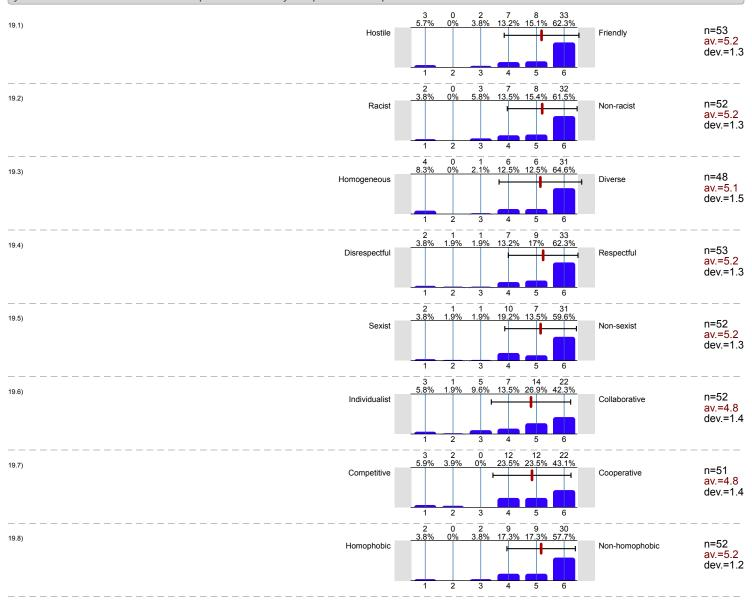


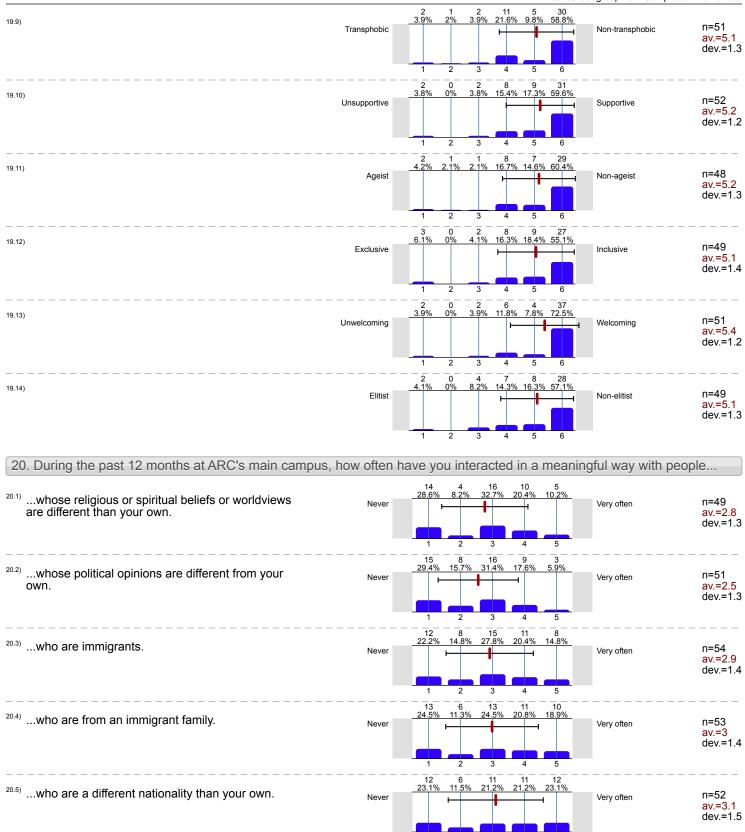
18. In general, how much do you agree with the following statements:

18.7) Classrooms and campus buildings are well maintained.



19. Each of the following questions shows a pair of adjectives that are opposite to one another. The six boxes between each pair reflect a range of responses (for example, from a 'Hostile' environment at one end of the range, to a 'Friendly' environment at the other). For each question, mark the one box between each pair of adjectives that best expresses how you feel about ARC's main campus based on your personal experiences:





own.

...who are of a different race or ethnicity than your

Never

n=53

av.=3.2 dev.=1.4

20.8%

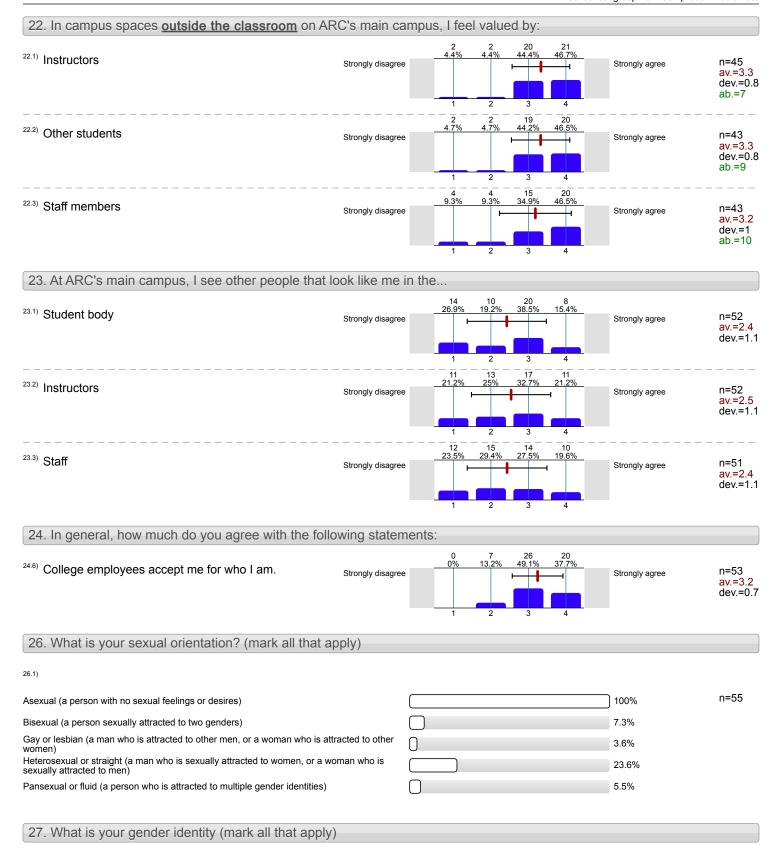
Very often

, ,		1 2 3 4 5	Toty one	av.=2.9 dev.=1.5
20.8)whose sexual orientation is different than your own.	Never	15 7 12 13 6 28.3% 13.2% 22.6% 24.5% 11.3%	Very often	n=53 av.=2.8 dev.=1.4
20.9)who are from a different social class.	Never	13 7 13 11 9 24.5% 13.2% 24.5% 20.8% 17%	Very often	n=53 av.=2.9 dev.=1.4
^{20.10)} who have physical or other observable disabilities.	Never	15 10 11 11 5 28.8% 19.2% 21.2% 21.2% 9.6%	Very often	n=52 av.=2.6 dev.=1.4
^{20.11)} who have learning, psychological, or other disabilities that are not readily apparent.	Never	177 8 14.8% 25.9% 22.2% 5.6%	Very often	n=54 av.=2.6 dev.=1.3

21. During the past 12 months at ARC's main campus, have you heard anyone... (mark all that apply)

21.1)call someone homophobic names.		
Yes, in a class setting ∫	1.8%	n=55
Yes, outside of class	14.5%	
No, not at ARC main	85.5%	
21.2)say sexual things to you or try to talk about sexual matters when you didn't want to.		
Yes, in a class setting	0%	n=55
Yes, outside of class	12.7%	
No, not at ARC main	87.3%	
21.3)make crude or offensive remarks or jokes about people who identify as LGBTQ+ (lesbian, gay, bisexual, Yes, in a class setting Yes, outside of class No, not at ARC main	trans, queer, +). 7.3% 12.7% 81.8%	n=55
^{21,4)} suggest or imply in your presence that women don't have the same intellectual abilities that men do.		
Yes, in a class setting	12.7%	n=55
Yes, outside of class	5.5%	
No, not at ARC main	81.8%	

^{21.5)} n	ake inappropriate comments about yo	our or someone else's body, appearance, or	looks.	
		Yes, in a class setting	3.6%	n=55
		Yes, outside of class	18.2%	
		No, not at ARC main	78.2%	
n	nake sexist remarks or jokes about wo			
		Yes, in a class setting	3.6%	n=55
		Yes, outside of class	18.2%	
		No, not at ARC main	78.2%	
n	nake sexist remarks or jokes about me	n.		
		Yes, in a class setting	5.5%	n=55
		Yes, outside of class	12.7%	
		No, not at ARC main	81.8%	
n	nake negative remarks or jokes about	trans women.		
		Yes, in a class setting	5.5%	n=55
		Yes, outside of class	12.7%	
		No, not at ARC main	83.6%	
n	nake negative remarks or jokes about	trans men.		
		Yes, in a class setting	7.3%	n=55
		Yes, outside of class	10.9%	
		No, not at ARC main	83.6%	
21.10)te	ell you about their sexual experiences	when you did not want to hear them.		
		Yes, in a class setting ∫	1.8%	n=55
		Yes, outside of class	7.3%	
		No, not at ARC main	90.9%	
	epeatedly ask you on dates, to go out,	or to hook up, even after you've said no.		
		Yes, in a class setting	0%	n=55
		Yes, outside of class	9.1%	
		No, not at ARC main	92.7%	
Ha	/e you had any ARC student(s) repeat	edly ask you on a date, to go out, or to hook	c up, even after you said no, either the	hrough email
tex	message, social media, or some other	or orining communications.		
tex	message, social media, or some othe	Yes, in a class setting ∫	1.8%	n=55
tex	: message, social media, or some othe	_	1.8% 5.5%	n=55



Nation American	27.1)			
Trans woman (a person whose gender identity is female but whose sex assigned at birth is			54.5% n=	=55
	Man (cisgender mana person whose gender identity matches their sex assigned at birth)		34.5%	
Trans man (a person whose gender identity is male but whose sex assigned at birth is		0	1.8%	
28. 28. 28. 28. 28. 28. 28. 28. 29.	•	0	3.6%	
28. 28. 28. African American	Gender queer/non-binary (someone whose gender identity isn't exclusively female or male)		7.3%	
28. African American			7.3%	
### Asian	5.postato.ts/			
### Asian				
African American	28.			
Asian 38.4% Filiprino 5.5% HispanicLatino 12.7% Native American 5.5% Other Non-White 10.9% Pacific Islander 5.5% White 45.5% 29. With which religions, worldviews or spiritual backgrounds do you identify? (MARK ALL THAT APPLY) 29.1) Agnostic 12.7% Anglican 1.8% Assemblies of God 1.8% Assemblies of God 1.8% Bahai 1.8% Bahai 1.8% Bahai 1.8% Bahai 1.8% Bahai 1.8% Christian Non-denominational 12.7% Catholic 14.5% Christian Non-denominational 14.5% Christian Non-denominational 15.5% Christian Non-denominational 15.5% Christian Non-denominational 15.5% Christian Non-denominational 16.5% Christian Non-denominational 18.5% Christian Non-de	^{28.1)} What is your race/ethnicity? (mark all that apply)			
Filipino	African American		9.1% n=	=55
Hispanic/Latino	Asian		36.4%	
Native American	Filipino		5.5%	
Other Non-White 10.9% Pacific Islander 5.5% White 45.5% 29. With which religions, worldviews or spiritual backgrounds do you identify? (MARK ALL THAT APPLY) 29.1) Agnostic 12.7% n=55 Anglican 1.8% 1.8% Assemblies of God 1.8% 1.8% Baha' 1.8% 1.82% Baha' 1.8% 1.8% Baptist 3.6% 1.2.7% Catholic 14.5% 14.5% Christian Non-denominational 14.5% Christian Orthodox 5.5% Christian Science 3.6% Church of Christ 3.6% Confucian 1.8% Episcopalian 1.8% Evangelical 1.8% Evangelical 1.8% Hindu 3.6%	Hispanic/Latino		12.7%	
Pacific Islander 5.5% White 45.5% 29. With which religions, worldviews or spiritual backgrounds do you identify? (MARK ALL THAT APPLY) 29.1) Agnostic 12.7% n=55 Anglican 1.8% Assemblies of God 1.8% Atheist 18.2% Baha'i 1.8% Baptist 1.8% Buddhist 12.7% Catholic 14.5% Christian Non-denominational 14.5% Christian Orthodox 5.5% Christian Orthodox 5.5% Christian Science 3.6% Church of Christ 1.8% Episcopalian 1.8% Evangelical 1.8% Evangelical 1.8% Hindu 3.6%	Native American		5.5%	
White	Other Non-White		10.9%	
29. With which religions, worldviews or spiritual backgrounds do you identify? (MARK ALL THAT APPLY) Agnostic	Pacific Islander		5.5%	
Agnostic	White		45.5%	
Agnostic				
Agnostic	29. With which religions, worldviews or spiritual backgrounds do	you identify? (MARK ALL THAT A	PPLY)	
Agnostic			,	
Anglican () 1.8% Assemblies of God () 1.8% Atheist 18.2% Baha'i () 1.8% Baptist () 3.6% Buddhist 12.7% Catholic 14.5% Christian Non-denominational 14.5% Christian Orthodox () 5.5% Christian Science () 3.6% Church of Christ () 3.6% Confucian () 1.8% Episcopalian () 1.8% Evangelical () 1.8% Hindu () 3.6%	29.1)			
Assemblies of God	Agnostic		12.7% n=	=55
Atheist	Anglican	0	1.8%	
Baha'i	Assemblies of God	0	1.8%	
Baptist ☐ 3.6% Buddhist ☐ 12.7% Catholic ☐ 14.5% Christian Non-denominational ☐ 14.5% Christian Orthodox ☐ 5.5% Christian Science ☐ 3.6% Church of Christ ☐ 3.6% Confucian ☐ 1.8% Episcopalian ☐ 1.8% Evangelical ☐ 1.8% Hindu ☐ 3.6%	Atheist		18.2%	
Buddhist 12.7% Catholic 14.5% Christian Non-denominational 14.5% Christian Orthodox 5.5% Christian Science 3.6% Church of Christ 3.6% Confucian 1.8% Episcopalian 1.8% Evangelical 1.8% Hindu 3.6%	Baha'i	0	1.8%	
Catholic 14.5% Christian Non-denominational 14.5% Christian Orthodox 5.5% Christian Science 3.6% Church of Christ 3.6% Confucian 1.8% Episcopalian 1.8% Evangelical 1.8% Hindu 3.6%	Baptist	0	3.6%	
Christian Non-denominational 14.5% Christian Orthodox 5.5% Christian Science 3.6% Church of Christ 3.6% Confucian 1.8% Episcopalian 1.8% Evangelical 1.8% Hindu 3.6%	Buddhist		12.7%	
Christian Orthodox 5.5% Christian Science 3.6% Church of Christ 3.6% Confucian 1.8% Episcopalian 1.8% Evangelical 1.8% Hindu 3.6%	Catholic		14.5%	
Christian Science ☐ 3.6% Church of Christ ☐ 3.6% Confucian ☐ 1.8% Episcopalian ☐ 1.8% Evangelical ☐ 1.8% Hindu ☐ 3.6%	Christian Non-denominational		14.5%	
Church of Christ	Christian Orthodox		5.5%	
Confucian	Christian Science	0	3.6%	
Episcopalian () 1.8% Evangelical () 1.8% Hindu () 3.6%	Church of Christ	0	3.6%	
Evangelical 0 1.8% Hindu 0 3.6%	Confucian	0	1.8%	
Hindu () 3.6%	Episcopalian	0	1.8%	
Hindu () 3.6%	Evangelical	0	1.8%	
		*	3.6%	
Jehovah's Witness () 1.8%		<u> </u>		
Jewish () 3.6%		*		
			1.8%	
	Latter-day Saints	0	1.8%	

Lutheran ()	1.8%
Methodist ()	1.8%
Muslim	16.4%
Native/Tribal ()	1.8%
Pentecostal	3.6%
Presbyterian 🗍	3.6%
Quaker ()	1.8%
Seventh Day Adventist ()	1.8%
Shamanism ()	3.6%
Shinto ()	1.8%
Sikh	7.3%
Spiritual but not religious	3.6%
Taoist ()	1.8%
UCC/Congregational ()	1.8%
Unitarian Universalist	5.5%
Wicca/Pagan 🗍	3.6%
None	18.2%

30. With which one religion, worldview or spiritual background do you most strongly identify? (MARK ONLY ONE)

30.1)

Agnostic	8.9% n=45
Atheist	13.3%
Baptist ()	2.2%
Buddhist	6.7%
Catholic	11.1%
Christian Non-denominational	6.7%
Christian Orthodox ()	2.2%
Hindu ()	2.2%
Muslim	11.1%
Pentecostal ①	2.2%
Presbyterian ()	2.2%
Shamanism ()	2.2%
Sikh	4.4%
Wicca/Pagan ()	2.2%
None	22.2%

31.

31.1) Were you born in a country other than the United States?

′es		30.8%
No C		69.2%

n=52

32.			
32.1) What is your mother's highest level of education?			
Less than high school		14%	n=50
Graduated high school		24%	
Some college		26%	
Earned a degree (Associate's, Bachelor's, or Graduate degree)		24%	
Not sure		12%	
32.2) What is your father's highest level of education?			
Less than high school		20.8%	n=53
Graduated high school		26.4%	
Some college		9.4%	
Earned a degree (Associate's, Bachelor's, or Graduate degree)		28.3%	
Not sure		15.1%	
^{32.3)} Do you have any of the following types of disabilities? (mark all that a	apply)		
Acquired/traumatic brain injury	0	1.8%	n=55
Attention deficit/hyperactivity disorder		14.5%	
Autism spectrum disorder	0	3.6%	
Blind/low vision	0	3.6%	
Deaf/hard of hearing	0	3.6%	
Cognitive or learning disability		10.9%	
Chronic illness		5.5%	
Intellectual disability	0	3.6%	
Mental health disability		16.4%	
Physical disability that affects walking	0	3.6%	
Physical disability that does not affect walking		5.5%	
Speech/communication condition		7.3%	
None		52.7%	
32.5) Are you DACA?			
Yes	N	1.9%	n=52
No	•	98.1%	
32.6) Are you current or former foster youth?			
Yes	0	3.8%	n=53
No		96.2%	
Yes		64.7%	n=51
No		35.3%	
140		,	

Comments Report

6. During the past 12 months at ARC's main campus, do you feel your personal physical safety has been threatened by: Other: Vrues N/A 8. During the last 12 months at ARC's main campus, do you feel your emotional safety has been threatened by: Other: MA WORE
N/A WORE WH 8. During the last 12 months at ARC's main campus, do you feel your <i>emotional</i> safety has been threatened by: 14) Other: MA
N/A WORE WHA 8. During the last 12 months at ARC's main campus, do you feel your <i>emotional</i> safety has been threatened by: 14) Other: MA
8. During the last 12 months at ARC's main campus, do you feel your <i>emotional</i> safety has been threatened by: 34) Other: WA
8. During the last 12 months at ARC's main campus, do you feel your <i>emotional</i> safety has been threatened by: Other:
8. During the last 12 months at ARC's main campus, do you feel your <i>emotional</i> safety has been threatened by: Other:
8. During the last 12 months at ARC's main campus, do you feel your <i>emotional</i> safety has been threatened by: Other:
8. During the last 12 months at ARC's main campus, do you feel your <i>emotional</i> safety has been threatened by: Other:
Other:
NA
None
!
17. During the past 12 months, have you seen staff mistreat other students at ARC's main campus because of their:
^{17.15)} Please describe any other ways you've <u>seen</u> students, instructors, or staff mistreat other students (for example, because of an accen hairstyle, clothing, income, etc.)
No, I don't have any
en e
N/A
•
NIA:
· • • • • • • • • • • • • • • • • • • •

nla

its all good!!

Wohen

During the past 12 months, I am not at ARC.

mone!

NO 1

NIA

NA



No, 9 never seen

22. In campus spaces outside the classroom on ARC's main campus, I feel valued by:

^{22.4)} Other:

IN/A

nts all good!!

2040200604201.000

11/08/2010 Dana 12/18

	•	
3040300504301 01/0		11/09/2010 Dogo 12/19
	·	=
204.0700ED4 -DLOVO		11/00/2010 Dags 12/10
		-
2010/2005/04/201 (VIV)		11/09/2010 Page 12/19
3040700004001.01/0		11/09/2010 Dago 12/19
621-700 Marii 100		This strict Bank Tarix
		-
		·
20407-0000-000-000		44/00/0040 Daga 40/40
		_
		-
A - 4 C - 4 - D 0 0		4410010040 5
304B7006B43BI 0\/0		44/09/2010 Dags 12/19
2042700504301 (370		14/09/2010 Day : 12/19
		-
1		
		•
		•
3046700¢D40DL0\/0		11/09/2010 Page 12/19

2040700504201.00/0

11/09/2010 Dana 12/19

26. What is your sexual orientation? (mark all that apply)

^{26.2)} Other

Deni Sexual

NIA

NIA

normal

N9:1

Queer

NIP

NA

27. What is your gender identity (mark all that apply)

^{27.2)} Other:

NIA

bender half conforming AC-130 Reinhardt main

O'(C)

1. 1



Unsure

NIK

NA

28.

Aside from how you responded above, please list in the text box below <u>all of the specific races, ethnicities, tribes and cultures with which you **strongly** identify (for example, Jamaican, Columbian, Punjabi, Cherokee, Armenian).</u>

Normegian, Russian

GUZGRATI

English Norwegian

Aurijabi, India.

Afghanistan

middleast

Kurean Italian

Chikasaw, Italian

How aurism

Irish Swedish

NIA

MA

PUNJABI

American

Don't Know

29. With which religions, worldviews or spiritual backgrounds do you identify? (MARK ALL THAT APPLY)

^{29.2)} Other:

70

NA

Satinfsm

Ji Ca

NA

Christian (Apo Folic.)

30. With which one religion, worldview or spiritual background do you most strongly identify? (MARK ONLY ONE)

30.2) Other:

NA

NA

Satinism, four chanian

PHSTOK + , aly

-NK

CHristian (Aposto Lic)

31.

^{31.2)} If you were not born in the United States, please list the country in which you were born:

Ima

INDIA.

AF abonistan

ragi

Iraq.

Thailand

Trag

MIK

West Histor Sierra Leone

Palustan

C.HZNA

4

32.

32.4) Other disabilities:

ADD

NA

NA